

RESOURCE AND PATIENT MANAGEMENT SYSTEM

Uniform Data System

(BUD)

User Manual

Version 19.0 January 2025

Office of Information Technology Division of Information Technology

Table of Contents

1.0 About This Manual			1
	1.1 1.1.1 1.1.2 1.1.3 1.1.4 1.1.5 1.1.6	Key Changes for Version 19.0 Menu Changes Table 4–Selected Patient Characteristics Table 6A–Selected Diagnosis and Services Rendered Table 6B–Quality of Care Measures Table 7–Quality of Care Indicators Taxonomy Changes	1 1 1 2
2.0	Introdu	ıction	3
	2.1	About the BPHC UDS	3
	2.2	RPMS UDS Reporting System Overview	4
3.0	Manag	er Utilities for System Setup	5
	3.1	Site Parameters Setup (SET)	
	3.1.1	Locations	8
	3.1.2	Adding New Parameters	
	3.1.3	Updating Locations or Other Site-Related Data	
	3.2 3.2.1	Taxonomies Taxonomy Setup (TAX)	
	_		
4.0		Definitions and Logic Example	
	4.1	BPHC UDS Manual Definitions	
	4.1.1 4.1.2	Definition of Patients	
	4.1.3	Definition of Providers	
	4.2	RPMS General Definitions and Logic for All UDS Reports	
	4.2.1	Definition of Patients	
	4.2.2	Definition of Visits	
	4.2.3	Definition of Providers	
	4.3	RPMS UDS Logic Example	
	4.3.1 4.3.2	Determine if Patient Meets RPMS Definition of a Patient	_
	_		
5.0		eports for Zip Code, 3A, 3B, 4, 5, 6A, 6B, 7, and 9D	
	5.1	Overview	
	5.2 5.2.1	Report Descriptions Patients by Zip Code	
	5.2.1	Table 3A Patients by Age and by Sex Assigned at Birth and 3B	31
	0.2.2	Demographic Characteristics	39
	5.2.3	Table 4 Selected Patient Characteristics	
	5.2.4	Table 5 Staffing and Utilization	66
	5.2.5	Table 6A Selected Diagnoses and Services Rendered	77

	5.2.6	Table 6B Quality of Care Measures10	
	5.2.7	Table 7 Health Outcomes and Disparities	58
	5.2.8	Table 9D, Patient-Related Revenue19	
		ES–All Electronic Submission Templates20	
	5.4	How to Run Reports20)3
6.0	Patient	Lists20	09
	6.1	Patient List Definitions2	15
	6.1.1	ZIP–All Patients w/Visits by Zip and Ins Source	15
	6.1.2		
		3A)2 ²	15
	6.1.3	USVR–All Pts w/Visits, by Hispanic or Latino Identity & Race (Table 3I	1Ś
	6.1.4	USSO-All Pts w/Visits, by Sexual Orientation (Table 3B)	15
	6.1.5	USGI–All Pts w/Visits, by Gender Identity (Table 3B)2	
	6.1.6	IPPL–Income Percent of Poverty Level (Table 4)2	
	6.1.7	PMIS-Principle Third Party Medical Insurance (Table 4)	
	6.1.8	CHAR–Characteristics of Special Populations (Table 4)	
	6.1.9	PROV-Provider/Staff List (Table 5, Column A)	
	6.1.10		
	6.1.11	~ <i>/</i> ·······	17
	6.1.12	Detail)	17
	6.1.13	DIAG-All Patients by Selected Diagnosis (Table 6A)2	17
	6.1.14	M–Multiple/ALL Lists Zip through 6A2	17
	6.1.15	PRGA-All Pregnant Patients by Age (Table 6B, Sections A & B) 2	17
	6.1.16	CIM1–All Patients Age 2 w/All Child Immunizations (Table 6B, Section C)	
	6.1.17	,	
			18
	6.1.18	PAP1-All Female Patients 24-64 w/Pap Test (Table 6B, Section D) 2	18
	6.1.19	PAP2–All Female Patients 24-64 w/o Pap Test (Table 6B, Section D) 218	
	6.1.20	MAM1–All Female Patients 52-74 w/Mammogram (Table 6B, Section D)	
	6.1.21	MAM2-All Female Patients 52-74 w/o Mammogram (Table 6B, Section	n
	6.1.22	D)	
	6.1.23	,	3,
	6.1.24	AWS1–All Patients 18+ w/BMI & Over/Underweight w/Plan (Table 6B, Section F)	
	6.1.25	AWS2–All Patients 18+ w/o BMI or w/o Follow-up Plan (Table 6B, Section F)	
		OCONOTT	ıJ

6.1.26	,	
	Section G)	_
6.1.27	TUA2–All Patients 18+ w/o Tobacco Use Scrn or Cessation (Table 6) Section G)	
6.1.28	STN1–All ASCVD High-Risk Patients w/Statin Therapy (Table 6B,	
0.1.20	Section H)	220
6.1.29	STN2–All ASCVD High-Risk Patients w/o Statin Therapy (Table 6B,	
0.1.20	Section H)	220
6.1.30	IVD1-All IVD Pts 18+ w/ASA or Antiplatelet (Table 6B, Section I) 2	
6.1.31	IVD2-All IVD Pts 18+ w/o ASA or Antiplatelet (Table 6B, Section I) . 2	
6.1.32	,	
	J)	
6.1.33	CRC2–All Patients 46–75 Years of Age w/o CRC Scrn (Table 6B,	
	Section J)	221
6.1.34		
00.	K)	
6.1.35	HIV2–All Patients w/First HIV Dx w/o Timely Follow-up (Table 6B,	
		222
6.1.36	Section K)	222
6.1.37	HVS2-All Patients 15-65 w/o HIV Test (Table 6B, Section K)	
6.1.38	DEP1-All Patients 12+ w/DEP and Follow-up (Table 6B, Section L) 2	
6.1.39	DEP2-All Pts 12+ w/o Dep Scrn or w/o Follow-up (Table 6B, Section	
	223	-,
6.1.40	DPR1–All Patients 12+ w/Depression Remission (Table 6B, Section I	L)
	223	,
6.1.41	DPR2-All Pts 12+ w/o Depression Remission (Table 6B, Section L) 2	223
6.1.42	DEN1-All Patients 6-9 at Risk with First Molar Sealant (Table 6B,	
		223
6.1.43	,	
	Section M)	223
6.1.44	M6B-Multiple/ALL Lists for Table 6B2	223
6.1.45	PRGH-All Pregnant Patients w/HIV (Table 7 HIV Positive Pregnant	
	·	224
6.1.46	PRGR-All Pregnant Patients by Race & Hisp Identity (Table 7, Section	
	A)	224
6.1.47	A)	e
	Pregnant Women & Section A)	
6.1.48	,	224
	HTCR-All HTN Pts w/Contr BP by Race & Hisp Identity (Table 7,	
	Section B)	225
6.1.50	HTUR-All HTN Pts w/Uncont BP by Race & Hisp Identity (Table 7,	
		225
6.1.51	Section B)	225
	DMR–All DM Patients by Race & Hisp Identity (Table 7, Section C). 2	

6.1.53	DMR1–All DM Patients w/o A1c or >9 by Race & Hisp Identity (Table Section C)	
6.1.54 6.2	,	226
6.3	Create Search Template of Patients on Table 3A	231
Appendix A	Quick Reference Guide	235
Appendix B	BPHC Service Category Definitions for Table 5	237
B.1	Personnel by Major Service Category	237
Appendix C	RPMS Provider Codes Mapping to UDS Service Category for 1 242	「able 5
Appendix D	RPMS Rules of Behavior	250
D.1	All RPMS Users	250
D.1.1	Access	250
D.1.2	Information Accessibility	
D.1.3	Accountability	
D.1.4	Confidentiality	
D.1.5	Integrity	
D.1.6	System Logon	
D.1.7	Passwords	
D.1.8	Backups	
D.1.9 D.1.10	Reporting	
D.1.10 D.1.11		
	2 Awareness	
	Remote Access	
D.1.10	RPMS Developers	
D.3	Privileged Users	
Glossary		
_		
Contact Infor	mation	264

Preface

This manual contains the user information for the Resource and Patient Management System (RPMS) Uniform Data System (UDS) Reporting System for calendar year (CY) 2024.

RPMS UDS Reporting is intended for use by Tribal or Urban health facilities receiving grant funds for primary care system development programs administered by the Bureau of Primary Health Care (BPHC), Health Resources and Services Administration (HRSA). The RPMS UDS Reporting System provides passive extraction of patient and visit data from the Indian Health Service (IHS) RPMS to produce 9 of the 11 UDS report tables required annually by BPHC Health Center Program grantees.

Note: Submit 2024 UDS data by February 15, 2025 to assure adequate time for review and correction of data errors prior to final submission. Changes to this data are permitted until March 31, 2025.

The **RPMS UDS Reporting System** software will be reviewed annually and updated as needed as BPHC reporting requirements change.

Additional information about BPHC grants and BPHC UDS reporting can be found at the following website: https://bphc.hrsa.gov/datareporting/reporting/index.html.

Rules of Behavior

All RPMS users are required to observe **Department of Health and Human Services (HHS)** and **IHS Rules of Behavior (ROB)** (Appendix D) regarding patient privacy and the security of both patient information and IHS computers and networks. This document provides both **RPMS** and **UDS Rules of Behavior**.

1.0 About This Manual

This manual provides user instructions for the **RPMS UDS Reporting System** for calendar year 2024. The chapters included in the manual cover these main system components:

- System set-up, including taxonomies and site parameters
- Reports and patient lists, including descriptions of report logic used and sample output
- Relevant excerpts from the BPHC UDS Instruction Manual

1.1 Key Changes for Version 19.0

1.1.1 Menu Changes

Menu Changes:

- Added UD24 UDS 2024 ... menu option
- Removed UD22 UDS 2022 ... menu option

1.1.2 Table 4–Selected Patient Characteristics

• Updated Income as Percentage of Poverty Guidelines

1.1.3 Table 6A–Selected Diagnosis and Services Rendered

Code updates

1.1.4 Table 6B–Quality of Care Measures

Aligned many measures with 2024 version of the Centers for Medicare and Medicaid Services (CMS) electronic Clinical Quality Measures (eCQM):

- Section C–Childhood Immunizations: updated to CMSv117v12
- Section D–Cervical Cancer Screening: updated to CMS 124v12
- Section D-Breast Cancer Screening: updated to CMS125v12
- Section E—Weight Assessment and Counseling for Nutrition and Physical Activity of Children and Adolescents: updated to CMS 155v12
- **Section F**–Preventive Care and Screening: BMI Screening and Follow-Up: updated to **CMS 69v12**

- **Section G**—Preventative Care and Screening: Tobacco Use: Screening and Cessation Intervention: updated to **CMS 138v12**
- **Section H**—Statin Therapy for the Prevention and Treatment of Cardiovascular Disease: Lipid Therapy updated to **CMS 347v7**
- Section J-Colorectal Cancer Screening: updated to CMS 130v12
- Section K–HIV Screening: updated to CMS 349v6
- **Section L**—Preventative Care and Screening: Screening for Depression and Follow-Up Plan: updated to **CMS 2v13**
- Section L—Depression Remission at Twelve Months: updated to CMS159v12

1.1.5 Table 7–Quality of Care Indicators

- Aligned measures with 2024 version of the CMS eCQM measures:
 - Section B—Controlling High Blood Pressure: updated to CMS 165v12
 - Section C-Diabetes: Hemoglobin A1c (HbA1c) Poor Control (greater than
 [>] 9%): updated to CMS 122v12

1.1.6 Taxonomy Changes

• None

2.0 Introduction

The **IHS RPMS UDS Reporting** is intended for use by Tribal or urban health facilities receiving grant funds for primary care system development programs administered by the **BPHC**, **HRSA**. The **UDS Reporting System** provides passive extraction of patient and visit data from the RPMS to produce 9 of the 11 UDS reports. For each of these reports (except Table 9D), RPMS UDS also produces lists of all patients and related visits that are counted in the reports.

Notes: The UDS 2024 reports are due to BPHC on or before February 15, 2025 in order to assure adequate time for review and correction of data errors prior to final submission. Changes to these data will be permitted until March 31, 2025.

RPMS UDS Reporting System software will be reviewed annually and updated as needed as BPHC reporting requirements change.

2.1 About the BPHC UDS

The **BPHC UDS** is an integrated reporting system used by all **Health Center Program** grantees of the following primary care programs administered by the **BPHC, HRSA**:

- Community Health Center, as defined in Section 330(e) of the Health Centers Consolidation Act as amended
- Migrant Health Center, as defined in Section 330(g) of the Act
- Health Care for the Homeless, as defined in Section 330(h) of the Act
- Public Housing Primary Care, as defined in Section 330(i) of the Act

BPHC collects data on its programs to ensure compliance with legislative mandates and to report to Congress, the **Office of Management and Budget (OMB)**, and other policy makers on program accomplishments. To meet these objectives, BPHC requires **Health Center Program** that grantees annually submit a core set of information that is appropriate for monitoring and evaluating performance and for reporting on annual trends. The UDS is the vehicle used by BPHC to obtain this information.

UDS reports provide a comprehensive picture of all activities within the scope of BPHC-supported projects. **Health Center Program** grantees should report on the total unduplicated number of patients and activities within the scope of projects supported by any and all BPHC primary care programs covered by the UDS.

See Appendix A for relevant excerpts from the *BPHC UDS Manual*. Additional information can be obtained from the following website: https://bphc.hrsa.gov/datareporting/reporting/index.html.

2.2 RPMS UDS Reporting System Overview

The RPMS UDS Reporting System is a software tool that produces 9 of the 11 reports required annually by BPHC Health Center Program grantees. These reports provide an overview of patients and visits at a grantee health center, including number, age, gender, zip code of residence, insurance sources, race/ethnicity of patients, number of visits by provider type, by key diagnoses and services, characteristics of special populations, quality of care indicators, health outcome, and disparities. The system produces the following reports:

- Patients by Zip Code
- Table 3A Patients by Age and by Sex Assigned at Birth
- Table 3B Demographic Characteristics
- Table 4 Selected Patient Characteristics
- Table 5 Staffing and Utilization (Column A)
- Table 5 Staffing and Utilization (Columns B and C)
- Table 6A Selected Diagnoses and Services Rendered
- Table 6B Quality of Care Measures
- Table 7 Health Outcome and Disparities
- Table 9D Patient-Related Revenue

Additionally, RPMS UDS will provide lists to assist in verifying data (Section 6.0).

You can run reports for individual quarters as well as for the entire calendar year.

Note: Tables 6B and 7 must be run using the Full Calendar Year option. If these reports are run using the Quarterly options, the totals combined will not match the calendar year totals.

The RPMS UDS also includes an option to save all patients that meet the BPHC definition of a patient to an RPMS search template, where it can be used to assist the user with preparing the other needed reports that are submitted to BPHC.

Note: BPHC reporting is based on calendar year (January through December) rather than fiscal year (October through September).

See Section 5.2 for a description of the detailed logic for each report.

3.0 Manager Utilities for System Setup

This section describes the steps that will need to be followed for setup functions and to run patient list reports.

The following two functions must be performed before the software is used:

- **SET Site Parameters Setup**, which includes defining one or more sites with associated BPHC UDS identification number and locations (see Section 3.1.1 to identify all visit locations that are eligible).
- TAX Taxonomy Setup, to add the site-specific terminology for nine laboratory tests that are used by Table 6A Selected Diagnoses and Services Rendered and Table 6B Quality of Care Indicators (see Section 3.2.1) for detailed instructions on adding entries to a taxonomy.

Note: System Managers must work with laboratory staff to identify all of the different terms in the lab file that describes the laboratory test.

Also included are twelve additional medication taxonomies:

- BGP PQA NON-WARFARIN ANTICOAG
- BGP PQA WARFARIN
- BGP PQA STATIN MEDS
- BGP CMS SMOKING CESSATION MEDS
- BUD DIABETES MEDS TAX
- BUD ANTIPLATELET MEDS
- DM AUDIT ASPIRIN DRUGS
- DM AUDIT LDL CHOLESTEROL TAX
- BGP HEDIS ANTIDEPRESSANT MEDS
- BGP IPC ABOVE NORMAL MEDS
- BGP IPC BELOW NORMAL MEDS
- BGP IPC DEPRESSION MEDS

These taxonomies are used as one of two methods to identify patients with prescribed anticoagulant, smoking cessation, lipid lowering, aspirin, depression, and overweight/underweight medications in Table 6B and diabetes in Table 7. These are prepopulated by **National Drug Code**, as indicated in Excel spreadsheet *UDS 2024 Medication Taxonomies* and users are able to add and/or remove drugs as necessary. The diagnosis and intervention taxonomies are used to identify patients with a depression follow-up in Table 6B and are pre-populated.

To view a list of all predefined taxonomies, type VTX (View Taxonomy) at the Manager Utilities menu.

The **Manager Utilities** menu includes the option to run patient lists that are associated with the summary **Table Reports**. This option is included here to discourage casual users from accidentally running patient lists that may be hundreds of pages long. Patient lists are intended to be used for detailed data quality checks on the RPMS database and are not a part of normal UDS reporting.

The **Manager Utilities** menu also includes the option to create a search template of patients that the RPMS UDS has identified as meeting the BPHC definition of a patient and who are included in Table 3A. This search template may be used in other RPMS applications such as **QMan** and **PGen** in order to assist the user with completing other tables required by BPHC for annual reporting and which are not currently included in the RPMS UDS application.

Menu options to perform these activities are located under the **Manager Utilities** (MU) option (Figure 3-1) on the main RPMS UDS menu.

```
Note: After typing each command, press Enter.
```

1. From the main **RPMS** menu, type **UDS** at the **IHS** Core Option prompt.

Note: Each user will have a different list of RPMS application options to choose from on the RPMS main menu.

If UDS RPMS Uniform Data System Reporting System does *not* appear as a menu option, ask the site manager to provide the appropriate security keys.

```
...ABM
         Third Party Billing System ...
...BAT
         Asthma Register ...
  BCH
         Community Health Representative System ...
  BHS Behavioral Health Information System ...
        Immunization Menu ...
  BI
...BMC Referred Care Information System ...
       Women's Health Menu ...
  BW
...GPRA IHS Clinical Reporting System (CRS) Main Menu ...
  LAB Laboratory Menu ...
  PCC Patient Care Component ...
  RAD Rad/Nuc Med Total System Menu ...
  SD Scheduling Menu ...
  SSN SSN Reports Menu ...
  UDS RPMS Uniform Data Systems (UDS) Reporting System ...
Select Core Applications Options: UDS <Enter> RPMS Uniform Data Systems
(UDS) Reporting System
```

Figure 3-1: Accessing the Manager Utilities menu

The **UDS** main menu (Figure 3-2) displays.

Figure 3-2: Accessing the Manager Utilities menu

2. Type **UD24** at the **Select RPMS Uniform Data Systems (UDS) Reporting System Option** prompt to access the 2024 version of the software. The **UDS** main menu (Figure 3-3) displays.

Figure 3-3: Accessing the Manager Utilities menu

3. Type **MU** at the **Select UDS 2024 Option** prompt. The **Manager Utilities** menu (Figure 3-4) displays.

Figure 3-4: Manager Utilities menu

3.1 Site Parameters Setup (SET)

Before running any reports, the site must identify its site parameters. Site parameters include:

- Identifying the site name (multiple site names can be set up for multi-facility databases)
- Entering the site's UDS identification number
- Identifying all locations for the site that are eligible for UDS reporting, e.g., main facility, home location, satellite facilities, schools, etc. (See Section 3.1.1 to identify all eligible visit locations)

3.1.1 Locations

In RPMS, each site has a series of locations (facilities) associated with it, identified by a six-digit code generally referred to as the Area/Service Unit/Facility (ASUFAC) code. For example, the ASUFAC code for Sells Hospital is 000101, representing Tucson Area (00), Sells Service Unit (01), and Sells Hospital (01).

Not all RPMS site locations can be used to count toward UDS reporting. For example, **Ambulance** or **Other** locations cannot be counted.

The BPHC UDS Manual states:

A visit must take place in health centers' approved service delivery sites (e.g., clinics, schools, homeless shelters, as listed on Form 5B) or in other locations that DO NOT meet HRSA's site criteria, but are included in the health center's scope of project (e.g., hospitals, nursing homes, extended care facilities, patient's home), as referenced on Form 5C. In addition, virtual visits may occur from other locations.¹

Typical site locations are included in Table 3-1. Y denotes site locations that should not be included.

Table 3-1: Examples of Site Locations

[Site Name] Health Center	Exclude?
XYZ Clinic	N/A
ABC Hospital	N/A
XYZ High School	N/A
School Unspecified	N/A
Ambulance	Υ

¹ BPHC Uniform Data System Manual, 2024 Revision, p. 19.

[Site Name] Health Center	Exclude?
CHS Hospital	N/A
[Site Name] A/SA Program	N/A
Regional Treatment Center	N/A
Office	N/A
CHS Physician Office	N/A
Home	N/A
Nursing Home	N/A
CHS Other	Υ
Other	Υ
Undesignated Locations	Υ

3.1.2 Adding New Parameters

Figure 3-5: Select Manager Utilities Option

To set up site parameters:

Type SET Update/Review Site Parameters at the Select Manager Utilities Option prompt on the 2024 Manager Utilities menu (Figure 3-5). An explanation of the Site Parameters function displays (Figure 3-6).

```
*** Update/Review UDS 2024 Site Parameters ***

This option is used to set up your site's parameters for UDS reporting, including entering your BPHC UDS ID no. and defining visit locations to be "counted" toward the report. "A visit must take place in health center sites or other locations that do not meet HRSA's site criteria, such as hospitals, schools, nursing homes, homeless shelters, or extended care facilities. Visits at these sites count when they occur on a regularly
```

```
scheduled basis at an approved site within the health center's scope of project."

Visits will not be counted toward the report if the visit location does not match the locations on the UDS Visit Locations list.

Multiple site names can be designated with associated locations. Each site name must have locations designated.

Select UDS 24 SITE PARAMETERS SITE NAME:
```

Figure 3-6: Site Parameters screen

- 1. Type the name of the site location at the **Select UDS 24 Site Parameters Site Name** prompt:
 - If multiple names match what is typed, a list displays. Type the **corresponding number** of the correct site name.
 - If a site name is entered that has not been previously entered, the system will prompt, Are you adding '[SITE NAME]' as a new UDS 24 SITE PARAMETERS (the XTH)? Type Y (Yes) to add the new site or N (No).
- 2. Type the site **UDS Identification Number** (assigned by BPHC) at the **UDS NO**. prompt, if known; otherwise, press **Enter** to skip this prompt.
- 3. The **Update UDS Visit Locations** screen (Figure 3-7) displays. If this is a new site, the **Locations list** will be blank.

```
Select UDS 24 SITE PARAMETERS SITE NAME: san carlos

1 SAN CARLOS PHOENIX SAN CARLOS 01
2 SAN CARLOS TRIBE PHOENIX TRIBE/638 SAN CARLOS 80
CHOOSE 1-2: 1 <Enter> SAN CARLOS PHOENIX SAN CARLOS 01

Are you adding 'SAN CARLOS' as a new UDS 24 SITE PARAMETERS (the 1ST)? No//Y <Enter> (Yes)

Update UDS Visit Locations Dec 23, 2024 11:09:47 Page: 0 of 0

Site Name: SAN CARLOS
Enter all locations to be included in the UDS report.

?? for more actions + next screen - prev screen
A Add Visit Location to the list S Add All of this SU's locations
R Remove Visit Location from List Q Quit

Select Item(s): Quit//
```

Figure 3-7: Site Parameters Setup

- 4. Do one of the following as needed:
 - Add **individual locations** one at a time.
 - Add the **entire group of locations** associated with the site and refine the list by deleting individual locations.

See Section 3.1.1 for a more detailed description about site locations.

The recommended approach to populate a blank **Visit Locations** list is to first add all the locations associated with the site and then delete any that do not belong on the list.

5. Type **S** Add All of this **SU's** Locations at the **Select Item(s)** prompt (Figure 3-8). The system adds all locations listed in the RPMS database that is associated with the site.

```
Select Item(s): Quit// S <Enter> Add All of this SU's locations
Hold on while I gather up all of SAN CARLOS's locations and add them....
SAN CARLOS added
BYLAS added
AMBULANCE added
SCHOOL UNSPECIFIED added
CHS HOSPITAL added
OFFICE added
CHS PHYSICIAN OFFICE added
HOME added
NURSING HOME added
CHS OTHER added
OTHER added
UNDESIG LOCS added
Update UDS Visit Locations
Dec 23, 2024 11:19:13 Page: 1 of 1
Site Name: SAN CARLOS
Enter all locations to be included in the UDS report.
1) AMBULANCE
2) BYLAS
3) CHS HOSPITAL
4) CHS OTHER
5) CHS PHYSICIAN OFFICE
6) HOME
7) NURSING HOME
8) OFFICE
9) OTHER
10) SAN CARLOS
11) SCHOOL UNSPECIFIED
12) UNDESIG LOCS
   Add Visit Location to the list S Add All of this SU's locations
R Remove Visit Location from List Q
                                          Quit
Select Item(s): Quit//
```

Figure 3-8: Adding All SU Locations

6. Type **R** (Remove Visit Location from List) at the **Select Item(s)** prompt to delete a location.

- 7. Type the **number(s)** corresponding to the location name(s) you want to remove at the **Which item(s)** prompt. To delete multiple locations, type individual numbers separated by commas or hyphens. To delete location numbers 1, 3, and 7 through 9, type 1,3,7-9. Do not use spaces between the comma separators.
- 8. When the location list is complete (Figure 3-9), type **Q** (Quit) at the **Select Item(s)** prompt.

```
Select Item(s): Ouit// R <Enter> Remove Visit Location from List
Which item(s): (1-12): 1,4,9,12 <Enter>
AMBULANCE removed from list
CHS OTHER removed from list
OTHER removed from list
UNDESIG LOCS removed from list
Update UDS Visit Locations Dec 23, 2024 11:26:58 Page: 1 of 1
Site Name: SAN CARLOS
Enter all locations to be included in the UDS report.
1) BYLAS
2) CHS HOSPITAL
3) CHS PHYSICIAN OFFICE
4) HOME
5) NURSING HOME
6) OFFICE
7) SAN CARLOS
8) SCHOOL UNSPECIFIED
A Add Visit Location to the list S Add All of this SU's locations
R Remove Visit Location from List Q Quit
Select Item(s): Quit//
```

Figure 3-9: Update Visit Locations screen, Steps 7–9

- 9. The Insurance Override prompt displays. The insurance override will allow UDS to process an insurance as a type (Private Insurance, Medicare, Medicaid) different than it is set up in the system. The Would you like to review/edit the insurance company overrides? prompt will display. Type Y (Yes) or N (No).
 - a. If **Yes** is chosen and there are existing overrides in the system, they will display. To add or edit an insurance override, type the name of the insurance at the **Select Insurance Override** prompt:
 - If multiple names match what is typed, a list displays. Type the corresponding number of the correct name.
 - If an insurance is entered that has not been previously set up as an override, the system will display the **Are you adding '[Insurance Name]'** as a new Insurance Override (the XTH)? prompt. Type Y (Yes) to add the new insurance override or N (No).

- To remove an insurance override, type an at symbol (a) at the prompt after choosing the insurance.
- 10. At the Insurance Override Insurance Type for UDS: prompt, type Private, Medicare, Medicaid, or Non/Uninsured.
- 11. Processing returns to the insurance override prompt. To add or edit another insurance override, type Y (Yes) at the **Select Insurance Override** prompt (Figure 3-10).

```
Would you like to review/edit the insurance company overrides? N// YES
 There are currently no insurance overrides entered.
Select INSURANCE OVERRIDE: SILVER( SILVER/SILVERSCRIPT )
 The following matches were found:
  1: SILVER STATE MEDICAL ADMINISTRATORS- 2065 E SAHARA AVE C
  2: D-SILVERSCRIPT LAS VEGAS, NV 89104-3829
- 9501 EAST SHEA BLVD
                                       SCOTTSDALE, AZ 85260
   3: D-SILVERSCRIPT-004336-MEDDADV - 9501 EAST SHEA BLVD
                                       SCOTTSDALE, AZ 85260
 Select 1-3: 3
  Are you adding 'D-SILVERSCRIPT-004336-MEDDADV' as
    a new INSURANCE OVERRIDE (the 1ST for this UDS 24 SITE PARAMETERS)?
No// Y (Yes)
   INSURANCE OVERRIDE INSURANCE TYPE FOR UDS: PRIVATE PRIVATE INSURANCE
   INSURANCE TYPE FOR UDS: PRIVATE INSURANCE//
 Select INSURANCE OVERRIDE:
```

Figure 3-10: Update Insurance Override screen, Steps 10-13

- 12. The **Provider Class Exclusions** prompt displays. The provider class exclusion will allow UDS to ignore visits where the primary provider is of a specific provider class. This should only be used if there are provider classes at your facility that do not meet the UDS definition of a provider. The **Would you like to review/edit the provider class exclusions?** prompt will display. Type **Y** (Yes) or **N** (No).
 - a. If you chose **Yes** and there are existing exclusions in the system, they will display. To add or edit a provider class exclusion, type the name of the provider class at the **Select Provider Class Exclusions** prompt:
 - If multiple names match what is typed, a list displays. Type the **corresponding number** of the correct name.
 - If a provider class is entered that has not been previously set up as an exclusion, the system will prompt, **Are you adding '[Provider Class]' as a new Provider Class Exclusions (the XTH)?** Type **Y** (Yes) to add the new provider class exclusion or **N** (No).

- To remove a provider class exclusion, type an at symbol (a) at the prompt after choosing the provider class.
- 13. Processing returns to the provider class exclusion prompt. To add or edit another provider class exclusion, type Y (Yes) at the **Select Provider Class Exclusions:** prompt.

```
Provider Class Exclusions from UDS visit definition.
UDS definition of a Provider:
A provider is someone who assumes primary responsibility for assessing the
patient and documenting services in the patient's record. Providers
include only those who exercise independent judgment as to the services
 rendered to the patient during a visit.
If there are provider class/disciplines that do not meet the above
Criteria you may add them to the list below and any visit on which the
primary provider is of one of those disciplines/classes the visit will NOT
be counted as a UDS visit.
Note: Only exclude provider types who in your facility DO NOT exercise
independent judgment as to the services rendered to the patient during a
visit.
Would you like to review/edit the provider class exclusions? N// YES
The following provider class exclusions are currently entered:
     MEDICAL ASSISTANT (C3)
Select PROVIDER CLASS EXCLUSIONS: MEDICAL ASSISTANT
         // DENTAL
        DENTAL ASSISTANT
         DENTAL ASSISTANT (PRENATAL)
         DENTAL HEALTH AIDE THERAPIST
         DENTAL HYGIENIST
         DENTAL LAB
CHOOSE 1-5: 1 DENTAL ASSISTANT
  Are you adding 'DENTAL ASSISTANT' as a new PROVIDER CLASS EXCLUSIONS
(the 2ND for this UDS 24 SITE PARAMETERS)? No// Y (Yes)
Select PROVIDER CLASS EXCLUSIONS:
```

Figure 3-11: Update Insurance Override screen, Steps 14–16

14. Processing returns to the **Update/Review Site Parameters** screen. To add or edit another site, with associated UDS identification number and locations, type **Y** (Yes) at the **Do you want to add/edit another site?** prompt.

Note: This feature is useful for sites with multiple facilities running on an integrated database. Each site and its related locations can be identified. The report options will ask for the appropriate site name.

- 15. If a site name has been entered that has not been previously entered, the system will prompt, Are you adding '[Site Name]' as a new UDS 24 Site Parameters (the XTH)? Type Y (Yes) or N (No).
- 16. If adding another **new site**, follow **Steps 7–13** to add the UDS identification number and locations associated with the new site.

```
Do you want to add/edit another site? N// Y <Enter> YES
Select UDS 24 SITE PARAMETERS SITE NAME: KANANANAK HOSPITAL ALASKA
TRIBE/638 BRISTOL BAY 01
...OK? Yes// Y <Enter> (Yes)

Are you adding 'KANAKANAK HOSPITAL' as a new UDS 24 SITE PARAMETERS (the
2ND)? No// Y <Enter> (Yes)
UDS NO.:
```

Figure 3-12: Entering another site name

3.1.3 Updating Locations or Other Site-Related Data

The location or other data that has been previously entered for a site name can be reviewed or edited.

- 1. Type the site name at the Select UDS 24 Site Parameters Site Name prompt.
- 2. To change the **UDS ID number**, type a different **number** at the **UDS No.** prompt. If the **ID number** is correct as displayed in the default, press **Enter** to accept the default value.
- 3. The current site location list displays. Type **A** (Add) to add or **R** (Remove) to delete a location.
- 4. When the locations have been updated, type **Q** to Quit.

3.2 Taxonomies

Taxonomies can be used to find data items in **Patient Care Component (PCC)** or other RPMS applications in order to determine if a patient or visit meets the criteria for which the software is looking.

In UDS Table 6A, Selected Diagnoses and Services Rendered, BPHC defines standard national codes (International Classification of Diseases, Ninth Revision, Clinical Modification [ICD-9 CM], International Classification of Diseases, Complete Draft Code Set [ICD-10 CM], Current Procedural Terminology [CPT], and American Dental Association [ADA]) to identify the diagnoses and services provided to a health center's users. Using standard national codes ensures comparable data within the agency as well as to external organizations.

For some of the services requested in Table 6A, RPMS UDS uses additional definitions. According to the *BPHC UDS Manual*, this is allowed.² For example, for **HIV Test (Line 21)**, **HEP B Test (Line 21a)**, **HEP C Test (Line 21b)**, and for **Pap Tests (Line 23)**, RPMS UDS uses standard national **Logical Observations**, **Identifiers, Names, and Codes (LOINC)** to identify these tests, in addition to site-populated laboratory test names and **CPT** codes.

RPMS UDS also uses lab taxonomies for these nine tests that need to be populated by each individual site: BGP HIV TEST TAX, BUD HIV PREP TAX, BGP CD4 TAX, BGP HIV VIRAL LOAD TAX, BGP PAP SMEAR TAX, BGP HPV TESTS TAX, BUD HEPATITIS B TEST, BUD HEPATITIS C TEST, BGP FITDNA TESTS, and BGP GPRA FOB TESTS. Taxonomies are used to mitigate the variations in RPMS medical terminology that is not standardized across each facility, such as laboratory tests or medications. This means that one site's Pap smear data to can be compared to another site, even though the same term is not used for the Pap smear laboratory test.

For example, one site's Lab table might contain the term Pap Smear while another site's table may contain the term Thin Prep for the same test. RPMS PCC programs have no means for dealing with variations in spelling, spacing, and punctuation. Rather than attempting to find all potential spellings of a particular laboratory test, the application will look for a specific taxonomy name that is standard at every facility. The contents of the taxonomy are determined by the facility. In this example, the application would use the **BGP PAP SMEAR TAX** taxonomy. The individual facility will enter all varieties of spelling and punctuation for Pap smear tests used at that particular facility.

Other RPMS software, including the **Diabetes Management System (DMS)** and the **Clinical Reporting System (CRS)**, uses taxonomies. If your site is using CRS, then the **HIV Test**, **Pap Smear**, **HPV**, **FOB**, **CD4**, and **HIV Viral Load** taxonomies are most likely already populated with your site's laboratory test names. **UDS 2024** contains no new taxonomies; however, taxonomies may need to be prepopulated prior to first use.

Note: System Managers must work with laboratory staff to identify all the different terms in the lab file that describes the laboratory test.

² BPHC Uniform Data System Manual, 2024 Revision, p. 81.

3.2.1 Taxonomy Setup (TAX)

Taxonomy Setup (TAX) is a menu option that transfers the user to the **RPMS Taxonomy Setup** software. Taxonomy setup allows the user to review, add to, or edit members in the required taxonomies used in any RPMS software, including RPMS UDS.

RPMS UDS uses eleven laboratory taxonomies:

- BGP HIV TEST TAX
- BUD HIV PREP TAX
- BGP PAP SMEAR TAX
- BGP HPV TESTS TAX
- DM AUDIT HGB A1C TAX
- BUD HEPATITIS B TEST
- BUD HEPATITIS C TEST
- BGP FIT-DNA TESTS
- BGP GPRA FOB TESTS
- BGP CD4 TAX
- BGP HIV VIRAL LOAD TAX

Eight of these were originally defined for the CRS software: BGP HIV TEST TAX, BGP PAP SMEAR TAX, BGP HPV TESTS TAX, DM AUDIT HGB A1C TAX, BGP FIT-DNA TESTS, BGP GPRA FOB TESTS, BGP CD4 TAX, and BGP HIV VIRAL LOAD TAX.

If your site does not currently run **CRS**, the **RPMS UDS** software will load the ten taxonomies, but it will not populate them; that is, they will not contain any members. Therefore, it is necessary to work with the Lab staff to identify and assign tests to these taxonomies.

Note: Review all taxonomies for completeness before running the first UDS report.

In addition to the lab taxonomies, RPMS UDS uses twelve medication taxonomies to identify patients with diabetes, smoking cessation, statin, aspirin, anticoagulant, depression, and overweight/underweight prescriptions:

- BGP PQA NON-WARFARIN ANTICOAG
- BGP PQA WARFARIN
- BGP PQA STATIN MEDS

- BGP CMS SMOKING CESSATION MEDS
- BUD DIABETES MEDS TAX
- BUD ANTIPLATELET MEDS
- DM AUDIT ASPIRIN DRUGS
- DM AUDIT LDL CHOLESTEROL TAX
- BGP HEDIS ANTIDEPRESSANT MEDS
- BGP IPC ABOVE NORMAL MEDS
- BGP IPC BELOW NORMAL MEDS
- BGP IPC DEPRESSION MEDS

The **RPMS UDS** software will load the prepopulated taxonomies. Users are able to add and/or remove drugs as necessary.

- 1. Type **TAX** at the **Select Manager Utilities Option** prompt from the **2024 Manager Utilities** menu.
- 2. The **UDS Taxonomy Update** menu (Figure 3-13 and Figure 3-14) displays with the **UDS 24** taxonomies.

```
UDS TAXONOMY UPDATE
                        Dec 23, 2024 12:08:36
                                                         1 of 2
                                                Page:
TAXONOMIES TO SUPPORT UDS REPORTING
* Update Taxonomies
1) BGP CMS SMOKING CESSATION MEDS DRUG
2) BGP PAP SMEAR TAX
                                   LAB
3) BGP HIV TEST TAX
                                  TAB
4) DM AUDIT HGB A1C TAX
                                  LAB
5) BUD HEPATITIS B TESTS
                                  LAB
6) BUD HEPATITIS C TESTS
                                  LAB
7) BUD DIABETES MEDS TAX
                                 DRUG
8) BGP GPRA FOB TESTS
9) BGP FIT-DNA TESTS
10) BUD ANTIPLATELET MEDS
                                 DRUG
DRUG
11) DM AUDIT ASPIRIN DRUGS
12) BGP CD4 TAX
                                  LAB
13) BGP HIV VIRAL LOAD TAX
                                  TAB
14) BGP HEDIS ANTIDEPRESSANT MEDS DRUG
15) BGP HPV TESTS TAX
16) BGP PQA NON-WARF ANTICOAG MEDS
                                   LAB
                                   DRUG
        Enter ?? for more actions
S Select Taxonomy Q Quit
Select Action:+//
```

Figure 3-13: UDS Taxonomy Update menu, page 1

```
UDS TAXONOMY UPDATE Dec 23, 2024 12:08:36 Page: 2 of 2
TAXONOMIES TO SUPPORT UDS REPORTING
* Update Taxonomies
```

```
17) BGP PQA WARFARIN MEDS
18) BGP IPC DEPRESSION MEDS
                                DRUG
19) BGP IPC ABOVE NORMAL MEDS
                                DRUG
20) BGP IPC BELOW NORMAL MEDS
                                DRUG
21) DM AUDIT LDL CHOLESTEROL TAX
                                 LAB
22) BGP PQA STATIN MEDS
                                  DRUG
23) BUD HIV PREP TAX
                                  LAB
        Enter ?? for more actions
S Select Taxonomy Q Quit
Select Action:+//
```

Figure 3-14: UDS Taxonomy Update menu, page 2

- 3. Type S to select the lab test taxonomy to review or populate.
- 4. Type the **number** of the lab test taxonomy to review or populate; valid choices are as follows:
 - 2 BGP PAP SMEAR TAX
 - 3 BGP HIV TEST TAX
 - 4 DM AUDIT HGB A1C TAX
 - 5 BUD HEPATITIS B TEST
 - 6 BUD HEPATITIS C TEST
 - 8 BGP GPRA FOB TESTS
 - 9 BGP FIT-DNA TESTS
 - **12** BGP CD4 TAX
 - 13 BGP HIV VIRAL LOAD TAX
 - 15 BGP HPV TESTS TAX

If this is a new taxonomy, a blank **Lab Taxonomy** screen (Figure 3-15) displays; otherwise, the laboratory tests included in the taxonomy display.

```
UDS LAB TAXONOMY UPDATE Dec 23, 2024 12:08:45 Page: 1 of 1
Updating the BGP PAP SMEAR TAX taxonomy

Enter ?? for more actions
A Add Item R Remove Item Q Quit
Select Action:+//
```

Figure 3-15: UDS Lab Taxonomy Update screen

- 5. Type **A** to add a laboratory test to the taxonomy.
- 6. Type the **name** of the laboratory test at the **Which Lab Test** prompt (Figure 3-16). Depending on the test name, several types of lab tests specific to the site may display.

```
Enter ?? for more actions

A Add Item R Remove Item Q Quit
Select Action:+// A <Enter> Add Item

Which LAB Test: CYTO

1 CYTO ANCA CYTOPLASMIC ANCA
2 CYTO ASP. FINE NDLE FINE NEEDLE ASP. 1
3 CYTO PAP, GYN 1
4 CYTO THIN PREP PAP THIN PREP PAP
5 CYTOGEN INTERP/REPORT CYTOGENETICS REPORT
Press <RETURN> to see more, '^' to exit this list, OR
CHOOSE 1-5: 3,5 <Enter>
```

Figure 3-16: Adding Tests to a Lab Taxonomy

- 7. Type the **number** of the test to add. To add more than one test at a time, type the individual numbers separated by commas or hyphens, such as **1,3,5-7**. Do not use spaces between the comma separators.
- 8. When all tests have been added to the taxonomy, type **Q** to quit and return to the **UDS Taxonomy Update** menu (Figure 3-17).

```
UDS LAB TAXONOMY UPDATE Dec 23, 2024 12:09:15 Page: 1 of 1
Updating the BGP PAP SMEAR TAX taxonomy

1) CYTO PAP, GYN 1
2) THIN PREP PAP

Enter ?? for more actions
A Add Item R Remove Item Q Quit
Select Action:+//
```

Figure 3-17: Completed Lab Taxonomy

9. To add to or review tests for another taxonomy, repeat Steps 3–8. Otherwise, type **Q** to return to the **Manager Utilities** menu.

4.0 Report Definitions and Logic Example

In order to understand how the information is reported in the RPMS UDS application, it is necessary to understand how BPHC defines patients, visits, and providers, as well as how those definitions are applied in the RPMS UDS application.

4.1 BPHC UDS Manual Definitions

4.1.1 Definition of Patients

"Patients are people who have at least one countable visit during the calendar year."

As described in the BPHC definition of a patient:

"The *Universal Report* includes all patients who had at least one visit during the calendar year within the scope of project supported by the health center grant or designation.

- Report these patients and their visits on Tables 5 and 6A for each type of service (e.g., medical, dental, enabling) received during the calendar year.
- On the **Patients by ZIP Code Table**, on Tables 3A and 3B, in each section of Tables 4 and 5, and for each service on Table 6A, count each patient once and only once. This applies even if they received more than one service (e.g., medical, dental, enabling) or received services supported by more than one program authority..."

"Some services *do not count* as a visit for UDS reporting... Someone who *only* receives one of the services described below is not a patient for purposes of UDS reporting."³

4.1.2 Definition of Visits

Visits are used to determine who is counted as a patient on the **ZIP Code Table**, **Tables 3A**, **3B**, **4**, **5**, **6A**, **6B**, and **7**; to report visits by type of provider on **Table 5**; and to report visits where selected diagnoses were made or where selected services were provided on **Table 6A**.

To be counted as having met the visit criteria, the interaction must be documented, individual, face-to-face, or virtual contact between a patient and a licensed or credentialed provider who exercises independent, professional judgment in the provision of services to the patient. Each element of these criteria must be satisfied.

³ BPHC Uniform Data System Manual, 2024 Revision, pp. 21.

Note: For virtual visits, only interactive, synchronous audio and/or video telecommunication systems that permit real-time communication between a distant provider and a patient may be considered and coded as telehealth services.

To count visits, the services rendered must be documented in a chart in the possession of the health center (see further details below). Health center staff must be considered a provider for purposes of providing countable visits.

Note: Not all health center staff who interact with patients qualify. Appendix B provides a list of health center personnel and the usual status of each as a provider or non-provider for purposes of UDS reporting.

Visits that are provided by contractors and paid for by the health center are considered to be visits to the extent that they meet all other criteria. These include **Migrant Voucher** visits or outpatient or inpatient specialty care associated with an atrisk managed care contract. In these instances, if the visit is not documented in the patient's medical record, a summary of the visit (rather than the complete record) must appear in the patient's medical record, including all appropriate **CPT** and **ICD-10-CM** codes, in order to ensure that the HIT, including EHR, can be used by the health center for reporting in the UDS.

Definitions and criteria for defining and reporting visits are included below. Table 5 provides further clarifications to these definitions.

Documentation

To meet the criterion for *documentation*, the service (and associated patient information) must be recorded in written or electronic form in a system that permits ready retrieval of current data for the patient. The patient record does not have to be a complete health record in order to meet this criterion.

For example, if an individual receives services on an emergency basis and these services are documented, the documentation criterion is met even though some portions of the health record may not be complete. Providers who see their established patients at a hospital or respite care facility and make a note in the institutional file can satisfy this criterion by including a summary note upon discharge indicating activities for each of the dates for which a visit is claimed.

Independent Professional Judgment

To meet the criterion for *independent professional judgment*, the provider must be acting alone when serving the patient and not assisting another provider.

Independent judgment implies the use of the professional skills gained through formal training and experience associated with the profession of the individual being credited with the visit and unique to that provider or other similarly or more intensively trained providers.

For example, a nurse assisting a physician during a physical examination by taking vital signs, recording a history or drawing a blood sample is not credited with a separate visit. Eligible medical visits usually involve one of the **Evaluation and Management billing codes (99202–05 or 99212–15)** or one of the **Health Maintenance codes (99381–87, 99391–97)**.

Behavioral Health Group Visits

When a behavioral health provider (i.e., a mental health or substance use disorder provider) renders services to several patients simultaneously in a group, the provider can be credited with a visit for each person only if the provision of service is noted in *each* person's health record.

Examples of group visits include family therapy or counseling sessions, and group mental health counseling and group substance-use disorder counseling during which several people receive services and the services are noted in each person's health record.

Other Considerations:

- Each patient is normally billed for the service (though the cost may be covered by another grant or contract).
- If only one person is billed (for example, where a relative participates in a counseling session for a patient), only the patient who is billed is counted as a patient and only that patient's visit is counted.
- When a behavioral health provider conducts services via telemedicine/telehealth, the provider can be credited with a visit only if the service is noted in the patient's record. The session will normally be billed to the patient or a third party.
- Medical visits must be provided on an individual basis in order to be counted in the UDS.

Location of Services Provided

A visit must take place in the health center or at any other approved site or location in which project-supported activities are carried out. In addition, virtual visits may occur from other off-site locations.

Examples of other sites and locations that may be approved include mobile vans, hospitals, patients' homes, schools, nursing homes, homeless shelters, and extended care facilities. Visits at these sites count when they occur on a regularly scheduled basis and the site *is* an approved site within the scope of the health center's grant/designation.

Other Considerations:

- Visits also include contacts with existing patients who are hospitalized, where health center medical staff follow the patient during the hospital stay as physician of record or where they provide consultation to the physician of record, provided they are being paid by the health center for these services and the patient is billed either for the specific service or through a global fee.
- A reporting health center may not count more than one inpatient visit per
 patient per day regardless of how many clinic providers see the patient or how
 often they do so.
- When a patient's first encounter is in a hospital, respite care, or a similar facility, which is not specifically approved as a service delivery site under the scope of the grant/designation by BPHC, none of the services for that patient are reported on the UDS.

Counting Multiple Visits by Category of Service

Multiple visits occur when a patient has more than one visit at the health center in a day. The number of visits per service delivery location per day at the same service delivery site is limited in UDS reporting as follows. On any given day, a patient may have at a maximum one visit per service category, as described in Table 4-1.

Table 4-1: Maximum Number of Visits per Patient per Day at the Same Service Delivery Site

Number of Visits	Visit Type	Provider Examples
1	Medical	Physician, Nurse Practitioner, Physician Assistant, Certified Nurse Midwife, Nurse
1	Dental	Dentist, Dental Hygienist, Dental Therapist
1	Mental Health	Psychiatrist, Licensed Clinical Psychologist, Licensed Clinical Social Worker, Psychiatric Nurse Practitioner, Other licensed or unlicensed Mental Health Providers
1	Substance Use Disorder	Alcohol And Substance Use Disorder Specialist, Psychologist, Social Worker
1 for Each Provider Type	Other Professional	Nutritionist, Podiatrist, Speech Therapist, Acupuncturist
1	Vision	Ophthalmologist, Optometrist
1 for Each Provider Type	Enabling	Case Manager, Health Educator

Other Considerations:

- If multiple medical providers in a single category deliver multiple services to a patient on a single day, count only one visit, even if third-party payers may recognize these as separate billable services. This is typically credited to the provider performing the highest level of or most care, although the health center needs to make this determination for itself.
- Count two visits in a scenario in which services are periodically provided to a patient by two different providers of the same service category type who are located at two different service delivery sites on the same day. This permits patients who are in challenging environments (e.g., in parks or migrant camps) to receive services outside the health center from a licensed or credentialed health center provider and receive services again on the same day at the health center from a different licensed or credentialed provider.
- A virtual visit may count as a separate visit when a patient has another visit on the same day only if the providers are different and the assigned service delivery location of each provider is different.⁴

4.1.3 Definition of Providers

"A provider exercises independent professional judgment in the provision of services rendered to the patient, assumes primary responsibility for assessing and/or treating the patient for the care provided at the visit, and documents services in the patient's health record. Only one provider receives credit for a visit, even when two or more providers are present and participate." ⁵ The *BPHC UDS 2024 Manual* contains a chart listing typical health facility staff with **Provider/Non-Provider** categories designated.

⁴ BPHC Uniform Data System Manual, 2024 Revision, p. 20.

⁵ BPHC Uniform Data System Manual, 2024 Revision, p. 22.

4.2 RPMS General Definitions and Logic for All UDS Reports

4.2.1 Definition of Patients

RPMS UDS reporting defines patients as the following:

- 1. Any patient whose name is not **DEMO,PATIENT, PATIENT, DEMO**, **PATIENT,UDS**, or **PATIENT,CRS**, and whose name must not be included in the RPMS demo/test search patient template named **RPMS DEMO PATIENT NAMES**, and whose gender is not **Unknown**, and who has one or more visits during the time period specified (quarter or full calendar year). Visits are documented face-to-face contacts between a patient and a licensed or otherwise credentialed provider who exercises independent, professional judgment in the provision of services to the patient. This determination is made in Section 4.2.2.1.
- 2. Each patient is to be counted only once, regardless of the number or types of services received.

4.2.2 Definition of Visits

4.2.2.1 Definition of All Visits for a Qualified Patient

Once it has been determined the patient has at least one qualifying visit, all of the patient's visits must meet the criteria that follow.

Note: For Table 6A, this represents all of the criteria the visits must meet in order to be counted.

However, for all other tables other than Tables 6B and 7, additional criteria must also be met, as described in Section 4.2.2.2.

- 1. Must be to a location specified by the site in the Setup option (see Section 3.1.1). The **System Manager** will identify in the **Site Parameters Setup** all the location codes that should be included in the definition of a visit, including home, satellite clinics, schools, or other appropriate locations. The BPHC UDS Manual states, "A visit must take place in health centers' approved service delivery sites (e.g., clinics, schools, homeless shelters, as listed on Form 5B) or in other locations that DO NOT meet HRSA's site criteria but are included in the health center's scope of project (e.g., hospitals, nursing homes, extended care facilities, patient's home), as referenced on Form 5C. In addition, virtual visits may occur from other locations. Visits also include encounters with an existing patient who has been hospitalized, when health center medical personnel "follow" the patient during the hospital stay as the provider of record or when they provide care to the patient on behalf of the provider of record."
- 2. Must be one of the following RPMS Service Categories:
 - Ambulatory (A)
 - Hospitalization (H)
 - Day Surgery (S)
 - Observation (O)
 - Telemedicine (M)
 - Nursing Home Visit (R)
 - In-hospital (I)
- 3. Must have a primary provider with a non-blank discipline code. This meets the BPHC definition: Visits are defined as (1) documented, (2) face-to-face contacts between a patient, and a (3) licensed or otherwise credentialed provider who (4) exercises independent professional judgment in the provision of services to the patient. To be included as a visit, services rendered must be documented in a chart in the possession of the health center.
- 4. *Must not have an excluded clinic code*. The RPMS clinic codes shown in Table 4-2 do not fit the BPHC definition of a visit.

Table 4-2: Excluded Clinic Codes and Clinic Description

Clinic Code	Clinic Description
A3	Ambulance
52	Chart Rev/Rec Mod
98	Diabetes Education-Group

⁶ BPHC Uniform Data System Manual, 2024 Revision, p. 19.

Clinic Code	Clinic Description
A1	Diabetes Education-Individual
95	Dialysis Laboratory Services
60	Education Classes
68	Employee Health Un
53	Follow-Up Letter
09	Grouped Services
E3	Health Promotion Disease Prevention
41	Indirect
42	Mail
B1	Maternity Case Mgmt Supp Serv
D7	Online Services
78	OTC Medications
25	Other
A9	PH Preparedness (Bioterrorism)
39	Pharmacy
B6	Phone Triage
B2	Radiation Exposure Screening
54	Radio Call
B3	SANDS (Stop Atherosc in Native Diab Study)
51	Telephone Call (include only if Service Category is Telemedicine (M))
D6	Transportation

- 5. Only one visit per patient per day with the same diagnosis/service will be counted in column a (Number of Visits by Diagnosis/Number of Visits [for services]).
- 6. All different diagnoses/services done for each patient, regardless of the date or provider (e.g., even if they are two separate visits on the same date with the same provider) will be counted.
- 7. Only one inpatient visit per patient per day will be counted regardless of how many clinic providers see the patient or how often they do so; however, all I (inhospital) visits will be counted.
- 8. Each patient will be counted only once maximum on each line in **column b** (Number of Patients with Diagnosis/Number of Patients), no matter how many times they had the diagnosis/service that year.
- 9. Virtual visits must be provided using interactive, synchronous audio and/or video telecommunication systems that permit real-time communication between the provider and a patient.

4.2.2.2 Definition of All Visits for Tables Zip Code, 3A, 3B, 4, 5, and 9D: Selected Diagnoses Section for a Qualified Patient

In addition to the criteria listed in Section 4.2.2.1, visits must also meet the criteria that follow in order to be counted in **Tables Zip Code**, **3A**, **3B**, **4**, **5**, and **9D**. Based on the UDS definition, a patient must have at least one RPMS visit that meets the following criteria in order to be counted as a patient. If the patient does not have at least one visit that meets the following criteria, the patient is not considered a patient for UDS reporting, all processing stops for the patient, and none of the patient's visits would be counted in any UDS report.

- 1. Must be a complete PCC visit; that is, have a primary provider with a nonblank discipline code and a coded **Purpose of Visit (POV)** and the **POV** must not be equal to .9999 or **ZZZ.999 (uncoded)**. This meets the BPHC definition: "Visits are defined as documented, face-to-face contacts between a patient and a provider who exercises independent professional judgment in the provision of services to the patient. To be included as a visit, services rendered must be documented in a chart."
- 2. *Must not have an excluded clinic code*. The RPMS clinic codes shown in Table 4-3 do not fit the BPHC definition of a visit for these tables.

Table 4-3: Excluded clinic codes and clinic description

Clinic Code	Clinic Description
12	Immunization
76	Laboratory Services
D8	Magnetic Resonance Imaging
63	Radiology
91	Teleradiology
94	Tobacco Cessation Clinic
36	W.I.C.

3. Must have only one medical, one dental, one mental health, and one substance use disorder visit per day. For example, a patient may have visits with a physician, a dentist, a psychologist, and a substance use disorder specialist all on the same day. However, for example, they cannot have (1) two visits to a physician, or (2) one visit with a physician and one visit with a physician's assistant, or (3) two visits to a dentist on the same day because they provide the same type of care. If a patient has two or more visits to the same type of provider on the same day, the first visit is kept, and the subsequent visits are removed.

An exception to this rule occurs when the patient is seen in multiple different locations (which includes telemedicine). In this case, each of the visits would count if the patient sees different providers in the different locations. However, if the patient sees the same provider in different locations, then only the first visit would be counted. A second exception to this rule occurs if the **Service Category** is **I** for an inpatient visit. All **I** visits will be counted, whether or not it is to the same type of provider on the same day. Refer to Appendix C for provider codes included for each category of care.

- 4. Must have only one other professional health visit for each type of other health provider per day. For example, a patient may have visits with a nutritionist, podiatrist, and optometrist on the same day but may not have two visits with a nutritionist on the same day because they provide the same type of care. If a patient has two or more visits to the same type of provider on the same day, the first visit is kept, and the subsequent visits are removed. An exception to this rule occurs when the patient is seen in multiple different locations (which includes telemedicine). In this case, each of the visits would count if the patient sees different providers in the different locations. However, if the patient sees the same provider in different locations, then only the first visit would be counted. A second exception to this rule occurs if the Service Category is I for an inpatient visit. All I visits will be counted, whether or not it is to the same type of provider on the same day. Refer to Appendix C for provider codes included for each category of care.
- 5. Must have only one enabling service visit for each type of enabling provider per day. For example, a patient may have a visit with a case manager and a visit with a health educator on the same day but may not have two visits with a case manager on the same day because they provide the same type of care. If a patient has two or more visits to the same type of provider on the same day, the first visit is kept, and the subsequent visits are removed. An exception to this rule occurs when the patient is seen in multiple different locations (which includes telemedicine). In this case, each of the visits would count if the patient sees different providers in the different locations. However, if the patient sees the same provider in different locations, then only the first visit would be counted. A second exception to this rule occurs if the Service Category is I for an inpatient visit. All I visits will be counted, whether or not it is to the same type of provider on the same day. Refer to Appendix C for provider codes included for each category of care.

4.2.3 Definition of Providers

For RPMS UDS, the system uses only the provider type for the primary provider for each visit to categorize **Table 5 Staffing and Utilization**. See the mapping table in Appendix C for further information and the **BPHC Service Category Definitions** for Table 5 in Appendix B.

4.3 RPMS UDS Logic Example

The following example demonstrates how RPMS UDS selects patients and visits for CY2024 for all tables and associated patient lists.

The site has the following visit locations documented in the site parameters:

- Our Hospital
- Satellite A
- Satellite B
- Home

4.3.1 Determine if Patient Meets RPMS Definition of a Patient

- 1. Each patient on the RPMS computer is reviewed. Any patient whose name is **DEMO,PATIENT, PATIENT,DEMO, PATIENT,UDS, PATIENT,CRS**, or whose name is included in the RPMS demo/test search patient template named **RPMS DEMO PATIENT NAMES**, or whose gender (sex assigned at birth) is **Unknown** is excluded and all processing stops for that patient. For all other patients, processing continues with Step 2.
- 2. Determine if patient has at least one RPMS visit that meets the BPHC criteria in **Visit List 2**, as shown in Section 4.3.2.

4.3.2 Determine if Patient's Visits Meet the RPMS Definition of Visits

1. All visits for the patient in the report date range specified are found and included in the **All Visits List** (Table 4-4).

Table 4-4: Patient Mary Jones has 10 visits that were found in RPMS for CY2024 and that comprise the All Visits List

Visit Date	Location	Service Category	Clinic	Prov. Disc.	Dx	Services
1/5/2024@9am	Our Hospital	Amb	01-General	71-Internist (Jones)	H65.00	N/A
1/5/2024@11am	Our Hospital	Amb	01-General	71-Internist (Jones)	H65.00	N/A
1/5/2024@4pm	Our Hospital	Amb	01-General	71-Internist (Smith)	F05	N/A
3/1/2024@12pm	IHS Clinic ABC	Amb	30- Emergency Medicine	00-Physician	L24.2	N/A
4/1/2024@3pm	Satellite A	Chart review	01-General	01-Nurse (Begay)	E10.10	N/A

Visit Date	Location	Service Category	Clinic	Prov. Disc.	Dx	Services
4/5/2024@12pm	Our Hospital	Tele. Call	01-General	01-Nurse (Adams)	E10.10	N/A
6/1/2024@3pm	Our Hospital	Amb	01-General	00-Physician	Z01.419	Pap
6/4/2024@4pm	Our Hospital	Amb	63-Radiology	76-Radiologist	Z12.31	Mammogram
8/1/2024@1pm	Other	Event	N/A	N/A	N/A	Flu shot given at Costco
9/20/2024@2pm	Our Hospital	Amb	39-Pharmacy	09-Pharmacist	Z76.0	Given BCPs

- 2. The list of visits is reviewed, and all visits that would not be used in *any* table calculation are removed from the list. The visits must meet *all* of the following criteria:
 - Must be to a **location** specified by the site in the **Setup** option.
 - Must be one of the following RPMS Service Categories: Ambulatory (A), Hospitalization (H), Day Surgery (S), Observation (O), Telemedicine (M), Nursing Home (R), or In-hospital (I).
 - Must have a **primary provider** with a non-blank discipline code.
 - Must *not* have one of the **clinic codes** in Table 4-5, which are excluded from UDS reporting.

Table 4-5: Excluded Clinic Codes and Clinic Description

Clinic Code	Clinic Description
A3	Ambulance
52	Chart Rev/Rec Mod
98	Diabetes Education-Group
A1	Diabetes Education-Individual
95	Dialysis Laboratory Services
60	Education Classes
68	Employee Health Un
53	Follow-Up Letter
09	Grouped Services
E3	Health Promotion Disease Prevention
41	Indirect
42	Mail
B1	Maternity Case Mgmt Supp Serv
D7	Online Services
78	OTC Medications

Clinic Code	Clinic Description
25	Other
A9	PH Preparedness (Bioterrorism)
39	Pharmacy
B6	Phone Triage
B2	Radiation Exposure Screening
54	Radio Call
B3	SANDS (Stop Atherosc in Native Diab Study)
51	Telephone Call (include only if Service Category is Telemedicine (M))
D6	Transportation

- 3. After applying this criteria, the following five visits were removed:
 - The 3/1/2024 visit due to location (IHS Clinic ABC) not specified in the **Setup** option
 - The 4/1/2024 visit due to **Chart Review** service category
 - The 4/5/2024 visit due to **Telephone Call** service category
 - The 8/1/2024 visit due to location (**Other**) not included in **Setup** and also due to **Historical Event** service category
 - The 9/20/2024 visit due to clinic code of **Pharmacy**

Note: This list is used in calculating the visits included in Table 6A.

Table 4-6: Patient Mary Jones now has five visits that comprise Visit List 1

Visit Date	Location	Service Category	Clinic	Prov Disc	Dx	Services
1/5/2024@9am	Our Hospital	Amb	01-General	71-Internist (Jones)	H65.00	N/A
1/5/2024@11am	Our Hospital	Amb	01-General	71-Internist (Jones)	H65.00	N/A
1/5/2024@4pm	Our Hospital	Amb	01-General	71-Internist (Smith)	F05	N/A
6/1/2024@3pm	Our Hospital	Amb	01-General	00-Physician	Z01.419	Pap
6/4/2024@4pm	Our Hospital	Amb	63-Radiology	76-Radiologist	Z12.31	Mammogram

4. Visit List 1 (Table 4-6) is now reviewed for the visits that are eligible to be counted in **Tables Zip Code**, **3A**, **3B**, **4**, **5**, and **9D**. The following *additional* criteria are applied:

- Must have a coded **POV**, where the **POV** is not equal to .9999 or **ZZZ.999**.
- Visit must *not* have one of the following clinic codes:
 - 12 Immunization
 - 63 Radiology
 - 76 Laboratory Services
 - 91 Teleradiology
 - D6 Transportation
 - D8 Magnetic Resonance Imaging
 - 94 Tobacco Cessation Clinic
 - **36** W.I.C.
- Must not be more than one visit to the same provider on the same day, unless the **Service Category** is **I**.
- Must not be more than one medical, one dental, one mental health, and one substance use disorder visit on the same day, unless the patient sees different providers in different locations, or the **Service Category** is **I**.
- Must not be more than one other health visit for each type of other health provider on the same day, unless the patient sees different providers in different locations, or the **Service Category** is **I**.
- Must not be more than one enabling service visit for each type of enabling provider on the same day, unless the patient sees different providers in different locations, or the Service Category is I.
- 5. After applying the criteria, the following three visits were removed:
 - The 1/5/2024 @11am visit because the patient already had a visit on the same day to the same provider (person) (i.e., Dr. Jones).
 - The 1/5/2024 @4pm visit because the patient already has a visit on the same day to a medical provider (i.e., Dr. Jones).
 - The 6/4/2024 @4pm visit due to clinic code of Radiology.

Note: This list is used in calculating the visits included in *Tables Zip Code*, 3A, 3B, 4, Column B of Table 5 and 9D.

Table 4-7: Patient Mary Jones now has two visits that comprise Visit List 2

Visit Date	Location	Service Category	Clinic	Prov. Disc.	Dx	Services
1/5/2024@9am	Our Hospital	Amb	01- General	71-Internist (Jones)	H65.00	N/A
6/1/2024@3pm	Our Hospital	Amb	01- General	00-Physician	Z01.419	Рар

6. To recap:

- Visit List 1 is used in calculating visits included in Table 6A.
- Visit List 2 is used in calculating visits included in Tables Zip Code, 3A, 3B, 4, Column B of Table 5, and 9D.

5.0 UDS Reports for Zip Code, 3A, 3B, 4, 5, 6A, 6B, 7, and 9D

5.1 Overview

The **RPMS UDS Reporting System** is a reporting tool that provides nine required BPHC UDS reports about patients and visits from local RPMS databases (see Section 2.0 for description of BPHC and their UDS), or data quality checking for each report. RPMS UDS can also produce lists of all patients and related visits that are counted in the reports (see Section 6.0).

The following reports are produced:

- Patients by Zip Code
- Table 3A Patients by Age and by Sex Assigned at Birth
- Table 3B Demographic Characteristics
- Table 4 Selected Patient Characteristics
- Table 5 Staffing and Utilization (Column A)
- Table 5 Staffing and Utilization (Columns B and C)
- Table 6A Selected Diagnoses and Services Rendered
- Table 6B Quality of Care Measures
- Table 7 Health Outcomes and Disparities
- Table 9D Patient-Related Revenue

Additionally, RPMS UDS will provide lists to assist in verifying data (see Section 6.0).

Reports can be run for individual quarters as well as for the entire calendar year.

Note: Tables 6B and 7 must be run using the **Full Calendar Year** option. If these reports are run using the **Quarterly** options, the totals combined will not match the calendar year totals.

5.2 Report Descriptions

This section describes the logic for each of the nine reports and how to run the reports from the **Reports** menu option on the **RPMS UDS Reporting System** main menu.

Note: It is strongly recommended that sites run the **Staff List** (option **ST** from the **2024 Reports** menu) first and review and edit providers and related provider codes for accuracy prior to running any other reports.

5.2.1 Patients by Zip Code

This table reports the number of patients by their most recent (last) zip code as entered in patient registration and their primary health insurance source as of the last visit during the reporting period.

Notes: Cross Table Check:

The sum of patients reported on the Zip code table must equal Table 3A, Line 39, Column A + B (total patients by age and gender).

The total for Column B (Uninsured) must equal Table 4, Line 7, Column A + Column B.

The total for Column C (Medicaid, S-CHIP, and Other Public) must equal Table 4, Line 8 + 10, Column A + Column B.

The total for Column D (Medicare) must equal Table 4, Line 9, Column A + Column B.

The total for Column E (Private) must equal Table 4, Line 11, Column A + Column B.

Patients whose gender is **Unknown** are not included in the counts.

5.2.1.1 Logic for Patients by Zip Code Table

The patient's zip code is categorized by the following logic:

- This report includes all patients who have at least one visit for the specified time period that meets the visit definition criteria. The total number of patients on this table should equal the number of total unduplicated patients on **Tables 3A**, and **Sections of 3B and 4**.⁷
- The patient's most recent (last) **zip code** is obtained from patient registration.

⁷ BPHC Uniform Data System Manual, 2024 Revision, p. 26.

- The table will be sorted in ascending order by **zip code**, with the total number of patients having an address with that zip code.
- Patients who do not have a zip code value in patient registration are included in the **Unknown Residence** category.
- Since there is no way of determining if a patient is homeless or a migrant, all patients without a zip code will be placed in the **Unknown Residence** category; otherwise, these patients will be counted using the zip code entry in the patient registration file (where the patient is being served as a proxy).
- Foreign Nationals: Tourists and other persons passing through the U.S. may have a permanent residence outside the country, will be placed in the **Other ZIP Code** category.
- Primary Health Insurance source is obtained from the patient's registration file and matched to the **Insurer type** (insurer files, third party liability, and workman's comp files). Logic for determining insurance source is similar to Table 4.

A patient's health insurance is likely to change throughout the year. Report on this table the primary health insurance the patient had at the time of their last visit regardless of whether or not that insurance was billed for or paid for the visit. (Other forms of insurance, such as dental or vision coverage, are not reported.)

Patient's insurance source is divided into four types as follows:

- None/Uninsured (Column B): This line lists those patients who do not have medical insurance.
- Medicaid/Children's Health Insurance Program (CHIP)/Other Public (Column C)
- Medicare (Column D)
- Private Insurance (Column E)

Note: Primary medical insurance is defined as the insurance plan/program that the health center would normally bill first for medical services. The categories for this table are slightly different than those on Table 4, lumping together **Medicaid**, **CHIP**, and **Other Public** into one category.

The RPMS printed report will emulate **BPHC UDS Table 4**, as shown in Figure 5-1 and Table 5-1.

```
DU UDS 2024 DEMO INDIAN HOSPITAL Page 1
UDS No. 000001 Date Run: Dec 15, 2024
Reporting Period: Jan 01, 2024 through Dec 31, 2024
Population: All (both Indian/Alaskan Natives and Non 01)

PATIENTS BY ZIP CODE
```

Zip Code (a)	None/ Uninsured (b)	Medicaid/CHIP/ Other Public (c)	Medicare (d)	Private (e)	Total Patients (f)
87119	744	833	152	922	2 , 651
87104	321	215	37	202	775
Other Zip Codes	133	92	176	57	458
Unknown Residence	476	483	40	5	1,004
TOTAL	1,674	1,623	405	1,186	4,888

Figure 5-1: Sample RPMS UDS Patients by Zip Code, page 1

Table 5-1: Example of BPHC UDS Patients by Zip Code8

Zip Code (a)	None/ Uninsured (b)	Medicaid/ CHIP/ Other Public (c)	Medicare (d)	Private (e)	Total Patients (f)
N/A	N/A	N/A	N/A	N/A	N/A
N/A	N/A	N/A	N/A	N/A	N/A
N/A	N/A	N/A	N/A	N/A	N/A
Other Zip Codes	N/A	N/A	N/A	N/A	N/A
Unknown Residence	N/A	N/A	N/A	N/A	N/A
Total	N/A	N/A	N/A	N/A	N/A

5.2.2 Table 3A Patients by Age and by Sex Assigned at Birth and 3B Demographic Characteristics

Table 3A provides demographic data on **BPHC Health Center** patients, by age and sex assigned at birth. The patient's age is calculated on December 31 of the reporting period. "The **Patients by ZIP Code Table** and **Tables 3A**, **3B**, and **4** each provide an unduplicated patient count. Count each individual who has at least one visit reported on **Table 5** only once on the **Patients by ZIP Code Table** and **Tables 3A**, **3B**, and **4**, regardless of the type or number of services they receive or where they receive them."

⁸ BPHC Uniform Data System Manual, 2024 Revision, p. 28.

⁹ BPHC Uniform Data System Manual, 2024 Revision, p. 35.

Notes: Cross Table Check:

The sum of Table 3A, Line 39, Column A + B (total patients by age and gender) must equal Table 3B, Line 8 Column D (total patients by Hispanic/Latino Ethnicity and Race); Total Patients by ZIP Code; Table 4, Line 6 (total patients by income); and Table 4 Line 12, Column A + B (total patients by insurance status).

The sum of Table 3A, Lines 1–18, Column A + B (total patients age 0–17 years) must equal Table 4, Line 12, Column A (total patients age 0–17 years).

The sum of Table 3A, Lines 19–38, Column A + B (total patients age 18 years and older) must equal Table 4, Line 12, Column B (total patients age 18 and older).

Therefore, patients whose gender is Unknown are not included in the counts.

5.2.2.1 Logic for Table 3A

The report categorizes all patients who met the RPMS definition of a patient by age and gender. The patient's age is calculated as of December 31, 2024. The patient's gender is also determined. The patient is placed in the appropriate line of **Table 3A**.

The RPMS printed report will emulate **BPHC UDS Table 4**, as shown in Figure 5-2 and Table 5-2.

UDS No. 00 Reporting P				Page 1 15, 2024
	TABLE 3A - PATIENTS	BY AGE AND BY SEX	ASSIGNED AT BIRTH	
Line Age Gr	oups		Female Patients (b)	
1 Under 2 Age 1 3 Age 2 4 Age 3 5 Age 4 6 Age 5 7 Age 6 8 Age 7 9 Age 8 10 Age 9 11 Age 10 12 Age 11		28 64 71 58 42 60 61 38 58 37 53	15 68 68 57 66 57 55 46 46 51 45	43 132 139 115 108 117 116 84 104 88 98
13 Age 12 14 Age 13		38 26	29 34	67 60

User Manual January 2025

15	Age 14	28	27	55
16	Age 15	28	37	65
17	Age 16	20	30	50
18	Age 17	39	30	69
	SUBTOTAL Ages 0-17	797	812	1,609
19	Age 18	25	44	69
20	Age 19	20	33	53
21	Age 20	25	40	65
22	Age 21	27	50	77
23	Age 22	33	48	81
24	Age 23	23	41	64
25	Age 24	30	42	72
26	Ages 25-29	130	189	319
27	Ages 30-34	140	179	319
28	Ages 35-39	114	162	276
29	Ages 40-44	98	140	238
30	Ages 45-49	129	172	301
31	Ages 50-54	129	171	300
32	Ages 55-59	126	166	292
33	Ages 60-64	107	145	252
34	Ages 65-69	72	125	197
35	Ages 70-74	64	79	143
36	Ages 75-79	37	51	88
37	Ages 80-84	17	27	4 4
38	Ages 85 and over	12	17	29
	TOTAL PATIENTS			
39	(SUM LINES 1-38)	2,155	2,733	4,888

Figure 5-2: Sample RPMS UDS Patients by Age and by Sex Assigned at Birth, page 1

Table 5-2: Example of BPHC UDS Table 3A Patients by Age and by Sex Assigned at Birth 10

Line	Age Groups	Male Patients (a)	Female Patients (b)
1	Under age 1	N/A	N/A
2	Age 1	N/A	N/A
3	Age 2	N/A	N/A
4	Age 3	N/A	N/A
5	Age 4	N/A	N/A
6	Age 5	N/A	N/A
7	Age 6	N/A	N/A
8	Age 7	N/A	N/A
9	Age 8	N/A	N/A
10	Age 9	N/A	N/A
11	Age 10	N/A	N/A
12	Age 11	N/A	N/A

¹⁰ BPHC Uniform Data System Manual, 2024 Revision, p. 38.

Line	Age Groups	Male Patients (a)	Female Patients (b)
13	Age 12	N/A	N/A
14	Age 13	N/A	N/A
15	Age 14	N/A	N/A
16	Age 15	N/A	N/A
17	Age 16	N/A	N/A
18	Age 17	N/A	N/A
19	Age 18	N/A	N/A
20	Age 19	N/A	N/A
21	Age 20	N/A	N/A
22	Age 21	N/A	N/A
23	Age 22	N/A	N/A
24	Age 23	N/A	N/A
25	Age 24	N/A	N/A
26	Ages 25–29	N/A	N/A
27	Ages 30–34	N/A	N/A
28	Ages 35–39	N/A	N/A
29	Ages 40–44	N/A	N/A
30	Ages 45–49	N/A	N/A
31	Ages 50–54	N/A	N/A
32	Ages 55–59	N/A	N/A
33	Ages 60–64	N/A	N/A
34	Ages 65–69	N/A	N/A
35	Ages 70–74	N/A	N/A
36	Ages 75–79	N/A	N/A
37	Ages 80–84	N/A	N/A
38	Age 85 and over	N/A	N/A
39	Total Patients (Sum Lines 1–38)	N/A	N/A

5.2.2.2 Logic for Table 3B

The report categorizes all patients who met the RPMS definition of a patient by **Hispanic** or **Latino ethnicity**, **race**, **linguistic barriers to care**, **sexual orientation** and **gender identity**. The report uses the logic described in Table 5-3 and Table 5-4.

Table 5-3: Map to Table 3B, Ethnicity Value (Demographic Characteristics)

Ethni	icities
Column Number	RPMS Ethnicity Value
Column a1-Mexican, Mexican American, Chicano/a	CHICANO MEXICAN MEXICAN AMERICAN MEXICAN AMERICAN INDIAN MEXICANO
Column a2–Puerto Rican	PUERTO RICAN
Column a3–Cuban	CUBAN
Column a4–Another Hispanic, Latino/a, or Spanish Origin	ANDALUSIAN ARGENTINEAN ASTURIAN BELEARIC ISLANDER BOLIVIAN CANAL ZONE CANARIAN CASTILLIAN CATALONIAN CHILEAN COLOMBIAN COSTA RICAN CRIOLLO DOMINICAN ECUADORIAN GALLEGO GUATEMALAN HONDURAN NICARAGUAN PANAMANIAN PARAGUAYAN PERUVIAN SAVADORIAN SPANISH BASQUE URUGUAYAN VALENCIAN

Ethnicities				
Column a5–Hispanic, Latino/a, Spanish Origin, Combined	H-Hispanic or Latino CENTRAL AMERICAN CENTRAL AMERICAN INDIAN HISPANIC OR LATINO LA RAZA LATIN AMERICAN SOUTH AMERICAN SOUTH AMERICAN INDIAN			
Column b–Not Hispanic, Latino/a, or	N–Not Hispanic or Latino -or-			
Spanish Origin	Ethnicity value is blank			
Column c–Unreported/Chose Not To	U–Unknown by Patient			
Disclose Ethnicity	D–Declined to Answer			

The patient's Race, Classification/Beneficiary, and Ethnicity values from RPMS Patient Registration are examined and are categorized by the logic shown in Table 5-4.

Table 5-4: Map to Table 3B, Ethnicity Value (Demographic Characteristics)

Ethnicities				
Column Number	RPMS Ethnicity Value			
Column a1–Mexican, Mexican American, Chicano/a	CHICANO MEXICAN MEXICAN AMERICAN MEXICAN AMERICAN INDIAN MEXICANO			
Column a2–Puerto Rican	PUERTO RICAN			
Column a3–Cuban	CUBAN			

Ethni	cities
Column a4—Another Hispanic, Latino/a, or Spanish Origin	ANDALUSIAN ARGENTINEAN ASTURIAN BELEARIC ISLANDER BOLIVIAN CANAL ZONE CANARIAN CASTILLIAN CATALONIAN CHILEAN COLOMBIAN COSTA RICAN CRIOLLO DOMINICAN ECUADORIAN GALLEGO GUATEMALAN HONDURAN NICARAGUAN PANAMANIAN PARAGUAYAN PERUVIAN SAVADORIAN SPANIARD SPANISH BASQUE URUGUAYAN VALENCIAN
Column a5–Hispanic, Latino/a, Spanish Origin, Combined	H-Hispanic or Latino CENTRAL AMERICAN CENTRAL AMERICAN INDIAN HISPANIC OR LATINO LA RAZA LATIN AMERICAN SOUTH AMERICAN INDIAN
Column b–Not Hispanic, Latino/a, or Spanish Origin	N–Not Hispanic or Latino -or- Ethnicity value is blank
Column c–Unreported/Chose Not To Disclose Ethnicity	U–Unknown by Patient D–Declined to Answer

1. **Table 5-4**: Unless otherwise noted, both the patient's [race or classification/beneficiary] and the [ethnicity] values are used to determine the patient's placement in the table.

2. **Line 12 of Table 3B** identifies the patients who have linguistic barriers to care and reports on the number of patients who are best served in a language other than English including those who are best served in sign language.

Note: RPMS does not collect data on those patients who are best served by or require sign language to communicate. The number reported on this line by the UDS software is an estimate based on the patient's primary language, preferred language, and the need for an interpreter.

3. Lines 13 through 19 of Table 3B identify the patients by sexual orientation, and lines 20 through 26 of Table 3B identify the patients by gender identity.

Note: When sexual orientation information is not collected, report the patient on **Table 3B** as **Unknown** on Line 18a. When gender identity information is not collected, report the patient on **Table 3B** as **Unknown** on Line 25a.¹¹

Table 5-5: Map to Table 3B, Ethnicity Value (Demographic Characteristics)

Ethnicities				
Column Number	RPMS Ethnicity Value			
Column a1–Mexican, Mexican American, Chicano/a	CHICANO MEXICAN MEXICAN AMERICAN MEXICAN AMERICAN INDIAN MEXICANO			
Column a2–Puerto Rican	PUERTO RICAN			
Column a3–Cuban	CUBAN			

¹¹ BPHC Uniform Data System Manual, 2024 Revision, pp. 33-34

Ethni	cities
Column a4—Another Hispanic, Latino/a, or Spanish Origin	ANDALUSIAN ARGENTINEAN ASTURIAN BELEARIC ISLANDER BOLIVIAN CANAL ZONE CANARIAN CASTILLIAN CATALONIAN CHILEAN COLOMBIAN COSTA RICAN CRIOLLO DOMINICAN ECUADORIAN GALLEGO GUATEMALAN HONDURAN NICARAGUAN PANAMANIAN PARAGUAYAN PERUVIAN SAVADORIAN SPANIARD SPANISH BASQUE URUGUAYAN VALENCIAN
Column a5–Hispanic, Latino/a, Spanish Origin, Combined	H-Hispanic or Latino CENTRAL AMERICAN CENTRAL AMERICAN INDIAN HISPANIC OR LATINO LA RAZA LATIN AMERICAN SOUTH AMERICAN SOUTH AMERICAN INDIAN
Column b–Not Hispanic, Latino/a, or Spanish Origin	N–Not Hispanic or Latino -or- Ethnicity value is blank
Column c–Unreported/Chose Not To Disclose Ethnicity	U–Unknown by Patient D–Declined to Answer

Table 5-6: Map to Table 3B, Race Value (Demographic Characteristics)

	Races
Row Number	RPMS Race Value
Line 1a-Asian Indian	ASIAN INDIAN
Line 1b-Chinese	CHINESE
Line 1c-Filipino	FILIPINO
Line 1d–Japanese	JAPANESE
Line 1e-Korean	KOREAN
Line 1f–Vietnamese	VIETNAMESE
Line 1g–Other Asian	A-Asian BANGLADESHI BHUTANESE BURMESE CAMBODIAN HMONG INDONESIAN LAOTIAN MALAYSIAN MALDIVIAN NEPALESE OKINAWAN PAKISTANI SINGAPOREAN SRI LANKAN TAIWANESE THAI
Line 2a–Native Hawaiian	H–Native Hawaiian or Other Pacific Islander NATIVE HAWAIIAN

	Races
Line 2b–Other Pacific Islander	5-Pacific Islander (old code) CAROLINIAN CHUUKESE FIJIAN IWO JIMAN KIRIBATI KOSRAEAN MARIANA ISLANDER MARSHALLESE MELANESIAN MICRONESIAN NEW HEBRIDES OTHER PACIFIC ISLANDER PALAUAN PAPUA NEW GUINEAN POHNPEIAN POLYNESIAN SAIPANESE SOLOMON ISLANDER TAHITIAN
Line 2b–Other Pacific Islander (Continued)	TOKELAUAN TONGAN YAPESE
Line 2c–Guamanian or Chamorro	CHAMORRO GUAMANIAN GUAMANIAN OR CHAMORRO
Line 3–Black/African American	B–Black or African American 2–Hispanic, Black ¹² 4–Black, Not of Hispanic Origin ¹³ AFRICAN AMERICAN BLACK
Line 4–American Indian/Alaska Native	3-American Indian or Alaska Native Z-American Indian or Alaska Native-Old (old code) -or- RPMS Classification/Beneficiary Value 01-Indian/Alaska Native

¹² This Race value does not require an Ethnicity value in order to determine the patient's ethnicity; rather, both the patient's race and ethnicity are determined from the Race value.

¹³ Ibid.

Races				
Line 5–White	W–White 1–Hispanic, White ¹⁴ 6–White, Not of Hispanic Origin ¹⁵			
Line 6–More Than One Race	N/A			
Line 7– Unreported/Chose Not To Disclose Race	U–Unknown by Patient O–Other D–Declined to Answer 7–Unknown -or- Race value is blank			

The RPMS printed report will emulate **BPHC UDS Table 4**, as shown in Figure 5-3.

DU UDS 2024 UDS No. 000001 Reporting Period: Jan (Population: All (both :	Indian/Alaskan l	n Dec 31, 2 Natives and LE 3B - CHARACTERIS	2024 1 Non 01) STICS	Run: Dec 15	Page 1 , 2024
PATIENTS BY RACE AND HIS	SPANIC, LATINO/	A, OR SPANI	SH ETHNIC	ITY	
	Yes Mexican, Mexican American, Chicano/a (a1)	Yes Puerto Rican (a2)	Yes Cuban (a3)	Yes Another Hispanic, Latino/a, or Spanish Origin (a4)	Spanish Origin,
la Asian Indian	1	0	0	0	0
1b Chinese	0	1	0	0	0
1c Filipino	0	0	1	0	0
1d Japanese	0	0	0	1	0
le Korean	1	0	0	0	1
1f Vietnamese	0	0	0	0	1
1g Other Asian	0	0	0	0	0
1 Total Asian (Sum L:	ines				

¹⁴ Ibid.

¹⁵ Ibid.

	1a+1b+1c+1d					
	+1e+1f+1g)	2	1	1	1	2
2a	Native Hawaiian	0	0	0	0	0
2b	Other Pacific Islander	1	0	0	0	0
2c	Guamanian or Chamorro	0	0	0	1	0
2d	Samoan	0	0	0	0	1
2	Total Native Hawaiian/Other Pacif: Islander (Sum Lines 2a+2b+2c+2d)	1	0	0	1	1
		Yes Mexican, Mexican American, Chicano/a (a1)	Yes Puerto Rican (a2)	Yes Cuban (a3)	Yes Another Hispanic, Latino/a, or Spanish Origin (a4)	Yes, Hispanic, Latino/a, Spanish Origin, Combined (a5)
3	Black/African American	1	0	0	1	1
	American Indian/ Alaska Native	0	0	0	1	8
5	White	0	0	0	0	3
6	More than one race	0	0	1	0	1
7	Unreported/ Chose not to disclose race	0	0	0	0	1
8	Total Patients (Sum of Lines 1 + 2 + 3 to 7)	4	1	2	4	17

IENT	S BY RACE AND HISPA	NIC, LATINO/A,	OR SPANISH	ETHNICITY	
		Total Hispanic, Latino/a, or Spanish Origin (a) (Sum Columns a1+ a2+a3+a4+a5)	Not Hispanic, Latino/a, or Spanish Origin (b)	Unreported /Chose Not to Disclose Ethnicity (c)	
la As	ian Indian	1	0	0	1
1b Ch	inese	1	0	0	1
1c Fi	lipino	1	0	0	1
1d Ja	panese	1	0	0	1
1e Ko	rean	2	0	0	2
1f Vi	etnamese	1	0	0	1
1g Ot	her Asian	0	1	0	1
	tal Asian (Sum Line +1b+1c+1d	S			
	e+1f+1g)	7	1	0	8
2a Na	tive Hawaiian	0	2	0	2
	her Pacific lander	1	1	0	2
	amanian or amorro	1	0	0	1
2d Sa	moan	1	0	0	1
Ha Is	tal Native waiian/Other Pacifi lander (Sum Lines +2b+2c+2d)	c 3	3	0	6
		Total Hispanic, Latino/a, or Spanish Origin (a) (Sum Columns a1+ a2+a3+a4+a5)	Not Hispanic, Latino/a, or Spanish Origin (b)	Unreported /Chose Not to Disclose Ethnicity (c)	Total (d) (Sum Columns a+b+c
	ack/African erican	3	0	0	3
	erican Indian/ aska Native	9	707	0	716

User Manual January 2025

5 White						
Table Tabl	5 W	hite	3	2	0	5
Chose not to disclose race 1 3 11 15 8 Total Patients (Sum of Lines 1 + 2 + 3 to 7) 28 719 11 758 Line PATIENTS BEST SERVED IN A LANGUAGE OTHER THAN ENGLISH (a) 12. Patients Best Served in a Language Other Than English 4 Line PATIENTS BY SEXUAL ORIENTATION (a) 13. Lesbian or Gay 10 14. Heterosexual (or straight) 711 15. Bisexual 5 16. Other 2 17. Don't know 7 18. Chose not to disclose 20 18a. Unknown 3 19. Total Patients (Sum of Lines 13 to 18a) 758 Line PATIENTS BY GENDER IDENTITY (a) 20. Male 425 21. Female 301 22. Transgender Man/Transgender Male/Transmasculine 5 23. Transgender Moman/Transgender Female/Transfeminine 3 24. Other 2 25. Chose not to disclose 15			2	3	0	5
State Total Patients Sum of Lines 1 28 719 11 758						
Sum of Lines 1 + 2 + 3 to 7)	d	isclose race	1	3	11	15
Line	(Sum of Lines 1 +	28	719	11	758
Line						
CTHER THAN ENGLISH					NUMBE	R
Other Than English	Line		ED IN A LANG	GUAGE	(a)	
Line PATIENTS BY SEXUAL ORIENTATION (a) 13. Lesbian or Gay 10 14. Heterosexual (or straight) 711 15. Bisexual 5 16. Other 2 17. Don't know 7 18. Chose not to disclose 20 18a. Unknown 3 19. Total Patients (Sum of Lines 13 to 18a) 758 Line PATIENTS BY GENDER IDENTITY (a) 20. Male 425 21. Female 301 22. Transgender Man/Transgender Male/Transmasculine 5 23. Transgender Woman/Transgender Female/Transfeminine 3 24. Other 2 25. Chose not to disclose 15	12.			guage		4
Line PATIENTS BY SEXUAL ORIENTATION (a) 13. Lesbian or Gay 14. Heterosexual (or straight) 711 15. Bisexual 5 16. Other 2 17. Don't know 7 18. Chose not to disclose 20 18a. Unknown 3 19. Total Patients (Sum of Lines 13 to 18a) 758 Line PATIENTS BY GENDER IDENTITY (a) 20. Male 425 21. Female 301 22. Transgender Man/Transgender Male/Transfeminine 3 24. Other 2 25. Chose not to disclose 15						
13. Lesbian or Gay 10 14. Heterosexual (or straight) 711 15. Bisexual 5 16. Other 2 17. Don't know 7 18. Chose not to disclose 20 18a. Unknown 3 19. Total Patients (Sum of Lines 13 to 18a) 758 Line PATIENTS BY GENDER IDENTITY (a) 20. Male 425 21. Female 301 22. Transgender Man/Transgender Male/Transmasculine 5 23. Transgender Woman/Transgender Female/Transfeminine 3 24. Other 2 25. Chose not to disclose 15					NUM	BER
14. Heterosexual (or straight) 711 15. Bisexual 5 16. Other 2 17. Don't know 7 18. Chose not to disclose 20 18a. Unknown 3 19. Total Patients (Sum of Lines 13 to 18a) 758 Line PATIENTS BY GENDER IDENTITY (a) 20. Male 425 21. Female 301 22. Transgender Man/Transgender Male/Transmasculine 5 23. Transgender Woman/Transgender Female/Transfeminine 3 24. Other 2 25. Chose not to disclose 15	Line	PATIENTS BY SEXUAL (ORIENTATION		(a)
15. Bisexual 5 16. Other 2 17. Don't know 7 18. Chose not to disclose 20 18a. Unknown 3 19. Total Patients (Sum of Lines 13 to 18a) 758 Line PATIENTS BY GENDER IDENTITY (a) 20. Male 425 21. Female 301 22. Transgender Man/Transgender Male/Transmasculine 5 23. Transgender Woman/Transgender Female/Transfeminine 3 24. Other 2 25. Chose not to disclose 15						
16. Other 2 17. Don't know 7 18. Chose not to disclose 20 18a. Unknown 3 19. Total Patients (Sum of Lines 13 to 18a) 758 Line PATIENTS BY GENDER IDENTITY (a) 20. Male 425 21. Female 301 22. Transgender Man/Transgender Male/Transmasculine 5 23. Transgender Woman/Transgender Female/Transfeminine 3 24. Other 2 25. Chose not to disclose 15			traight)			
17. Don't know 7						
18. Chose not to disclose 20 18a. Unknown 3 19. Total Patients (Sum of Lines 13 to 18a) 758 Line PATIENTS BY GENDER IDENTITY 20. Male 21. Female 22. Transgender Man/Transgender Male/Transmasculine 23. Transgender Woman/Transgender Female/Transfeminine 24. Other 25. Chose not to disclose 15						
18a. Unknown 19. Total Patients (Sum of Lines 13 to 18a) Total Patients (Sum of Lines 13 to 18a) NUMBER (a) 20. Male 21. Female 22. Transgender Man/Transgender Male/Transmasculine 23. Transgender Woman/Transgender Female/Transfeminine 24. Other 25. Chose not to disclose 15			200			
19. Total Patients (Sum of Lines 13 to 18a) Total Patients (Sum of Lines 13 to 18a) NUMBER (a) 20. Male 425 21. Female 22. Transgender Man/Transgender Male/Transmasculine 5 23. Transgender Woman/Transgender Female/Transfeminine 3 24. Other 25. Chose not to disclose 15						
(Sum of Lines 13 to 18a) To 18a) To 18a To						
Line PATIENTS BY GENDER IDENTITY (a) 20. Male 425 21. Female 301 22. Transgender Man/Transgender Male/Transmasculine 5 23. Transgender Woman/Transgender Female/Transfeminine 3 24. Other 2 25. Chose not to disclose 15			18a)		75	8
20. Male 425 21. Female 301 22. Transgender Man/Transgender Male/Transmasculine 5 23. Transgender Woman/Transgender Female/Transfeminine 3 24. Other 2 25. Chose not to disclose 15						
21. Female30122. Transgender Man/Transgender Male/Transmasculine523. Transgender Woman/Transgender Female/Transfeminine324. Other225. Chose not to disclose15			IDENTITY			
22. Transgender Man/Transgender Male/Transmasculine 5 23. Transgender Woman/Transgender Female/Transfeminine 3 24. Other 2 25. Chose not to disclose 15						
23. Transgender Woman/Transgender Female/Transfeminine 3 24. Other 2 25. Chose not to disclose 15						
24. Other 2 25. Chose not to disclose 15		_				
25. Chose not to disclose 15						

User Manual January 2025

Figure 5-3: Sample RPMS UDS Demographic Characteristics, page 1

Table 5-7: Example of BPHC UDS Table 3B Demographic Characteristics 16

Patier	nts by Race and H	lispanic. Lati	no/a, or S	panish Et	thnicity					
Line	Patients by Race	Yes, Mexican, Mexican American, Chicano/a (a1)	Yes, Puerto Rican (a2)	Yes, Cuban (a3)	Yes, Another Hispanic , Latino/a, or Spanish Origin (a4)	Yes, Hispanic, Latino/a, Spanish Origin, Combine d (a5)	Total Hispanic, Latino/a, or Spanish Origin (a) (Sum Columns a1 + a2 + a3 + a4 + a5)	Not Hispanic, Latino/a, or Spanish Origin (b)	Unreported/ Chose Not To Disclose Ethnicity (c)	Total (d) (Sum Columns a + b + c)
1a	Asian Indian	N/A	N/A	N/A	N/A	N/A	N/A	N/A	N/A	N/A
1b	Chinese	N/A	N/A	N/A	N/A	N/A	N/A	N/A	N/A	N/A
1c	Filipino	N/A	N/A	N/A	N/A	N/A	N/A	N/A	N/A	N/A
1d	Japanese	N/A	N/A	N/A	N/A	N/A	N/A	N/A	N/A	N/A
1e	Korean	N/A	N/A	N/A	N/A	N/A	N/A	N/A	N/A	N/A
1f	Vietnamese	N/A	N/A	N/A	N/A	N/A	N/A	N/A	N/A	N/A
1g	Other Asian	N/A	N/A	N/A	N/A	N/A	N/A	N/A	N/A	N/A
1	Total Asian (Sum Lines 1a+1b+1c+1d+ 1e+1f+1g)	N/A	N/A	N/A	N/A	N/A	N/A	N/A	N/A	N/A
2a	Native Hawaiian	N/A	N/A	N/A	N/A	N/A	N/A	N/A	N/A	N/A
2b	Other Pacific Islander	N/A	N/A	N/A	N/A	N/A	N/A	N/A	N/A	N/A
2c	Guamanian or Chamorro	N/A	N/A	N/A	N/A	N/A	N/A	N/A	N/A	N/A

¹⁶ BPHC Uniform Data System Manual, 2024 Revision, Table 3B, pp. 39-40.

Patie	ents by Race and F	lispanic. L	atino/a, or	Spanish	Ethnicity					
2d	Samoan	N/A	N/A	N/A	N/A	N/A	N/A	N/A	N/A	N/A
2	Total Native Hawaiian/Other Pacific Islander (Sum Lines 2a+2b+2c+2d)	N/A	N/A	N/A	N/A	N/A	N/A	N/A	N/A	N/A
3	Black/African American	N/A	N/A	N/A	N/A	N/A	N/A	N/A	N/A	N/A
4	American Indian/Alaska Native	N/A	N/A	N/A	N/A	N/A	N/A	N/A	N/A	N/A
5	White	N/A	N/A	N/A	N/A	N/A	N/A	N/A	N/A	N/A
6	More than one race	N/A	N/A	N/A	N/A	N/A	N/A	N/A	N/A	N/A
7	Unreported / Chose not to disclose race	N/A	N/A	N/A	N/A	N/A	N/A	N/A	N/A	N/A
8	Total Patients (Sum Lines 1 + 2 + 3 to 7)	N/A	N/A	N/A	N/A	N/A	N/A	N/A	N/A	N/A

Table 5-8: Patients by Linguistic Barriers to Care

Line	Patients Best Served in a Language Other Than English	Number (a)
12	Patients Best Served in a Language Other Than English	N/A

Table 5-9: Patients by Sexual Orientation

Line	Patients by Sexual Orientation	Number (a)
13	Lesbian or Gay	N/A
14	Heterosexual (or straight)	N/A
15	Bisexual	N/A
16	Other	N/A
17	Don't know	N/A
18	Chose not to disclose	N/A
18a	Unknown	N/A
19	Total Patients (Sum Lines 13 to 18a)	N/A

Table 5-10: Patients by Gender Orientation

Line	Patients by Gender Identity	Number (a)
20	Male	N/A
21	Female	N/A
22	Transgender Man/Transgender Male/Transmasculine	N/A
23	Transgender Woman/Transgender Female/Transfeminine	N/A
24	Other	N/A
25	Chose not to disclose	N/A
25a	Unknown	N/A
26	Total Patients (Sum Lines 20 to 25a)	N/A

5.2.3 Table 4 Selected Patient Characteristics

Table 4, **Selected Patient Characteristics**, provides descriptive data on selected characteristics of health center patients.

Notes: Cross Table Check:

ZIP Code Table, Column B must equal Table 4, Line 7, Column A + Column B.

ZIP Code Table, Column C must equal Table 4, Line 8 + 10, Column A + Column B.

ZIP Code Table, Column D must equal Table 4, Line 9, Column A + Column B.

ZIP Code Table, Column E must equal Table 4, Line 11, Column A + Column B.

The sum of Table 3A, Line 39, Column A + B (total patients by age and gender) must equal Table 4, Line 6 (total patients by income) and Table 4 Line 12, Column A + B (total patients by medical insurance status).

Table 3B, Line 8 Column D (total patients by race and Hispanic or Latino/a ethnicity) must equal Table 4, Line 6 (total patients by income) and Table 4 Line 12, Column A + B (total patients by medical insurance status).

The sum of Table 3A, Lines 1-18, Column A + B (total patients age 0–17 years) must equal Table 4, Line 12, Column A (total patients age 0–17 years).

The sum of Table 3A, Lines 19-38, Column A + B (total patients age 18 and older) must equal Table 4, Line 12, Column B (total patients age 18 and older).

The sum of Table 3A, Line 39, Column A + B (total patients by age and gender) must equal Table 4, Line 12 Column A + B (total patients by insurance status).

Therefore, patients whose gender (sex assigned at birth) is **Unknown** are not included in the counts.

5.2.3.1 Logic for Table 4

RPMS UDS reviews every visit (see Section 4.2.2) for patients who meet the RPMS UDS definition of a patient.

Income as a percent of poverty level (Lines 1-6)

This portion of the table reports the number of patients with an income as a percent of poverty level. BPHC defines income in ranges relative to the Federal poverty guidelines (e.g., less than [<] 100 percent of the Federal poverty level). In determining a patient's income relative to the poverty level, health centers should use official poverty guidelines defined and revised annually. The official Poverty Guidelines are published in the Federal Register during the first quarter of each year (http://aspe.hhs.gov/poverty/). As a rule, family income is used, except for minorconsent services; children will always be classified in terms of their parent's income.

RPMS UDS can produce a completed report containing the number of patients with income as a percent of poverty level for Lines 1–6.

Principal Third Party Insurance Source (Lines 7–12)

This portion of the table provides data on patients by principal source of insurance for primary medical care services. BPHC defines principal insurance as the primary health insurance the patient had at the time of their last visit regardless of whether or not that insurance was billed for or paid for the visit. (Other forms of insurance, such as dental or vision coverage, are not reported.)

- Patients are divided into two age groups, (Column A) 0–17 and (Column B) age 18+.
- Primary patient medical insurance is divided into seven types as follows:
 - Uninsured (Line 7): This line lists those patients who do not have medical insurance.
 - Medicaid (Line 8a, 8b, and 8).
 - CHIP (Line 8b or 10b).
 - Dually eligible (Line 9a): This line is a subset of line nine and lists those
 patients who are eligible for Medicare and Medicaid without MediGap
 insurance.
 - Medicare (Line 9): Patients who have both Medicare and Medicaid (but not those with MediGap insurance) will also be reported on line 9a.
 - Other Public Insurance (Line 10a).
 - Other Public (CHIP) (Line 10b).
 - Private Insurance (Line 11).

RPMS UDS can produce a completed report containing the number of patients with income as a percent of poverty level for Lines 7–12.

Managed Care Utilization (Lines 13a-13c)

This section on **Managed Care Utilization** is to report patient **Member Months** in managed care plans. Because there currently is no current method within RPMS for identifying **Managed Care** program patients, this section of the table will not be calculated.

Characteristics of Targeted Special Populations (Lines 14–26)

This section on characteristics asks for a count of patients from targeted special populations. There are six characteristic categories defined by BPHC, which are described in the following bullets. Health Centers are required to report on Line 16 the total number of patients seen during the reporting period who were either migratory or seasonal agricultural workers or their dependents (See definitions that follow). Only **Section 330(g) Migrant Health Center** grantees provide separate totals for migratory and for seasonal agricultural workers on Lines 14 and 15. For Section 330(g) grantees, Lines 14 + 15 = Line 16.

• Migratory Agricultural Workers and Their Dependents (Line 14). Defined by Section 330(g) of the Public Health Service Act, a migrant agricultural worker is an individual whose principal employment is in agriculture on a seasonal basis (as opposed to year-round employment) and who establishes a temporary home for the purposes of such employment. Migrant agricultural workers are usually hired laborers who are paid piecework, hourly, or daily wages. The definition includes those individuals who have had such work as their principal employment within the past 24 months of their last visit as well as their dependent family members who have also used the center. The dependent family members may or may not move with the worker or establish a temporary home. Note that agricultural workers who leave a community to work elsewhere are classified as migratory workers in their home community as are those who migrate to a community to work there.

Note: Aged and Disabled Former Agricultural Workers: As defined in Section 330 (g)(1)(B), aged and disabled former agricultural workers are individuals who have previously been migratory agricultural workers but who no longer work in agriculture because of age or disability. These individuals and family members of such individuals are included in Line 14.

Seasonal Agricultural Workers and Their Dependents (Line 15). Seasonal agricultural workers are individuals whose principal employment is in agriculture on a seasonal basis (e.g., picking fruit during the limited months of a picking season) and who do not establish a temporary home for purposes of employment. Seasonal agricultural workers are usually hired laborers who are paid piecework, hourly, or daily wages. The definition includes those individuals who have been so employed within the past 24 months of their last visit and their dependent family members who have also used the center. The dependent family members may or may not move with the worker or establish a temporary home. Note that agricultural workers who leave a community to work elsewhere are just as eligible to be classified as migrants in their home community as are those who migrate to a community to work there.

For both categories of workers, agriculture is defined as farming in all its branches, including:

- Cultivation and tillage of the soil;
- The production, cultivation, growing and harvesting of any commodity grown on, in, or as an adjunct to or part of a commodity grown in or on, the land; and
- Any practice (including preparation and processing for market and delivery to storage or to market or to carriers for transportation to market) performed by a farmer or on a farm incident to or in conjunction with an activity describes in clause (ii).

Persons employed in aquaculture, lumbering, poultry processing, cattle ranching, tourism, and all other non-farm-related seasonal work are not included.

- **Homeless (Lines 17–23).** Defined as patients who lack housing (without regard to whether the individual is a member of a family), including individuals whose primary residence during the night is a supervised public or private facility that provides temporary living accommodations, and patients who reside in transitional housing or permanent supportive housing. BPHC defines patients experiencing homelessness in the following categories¹⁷.
 - Shelter
 - Transitional Housing
 - Doubled Up
 - Street
 - Permanent Supportive Housing
 - Other
 - Unknown

¹⁷ BPHC Uniform Data System Manual, 2024 Revision, pp. 47-48.

• School-Based Health Center Patients (Line 24). A school-based health center is a health center located on or near school grounds, including pre-school, kindergarten, and primary through secondary schools, that provides on-site comprehensive preventive and primary health services. BPHC requires these programs to have a clinic code of 22.

Note: Includes patients of an approved, in-scope school-based clinic—regardless of whether special funding was ever obtained for that clinic.

• Veterans (Line 25). Veterans are defined as patients served who have been discharged from the uniformed services of the United States.

RPMS UDS can produce a completed report containing the number of patients with a special population characteristic.

• Total Patients Served at a Health Center Located in or Immediately Accessible to a Public Housing Site (Line 26). Public housing means agency-developed, owned, or assisted low-income housing, including mixed finance projects, but excludes housing units with no public housing agency support other than section 8 housing vouchers.

All health centers should report on public housing patients, consistent with the reporting practice for other statutorily required special populations. Patients should be counted as residents of public housing if they are served at health center sites that meet the statutory **Public Housing Primary Care (PHPC)** definition (located in or adjacent to public housing) regardless of whether the health center site receives PHPC funding.

Note: Public Housing information is not currently captured in RPMS. Therefore, this line will be included in Table 4 for context only and will be left blank (uncalculated).

The RPMS printed report will emulate **BPHC UDS Table 4**, as shown in Table 5-11 through Table 5-14.

```
DU UDS 2024 DEMO INDIAN HOSPITAL Page 1
UDS No. 000001 Date Run: Dec 15, 2024
Reporting Period: Jan 01, 2024 through Dec 31, 2024
Population: All (both Indian/Alaskan Natives and Non 01)

TABLE 4 - SELECTED PATIENT CHARACTERISTICS

Line Income as Percent of Poverty Guideline Number of Patients
(a)

1. 100% and below 48
```

2.	101 - 150%		9
3.	151 - 200%		2
4.	Over 200%		7
5.	Unknown		4,822
6.	TOTAL (SUM OF LINE	S 1 - 5)	4,888
Line	Primary Third-Party Medical Insurance	0-17 Years Old (a)	18 and Older (b)
7.	None/Uninsured	414	1,260
8a.	Medicaid (Title XIX)	954	658
8b.	CHIP Medicaid	0	0
8.	TOTAL MEDICAID (LINE 8a + 8b)	954	658
9a.	Dually Eligible (Medicare and Medicaid)	2	1
9.	MEDICARE (inclusive of dually eligiberate and other Title XVIII beneficiaries)		392
10a.	Other Public Insurance Non-CHIP (specify:)	1	10
10b.	Other Public Insurance CHIP	0	0
10.	Total Public Insurance (Line 10a + 10b)	1	10
11.	Private Insurance	227	959
12.	TOTAL (Sum of Lines 7+8+9+10+11)	1,609	3,279

Figure 5-4: Sample RPMS UDS Table 4, page 1

```
UDS 2024
                         DEMO INDIAN HOSPITAL
                                                                 Page 2
UDS No. 000001
                                                    Date Run: Dec 15, 2024
Reporting Period: Jan 01, 2024 through Dec 31, 2024
Population: All (both Indian/Alaskan Natives and Non 01)
                  TABLE 4 - SELECTED PATIENT CHARACTERISTICS
                                                Other
                                                Public
Line Managed Care Utilization
                                                Including
                             Medicaid Medicare Non- Private
                                                                   TOTAL
                                                Medicaid
                                                CHIP
                               (a)
                                         (b)
                                                            (d)
                                                                     (e)
                                                (C)
  13a. Capitated Member
       Months
```

13b.	Fee-for-service Member Months			
13c.	Total Member Months			
	(Sum of Lines 13a +	13b)		
Line	Special Populations			Number of Patients (a)
14.	Migratory	(330g awardees or	nly)	2
15.	Seasonal	(330g awardees or	nly)	1
16.	Total Agricultural	Workers or Their Fa	amily Members	
	(All health centers	report this line)		3
17.	Homeless Shelter	(330h awardees or	mly)	1
18.	Transitional	(330h awardees or	mly)	1
19.	Doubling Up	(330h awardees or	nly)	2
20.	Street	(330h awardees or	nly)	3
21.	Other	(330h awardees or	nly)	3
21a.	Permanent Supportiv	e Housing (330h awa	ardees only)	0
22.	Unknown	(330h awardees or	nly)	1
23.	Total Homeless this line)	(All health centers	s report	11

Figure 5-5: Sample RPMS UDS Table 4, page 2

-	UDS 2024	DEMO INDIAN HOSPITA		Page 3 Dec 15, 2024				
Report	ing Period: Jan	01, 2024 through Dec 31,	2024	Dec 13, 2024				
горита	Population: All (both Indian/Alaskan Natives and Non 01)							
	TABLI	E 4 - SELECTED PATIENT (HARACTERISTICS					
			·					
24.		ased Service Site Patier enters report this line)	ts	13				
25.	Total Veterans	(All health centers rep	ort this line)	158				
26.	Total Patients Se	erved at a Health Center	Located in or					
	-	ssible to a Public Housi enters report this line)	ng Site	0				

Figure 5-6: Sample RPMS UDS Table 4, page 3

Table 5-11: Example of BPHC UDS Table 4, Selected Patient Characteristics 18 – Income as Percent of Poverty Guideline

Line	Characteristic: Income as Percent of Poverty Guideline	Number of Patients (a)
1	100% and below	N/A
2	101–150%	N/A
3	151–200%	N/A
4	Over 200%	N/A
5	Unknown	N/A
6	TOTAL (SUM OF LINES 1-5)	N/A

Table 5-12: Example of BPHC UDS Table 4, Selected Patient Characteristics—**Principal Third Party Medical Insurance**

Line	Characteristic: Primary Third Party Medical Insurance	Number of Patients 0-17 Years Old (a)	Number of Patients 18 and Older (b)
7	None/ Uninsured	N/A	N/A
8a	Medicaid (Title XIX)	N/A	N/A
8b	CHIP Medicaid	N/A	N/A
8	Total Medicaid (Line 8a + 8b)	N/A	N/A
9a	Dually Eligible (Medicare and Medicaid) (This is a subset of line 9)	N/A	N/A
9	Medicare (Inclusive of dually eligible and other Title XVIII beneficiaries)	N/A	N/A
10a	Other Public Insurance Non-CHIP (specify:)	N/A	N/A
10b	Other Public Insurance CHIP	N/A	N/A
10	Total Public Insurance (Line 10a + 10b)	N/A	N/A
11	Private Insurance	N/A	N/A
12	TOTAL (Sum of Lines 7 + 8 + 9 + 10 + 11)	N/A	N/A

¹⁸ BPHC Uniform Data System Manual, 2024 Revision, Table 4, pp. 53-54

Table 5-13: Example of BPHC UDS Table 4, Selected Patient Characteristics-Managed Care Utilization

Line	Managed Care Utilization	Medicaid (a)	Medicare (b)	Other Public Including Non- Medicaid CHIP (c)	Private (d)	Total (e)
13a	Capitated Member Months	N/A	N/A	N/A	N/A	N/A
13b	Fee-for-service Member Months	N/A	N/A	N/A	N/A	N/A
13c	Total Member Months (Sum of Lines 13a + 13b)	N/A	N/A	N/A	N/A	N/A

Table 5-14: Example of BPHC UDS Table 4, Selected Patient Characteristics-Special Populations

Line	Special Populations	Number of Patients (a)
14	Migratory (330g awardees only)	N/A
15	Seasonal (330g awardees only)	N/A
16	Total Agricultural Workers or Their Family Members (All health centers report this line)	N/A
17	Homeless Shelter (330h awardees only)	N/A
18	Transitional (330h awardees only)	N/A
19	Doubling Up (330h awardees only)	N/A
20	Street (330h awardees only)	N/A
21	Other (330h awardees only)	N/A
21a	Permanent Supportive Housing (330h awardees only)	N/A
22	Unknown (330h awardees only)	N/A
23	Total Homeless (All health centers report this line)	N/A
24	Total School-Based Service Site Patients (All health centers report this line)	N/A
25	Total Veterans (All health centers report this line)	N/A
26	Total Patients Served at a Health Center Located In or Immediately Accessible to a Public Housing Site (All health centers report this line)	N/A

5.2.4 Table 5 Staffing and Utilization

Table 5 Staffing and Utilization provides a profile of health center staff, characterizing staff by type (Column A), by number of visits provided (Column B), number of virtual visits provided (Column B2) and the number of patients served (Column C).

Column C is designed to report the number of unduplicated patients by category: Medical, Dental, Mental health, Substance use disorder, Vision, Other professional, Enabling. "The patient count will often involve duplication across service categories...though it is always unduplicated within service categories.... The major staffing service categories on Table 5 are consistent with cost categories used for financial reporting and provide adequate detail on personnel categories for program planning and evaluation purposes." ¹⁹

BPHC defines different types of provider and facility staff for each of the seven major staff service categories. For example, Medical Care Services includes physicians, nurse practitioners, physician assistants, nurses, certified nurse midwives, laboratory and X-ray personnel and other medical personnel. See Appendix B for more detailed definitions.

RPMS UDS can produce a completed report containing Columns B, B2 and C (Clinic Visits, Virtual Visits and Patients). Column A (Staff) must be derived manually; an RPMS Staff List report can be produced to assist sites.

The **Selected Service Details** addendum is divided into two service categories: **Mental Health** and **Substance Use Disorders**. **Columns B** and **B2** represent visits where "the service in whole or in part included treatment for mental health (on Lines 20a01 through 20a04) or substance use disorder services (on Lines 21a through 21h)."²⁰

Table 5-15: Example of BHPC UDS Table 5, Staffing and Utilization²¹

Line	Personnel by Major Service Category	FTEs (a)	Clinic Visits (b)	Virtual Visits (b2)	Patients (c)
1	Family Physicians	N/A	N/A	N/A	N/A
2	General Practitioners	N/A	N/A	N/A	N/A
3	Internists	N/A	N/A	N/A	N/A
4	Obstetrician/Gynecologists	N/A	N/A	N/A	N/A
5	Pediatricians	N/A	N/A	N/A	N/A
7	Other Specialty Physicians	N/A	N/A	N/A	N/A
8	Total Physicians (Lines 1–7)	N/A	N/A	N/A	N/A

¹⁹ BPHC Uniform Data System Manual, 2024 Revision, *Instructions for Table 5*, p. 55.

²⁰ BPHC Uniform Data System Manual, 2024 Revision, *Instructions for Table 5, Selected Service Details Addendum*, p. 69.

²¹ BPHC Uniform Data System Manual, 2024 Revision, Table 5, pp. 74-75.

Line	Personnel by Major Service Category	FTEs (a)	Clinic Visits (b)	Virtual Visits (b2)	Patients (c)
9a	Nurse Practitioners	N/A	N/A	N/A	N/A
9b	Physician Assistants	N/A	N/A	N/A	
10	Certified Nurse Midwives	N/A	N/A	N/A	N/A
10a	Total NPs, PAs, and CNMs (Lines 9a–10)	N/A	N/A	N/A	N/A
11	Nurses	N/A	N/A	N/A	N/A
12	Other Medical Personnel	N/A	N/A	N/A	N/A
13	Laboratory Personnel	N/A	N/A	N/A	N/A
14	X-ray Personnel	N/A	N/A	N/A	N/A
15	Total Medical (Lines 8 + 10a through 14)	N/A	N/A	N/A	N/A
16	Dentists	N/A	N/A	N/A	N/A
17	Dental Hygienists	N/A	N/A	N/A	N/A
17a	Dental Therapists	N/A	N/A	N/A	N/A
18	Other Dental Personnel	N/A	N/A	N/A	N/A
19	Total Dental Services (Lines 16–18)	N/A	N/A	N/A	N/A
20a	Psychiatrists	N/A	N/A	N/A	N/A
20a1	Licensed Clinical Psychologists	N/A	N/A	N/A	N/A
20a2	Licensed Clinical Social Workers	N/A	N/A	N/A	N/A
20b	Other Licensed Mental Health Providers	N/A	N/A	N/A	N/A
20c	Other Mental Health Personnel	N/A	N/A	N/A	N/A
20	Total Mental Health (Lines 20a–c)	N/A	N/A	N/A	N/A
21	Substance Use Disorder Services	N/A	N/A	N/A	N/A
22	Other Professional Services (specify)	N/A	N/A	N/A	N/A
22a	Ophthalmologists	N/A	N/A	N/A	N/A
22b	Optometrists	N/A	N/A	N/A	N/A
22c	Other Vision Care Personnel	N/A	N/A	N/A	N/A
22d	Total Vision Services (Lines 22a-c)	N/A	N/A	N/A	N/A
23a	Pharmacists	N/A	N/A	N/A	N/A
23b	Clinical Pharmacists	N/A	N/A	N/A	N/A

Line	Personnel by Major Service Category	FTEs (a)	Clinic Visits (b)	Virtual Visits (b2)	Patients (c)
23c	Pharmacy Technicians	N/A	N/A	N/A	N/A
23d	Other Pharmacy Personnel	N/A	N/A	N/A	N/A
23	Pharmacy Personnel (Lines 23a-d)	N/A	N/A	N/A	N/A
24	Case Managers	N/A	N/A	N/A	N/A
25	Health Education Specialists	N/A	N/A	N/A	N/A
26	Outreach Workers	N/A	N/A	N/A	N/A
27	Transportation Personnel	N/A	N/A	N/A	N/A
27a	Eligibility Assistance Workers	N/A	N/A	N/A	N/A
27b	Interpretation Personnel	N/A	N/A	N/A	N/A
27c	Community Health Workers	N/A	N/A	N/A	N/A
28	Other Enabling Services (specify)	N/A	N/A	N/A	N/A
29	Total Enabling Services (Lines 24–28)	N/A	N/A	N/A	N/A
29a	Other Programs and Services (specify)	N/A	N/A	N/A	N/A
29b	Quality Improvement Personnel	N/A	N/A	N/A	N/A
30a	Management and Support Personnel	N/A	N/A	N/A	N/A
30b	Fiscal and Billing Personnel	N/A	N/A	N/A	N/A
30c	IT Personnel	N/A	N/A	N/A	N/A
31	Facility Personnel	N/A	N/A	N/A	N/A
32	Patient Support Personnel	N/A	N/A	N/A	N/A
33	Total Facility and Non-Clinical Support Personnel (Lines 30a - 32)	N/A	N/A	N/A	N/A
34	Grand Total (Lines 15 + 19 + 20 + 21 + 22d + 22 + 23 + 29 + 29a + 29b + 33)	N/A	N/A	N/A	N/A

Table 5-16: Example of BHPC UDS Table 5, Selected Service Detail Addendum, Mental Health Service Detail 22

Line	Personnel by Major Service Category: Mental Health Service Detail	Personnel (a)	Clinic Visits (b)	Virtual Visits (b2)	Patients (c)
20a01	Physicians (other than Psychiatrists)	N/A	N/A	N/A	N/A
20a02	Nurse Practitioners	N/A	N/A	N/A	N/A
20a03	Physician Assistants	N/A	N/A	N/A	N/A
20a04	Clinical Nurse Midwives	N/A	N/A	N/A	N/A

Table 5-17: Example of BHPC UDS Table 5, Selected Service Detail Addendum, Substance Use Disorder Detail ²³

Line	Personnel by Major Service Category: Substance Use Disorder Detail	Personnel (a)	Clinic Visits (b)	Virtual Visits (b2)	Patients (c)
21a	Physicians (other than Psychiatrists)	N/A	N/A	N/A	N/A
21b	Nurse Practitioners (Medical)	N/A	N/A	N/A	N/A
21c	Physician Assistants	N/A	N/A	N/A	N/A
21d	Clinical Nurse Midwives	N/A	N/A	N/A	N/A
21e	Psychiatrists	N/A	N/A	N/A	N/A
21f	Licensed Clinical Psychologists	N/A	N/A	N/A	N/A
21g	Licensed Clinical Social Workers	N/A	N/A	N/A	N/A
21h	Other Licensed Mental Health Providers	N/A	N/A	N/A	N/A

5.2.4.1 ST Staffing List (Column A)

Table 5, Column A reports all facility staff in terms of FTEs.

RPMS cannot provide this information directly. However, a **Staff List** can be produced from RPMS that categorizes all staff by their **Provider Code**. Sites can use the **Staff List** for the following:

 To review assigned provider codes to ensure that all providers are coded correctly; and

²² BPHC Uniform Data System Manual, 2024 Revision, Table 5, p. 76.

²³ BPHC Uniform Data System Manual, 2024 Revision, Table 5, p. 76.

• To manually calculate the FTE for each active staff listed.

This option lists all providers with whom patients had visits and the provider was noted as the primary provider in RPMS. **RPMS UDS** software has mapped the RPMS provider discipline codes to the BPHC UDS definitions (see Appendix C). Any staff members with associated provider discipline codes that are not included in the BPHC service categories are identified at the bottom of the report as **Unidentified Provider Category**. The system does not count visits with unmapped provider discipline codes toward visits or patients for **Table 5 Column B** or **C**.

In Figure 5-7, the provider listed in line 35 is currently categorized as **Provider Code 15 Other**. This provider should be re-coded to **Code 22 Nurse Assistant**.

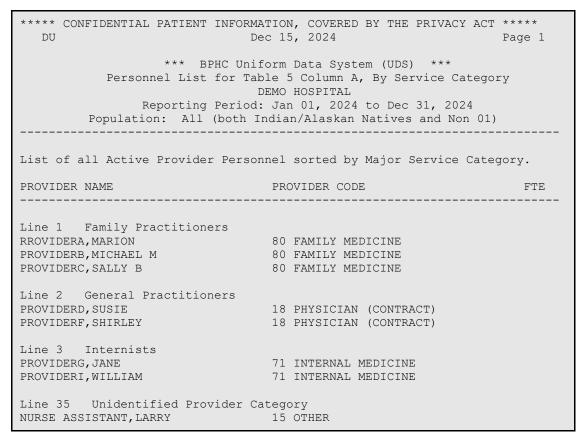


Figure 5-7: Sample Staff List by BPHC Categories

5.2.4.2 Table 5 Staffing and Utilization (Columns B and C)

Columns B, B2, and C document the number of visits provided, and patients served, as categorized by BPHC service categories. There are seven major service categories

and the limits for Column B (Clinic Visits) and Column B2 (Virtual Visits) as defined by BPHC:24

- Medical Services (Line 15). A patient may have one medical visit per day (e.g., visit with a physician, nurse practitioner, physician's assistant, certified nurse midwife, or nurse).
- **Dental Services (Line 19).** A patient may have one dental service visit per day (visit with a dentist or hygienist).
- Mental Health Services (Line 20). A patient may have one mental service visit per day (e.g., visit with a psychiatrist, psychologist, or medical social worker).
- Substance Use Disorder Services (Line 21). A patient may have one substance use disorder service visit per day (e.g., visit with an alcoholism/substance use disorder specialist, family therapist, or mental health).
- Vision Services (Line 22d). A patient may have one eye exam/vision service visit per day (e.g., visit with an ophthalmologist, eye care specialist, optometrist, contract optometrist, optometric assistant or optometry student).
- Other Professional Services (Line 22). A patient may have one other health visit for each type of other health provider (e.g., visit with a nutritionist and a visit with a podiatrist and a visit with a speech therapist, all on the same day as long as the person providing the services is not the same provider).
- Enabling Services (Line 29). A patient may have one enabling service visit per day for each type of enabling service provider (e.g., visit with a case manager and a visit with a family planning counselor, both on the same day as long as the person providing the services is not the same provider).

The *BPHC UDS Manual* defines visits as documented face-to-face (clinic visit) or virtual/telemedicine (virtual visit) "encounter between a patient and a licensed or credentialed provider who exercises their independent professional judgment in the provision of services to the patient."²⁵ The blocked-out areas in **Columns B** and **B2** (see Table 5-15) indicate staff categories whose visits are *not* counted.

The system does not count visits with primary providers whose RPMS provider code cannot be mapped to the **BPHC UDS** provider service categories toward **Column B**. You can produce a detailed list of visits with uncategorized providers by running **List UCP** from the **List** menu option within the **Manager Utilities** (MU/LST/LST1/UCP) (see Section 6.2).

²⁴ BPHC Uniform Data System Manual, 2024 Revision, p. 68.

²⁵ BPHC Uniform Data System Manual, 2024 Revision, p. 63.

Column C displays the unduplicated number of patients who received the visits displayed in **Column B**. A patient is defined as "an individual who has at least one countable visit during the calendar year."²⁶ (Section 4.2 discusses definitions and logic in more detail.)

For Table 5, the system counts patients for each of the seven separate service categories shown on the previous page. An individual can be counted only once as a patient for each service, even if he/she has multiple visits.

Table 5 Logic

RPMS UDS reviews every visit (see Section 4.2.2) for patients who meet the RPMS UDS definition of a patient. Based on the **PRIMARY PROVIDER** discipline code, the visit is tabled according to the RPMS UDS to **BPHC UDS** mapping logic (see Appendix C). For example, a visit with **Primary Provider Code 70 Cardiologist** is counted toward **Line 7 Other Specialty Physicians**. If the primary provider discipline code does not fit into any of the BPHC categories, a separate line at the bottom of the report is listed with the number of visits that did not map to a category. The RPMS printed report will emulate **BPHC UDS Table 5**, as shown in Table 5-15.

²⁶ BPHC Uniform Data System Manual, 2024 Revision, p. 68.

UDS No	UDS 2024 DEMO INDIAN HOSPI 0. 000001	TAL	Date Ru:	n: Dec 15	Page 1 . 2024
Repor	ting Period: Jan 01, 2024 through Dec 3			n. Dec 13	, 2021
Popula	ation: All (both Indian/Alaskan Natives	and No	n 01)		
	TABLE 5-STAFFING AND U	JTILIZAT	ION		
		FTEs	CLINIC VISITS	VIRTUAL VISITS	PATIENTS
Line	Personnel by Major Service Category	(a)	(b)	(b2)	(c)
1. 1	Family Physicians		3	0	*****
2.	General Practitioners		1,233	10	*****
3.	Internists		0	0	*****
4.	Obstetrician/Gynecologists		122	0	*****
5.	Pediatricians		0	0	*****
7.	Other Specialty Physicians		3	1	*****
8.	Total Physicians (Lines 1 - 7)		1,361	11	*****
9a.	Nurse Practitioners		2	0	*****
9b.	Physician Assistants		2	1	*****
10.	Certified Nurse Midwives		1	0	*****
10a.	Total NPs, PAs, CNMs (Lines 9a - 10)		5	1	*****
11.	Nurses		3	0	*****
12.	Other Medical Personnel		*****	*****	*****
13.	Laboratory Personnel		*****	*****	*****
14.	X-Ray Personnel		*****	*****	*****
15.	Total Medical Care Services (Lines 8+10a through 14)		1,369	12	686
16.	Dentists		, 1	0	*****
17.	Dental Hygienists		0	0	*****
17a.	Dental Therapists		0	0	*****
18.	Other Dental Personnel		*****	*****	*****

Figure 5-8: Sample RPMS UDS Table 5, page 1

```
DU UDS 2024 DEMO INDIAN HOSPITAL Page 2
UDS No. 000001 Date Run: Dec 15, 2024
Reporting Period: Jan 01, 2024 through Dec 31, 2024
Population: All (both Indian/Alaskan Natives and Non 01)
```

	TABLE 5-STAFFING AND U	TILIZA	TION		
Line	Personnel by Major Service Category	FTEs	CLINIC VISITS (b)	VISITS	PATIENTS
19.	Total Dental Services (Lines 16 - 18)		1	0	1
20a.	Psychiatrists		2	0	*****
20a1.	Licensed Clinical Psychologists		44	0	*****
20a2.	Licensed Clinical Social Workers		2	0	*****
20b.	Other Licensed Mental Health Providers		5	0	*****
20c.	Other Mental Health Personnel		0	0	*****
20.	Total Mental Health Services (Lines 20a-c)		53	0	44
21.	Substance Use Disorder Services		7	2	9
22.	Other professional services (specify)		5	0	5
22a.	Ophthalmologists		0	0	*****
22b.	Optometrists		1	0	*****
22c.	Other Vision Care Personnel		*****	*****	*****
22d.	Total Vision Services (Lines 22a-c)		1	0	1
23a.	Pharmacists		*****	*****	*****
23b.	Clinical Pharmacists		*****	*****	*****
23c.	Pharmacy Technicians		*****	*****	*****
23d.	Other Pharmacy Personnel		*****	*****	*****
23	Pharmacy Personnel (Lines 23a-d)		*****	*****	*****
24.	Case Managers		23	0	*****
25.	Health Education Specialists		0	0	*****

Figure 5-9: Sample RPMS UDS Table 5, page 2

```
DU UDS 2024 DEMO INDIAN HOSPITAL Page 3
UDS No. 000001 Date Run: Dec 15, 2024
Reporting Period: Jan 01, 2024 through Dec 31, 2024
Population: All (both Indian/Alaskan Natives and Non 01)

TABLE 5-STAFFING AND UTILIZATION

FTES CLINIC VIRTUAL PATIENTS
VISITS VISITS
```

Line	Personnel by Major Service Category (a	a) (b)	(b2)	(c)
26.	Outreach Workers	*****	*****	*****
27.	Transportation Personnel	*****	*****	*****
27a.	Eligibility Assistance Workers	*****	*****	****
27b.	Interpretation Personnel	*****	*****	****
27c.	Community Health Workers	*****	*****	*****
28.	Other Enabling Services (specify)	*****	*****	*****
29.	Total Enabling Services (Lines 24 - 28)	1	0	1
29a.	Other Programs and Services (specify)	*****	*****	****
29b.	Quality Improvement Personnel	*****	*****	****
30a.	Management and Support Personnel	*****	*****	****
30b.	Fiscal and Billing Personnel	*****	*****	****
30c.	IT Personnel	*****	*****	****
31.	Facility Personnel	*****	*****	****
32.	Patient Support Personnel	*****	*****	****
33.	Total Facility and Non-Clinical Support Personnel (Lines 30a-32)	*****	*****	****
34.	Grand Total (Lines 15+19+20+21+22+22d+23+29+29a+29b+33)	1,438	14	****

Selected Service Detail Addendum						
	2 2	Personnel (a1)	Visits			
20a01	Physicians (other than Psychiatrists)	7	18	1	18	
20a02	Nurse Practitioners	1	1	0	1	
20a03	Physician Assistants	1	0	1	1	
20a04	Clinical Nurse Midwives	1	1	0	1	
	TABLE 5 - STAFFING AN	ND UTILIZA	TION			

Line	Personnel by Major Service Category Substance Use Disorder Detail	Personnel (al)	Clinic Visits (b)	Virtual Visits (b2)	Patients (c)
21a	Physicians (other than Psychiatrists)	4	19	0	9
21b	Nurse Practitioners (Medical)	1	1	0	1
21c	Physician Assistants	1	0	1	1
21d	Clinical Nurse Midwives	1	1	0	1
21e	Psychiatrists	2	2	0	2
21f	Licensed Clinical Psychologists	3	13	0	7
21g	Licensed Clinical Social Workers	4	4	1	5
21h	Other Licensed Mental Health Provider	s 3	3	1	4

Figure 5-10: Sample RPMS UDS Table 5, page 3

5.2.5 Table 6A Selected Diagnoses and Services Rendered

Table 6A reports the number of visits and patients for 30 selected diagnoses and 25 services rendered, e.g., laboratory tests, mammograms. The system reports all visits with the designated diagnoses and all patients who received these diagnoses, regardless of whether it was a primary diagnosis, a secondary diagnosis, a tertiary diagnosis, or any other level. For services, all specified diagnostic or procedure codes are counted, even when more than one test or preventive service was documented during the same visit. For example, if an HIV test and a Pap smear were conducted during the same visit, each would be counted in the appropriate report line. Additionally, for services only, tests or services found on both completed and orphan visits are counted.

Note: On several lines both CPT codes and ICD-10 codes are provided. Health centers may use either the CPT or ICD-10 codes for any specific visit, but not both.

Table 6A does not reflect the full range of diagnoses and services offered by a **BPHC Health Center**, but rather those that are prevalent among BPHC patients and/or are considered key indicators. The diagnoses and services selected represent those that are prevalent among **Health Center Program** patients or that are generally regarded as sentinel indicators of access to primary care or are of special interest to **HRSA**.

Diagnoses include the following:

- Symptomatic/Asymptomatic human immunodeficiency virus (HIV)
- Tuberculosis

- Sexually transmitted infections
- Hepatitis B
- Hepatitis C
- Novel coronavirus (SARS-CoV-2) disease
- Post COVID-19 condition
- Asthma
- Chronic lower respiratory diseases
- Acute respiratory illness due to novel coronavirus (SARS-CoV-2) disease
- Abnormal breast findings, female
- Abnormal cervical findings
- Diabetes mellitus
- Heart disease (selected)
- Hypertension
- Contact dermatitis and other eczema
- Dehydration
- Exposure to heat or cold
- Overweight and obesity
- Otitis media and Eustachian tube disorders
- Selected perinatal medical conditions
- Lack of expected normal physiological development (such as delayed milestone, failure to gain weight, failure to thrive); nutritional deficiencies in children only. Does not include sexual or mental development.
- Alcohol-related disorders
- Other substance-related disorders (excluding tobacco use disorders)
- Tobacco use disorder
- Depression and other mood disorders
- Anxiety disorders, including post-traumatic stress disorder (PTSD)
- Attention deficit and disruptive behavior disorders
- Other mental disorders, excluding drug or alcohol dependence
- Human Trafficking
- Intimate Partner Violence

Services include the following:

- HIV test
- Hepatitis B test
- Hepatitis C test
- Novel coronavirus (SARS-CoV-2) diagnostic test
- Novel coronavirus (SARS-CoV-2) antibody test
- Pre-Exposure Prophylaxis (PrEP)-associated management of all PrEP patients
- Mammogram
- Pap test
- Selected immunizations: hepatitis A, haemophilus influenza B (HiB), pneumococcal, diphtheria, tetanus, pertussis (DTaP) (DTP) (DT), measles, mumps, rubella, poliovirus, varicella, hepatitis B
- Seasonal flu vaccine
- Coronavirus (SARS-CoV-2) vaccine
- Contraceptive management
- Health supervision of infant or child (ages 0–11)
- Childhood lead test screening (9–72 months)
- Screening, Brief Intervention, and Referral to Treatment (SBIRT)
- Smoke and tobacco use cessation counseling
- Comprehensive and intermediate eye exams
- Childhood development screenings and evaluations
- Dental: Emergency Services
- Dental: Oral Exams
- Dental: Prophylaxis—adult or child
- Dental: Sealants
- Dental: Fluoride Treatment–adult or child
- Dental: Restorative services
- Dental: Oral Surgery (extractions and other surgical procedures)
- Dental: Rehabilitative services (Endo, Perio, Prostho, Ortho)

5.2.5.1 Logic for Diagnoses

For the 30 diagnostic categories (**Table 6A Lines 1–20f**), BPHC has identified specific **ICD-10** codes. See Table 5-18 and Table 5-21 for lists of BPHC-defined diagnosis codes. RPMS UDS searches the **POV** field in visits for the codes listed (see Section4.3) regardless of primacy. For **Column A (Number of Visits)**, count the total number of visits during the calendar year with a selected diagnosis (**POV**) matching the BPHC-defined codes for each diagnosis. For **Column B (Patients)**, count each patient who had at least one visit during the calendar year where the selected diagnosis matches the BPHC description; patients are counted only once in each diagnostic category, even if they had multiple visits with the same primary diagnosis.

Table 5-18: Table 6A, BPHC Codes for Selected Diagnoses²⁷–**Selected Infectious and Parasitic Diseases**

Line	Diagnostic Category: Selected Infectious and Parasitic Diseases	Applicable ICD- 10-CM Code or Value Set Object Identifier (OID)	Number of Visits by Diagnosis Regardless of Primacy (a)	Number of Patients with Diagnosis (b)
1, 2	Symptomatic/Asymptomatic human immunodeficiency virus (HIV)	B20, B97.35, O98.7-, Z21	N/A	N/A
3	Tuberculosis	A15- through A19-, O98.0-, Z86.15, Z22.7	N/A	N/A
4	Sexually transmitted infections (gonococcal infections and venereal diseases)	A50- through A64-, Z22.4	N/A	N/A
4a	Hepatitis B	B16.0-B16.2, B16.9, B17.0, B18.0, B18.1, B19.1-, O98.4-	N/A	N/A
4b	Hepatitis C	B17.1-, B18.2, B19.2-	N/A	N/A
4c	Novel coronavirus (SARS-CoV-2) disease	U07.1	N/A	N/A
4d	Post COVID-19 condition	U09.9	N/A	N/A
5	Asthma	J45-	N/A	N/A
6	Chronic lower respiratory diseases	J40 (count J40 only when code U07.1 is not present), J41- through J44-, J47-	N/A	N/A

²⁷ BPHC Uniform Data System Manual, 2024 Revision, pp. 84-86.

Line	Diagnostic Category: Selected Infectious and Parasitic Diseases	Applicable ICD- 10-CM Code or Value Set Object Identifier (OID)	Number of Visits by Diagnosis Regardless of Primacy (a)	Number of Patients with Diagnosis (b)
6a	Acute respiratory illness due to novel coronavirus (SARS-CoV-2) disease	J12.82, J12.89, J20.8, J40, J22, J98.8, J80 (count codes listed only when code U07.1 is also present)	N/A	N/A

Table 5-19: Table 6A, BPHC Codes for Selected Diagnoses-Selected Other Medical Conditions

Line	Diagnostic Category: Selected Other Medical Conditions	Applicable ICD-10- CM Code or Value Set Object Identifier (OID)	Number of Visits by Diagnosis regardless of primacy (a)	Number of Patients with Diagnosis (b)
7	Abnormal breast findings, female	C50.01-, C50.11-, C50.21-, C50.31-, C50.41-, C50.51-, C50.61-, C50.81-, C50.91-, C79.81, D05-, D48.6-, D49.3, N60- through N65-, R92-	N/A	N/A
8	Abnormal cervical findings	C53-, C79.82, D06-, N87.0, N87.1, N87.9, R87.61-, R87.629, R87.810, R87.820	N/A	N/A
9	Diabetes mellitus	E08- through E13-, O24- (exclude O24.41-)	N/A	N/A
10	Heart disease (selected)	101-, 102- (exclude 102.9), 120- through 125-, 126- through 128-, 130- through 152-	N/A	N/A
11	Hypertension	I10- through I16-, O10- , O11-	N/A	N/A
12	Contact dermatitis and other eczema	L23- through L25-, L30- (exclude L30.1, L30.3, L30.4, L30.5), L58-	N/A	N/A
13	Dehydration	E86-	N/A	N/A
14	Exposure to heat or cold	T33-, T34-, T67-, T68-, T69-, W92-, W93-, X30-, X31-, X32-	N/A	N/A

Line	Diagnostic Category: Selected Other Medical Conditions	Applicable ICD-10- CM Code or Value Set Object Identifier (OID)	Number of Visits by Diagnosis regardless of primacy (a)	Number of Patients with Diagnosis (b)
14a	Overweight and obesity	E66-, Z68- (exclude Z68.1, Z68.20-24, Z68.51, Z68.52)	N/A	N/A

Table 5-20: Table 6A, BPHC Codes for Selected Diagnoses—Selected Childhood Conditions (limited to ages 0–17)

Line	Diagnostic Category: Selected Childhood Conditions (Limited to Ages 0-17)	Applicable ICD- 10-CM Code or Value Set Object Identifier (OID)	Number of Visits by Diagnosis regardless of primacy (a)	Number of Patients with Diagnosis (b)
15	Otitis media and Eustachian tube disorders	H65- through H69-	N/A	N/A
16	Selected perinatal/neonatal medical conditions	A33, P19-, P22- through P29- (exclude P29.3-); P35- through P96- (exclude P54-, P91.6-, P92-, P96.81)	N/A	N/A
17	Lack of expected normal physiological development (such as delayed milestone, failure to gain weight, failure to thrive); nutritional deficiencies in children only. Does not include sexual or mental development.	E40- through E46-, E50- through E63-, P92-, R62- (exclude R62.7), R63.3- (exclude R63.39)	N/A	N/A

Table 5-21: Table 6A, BPHC Codes for Selected Diagnoses²⁸—Selected Mental Health Conditions, Substance Use Disorders, and Exploitations

Line	Diagnostic Category: Selected Mental Health and Substance Use Disorder Conditions	Applicable ICD- 10-CM Code or Value Set Object Identifier (OID)	Number of Visits by Diagnosis regardless of primacy (a)	Number of Patients with Diagnosis (b)
18	Alcohol-related disorders	F10-, G62.1, O99.31-	N/A	N/A

²⁸ BPHC Uniform Data System Manual, 2024 Revision, p. 84.

Line	Diagnostic Category: Selected Mental Health and Substance Use Disorder Conditions	Applicable ICD- 10-CM Code or Value Set Object Identifier (OID)	Number of Visits by Diagnosis regardless of primacy (a)	Number of Patients with Diagnosis (b)
19	Other substance-related disorders (excluding tobacco use disorders)	F11- through F19- (exclude F17-), G62.0, O99.32-	N/A	N/A
19a	Tobacco use disorder	F17-, O99.33-, Z72.0	N/A	N/A
20a	Depression and other mood disorders	F30- through F39-	N/A	N/A
20b	Anxiety disorders including post-traumatic stress disorder (PTSD)	F06.4, F40- through F42-, F43.0, F43.1-, F43.8-, F93.0	N/A	N/A
20c	Attention deficit and disruptive behavior disorders	F90- through F91-	N/A	N/A
20d	Other mental disorders, excluding drug or alcohol dependence	F01- through F09- (exclude F06.4), F20- through F29-, F43- through F48- (exclude F43.0- and F43.1-), F50- through F99- (exclude F55-, F64-, F84.2, F90-, F91-, F93.0, F98-), O99.34-, R45.1, R45.2, R45.5, R45.6, R45.7, R45.81, R45.82, R48.0	N/A	N/A
20e	Human trafficking	T74.5- through T74.6-, T76.5- through T76.6-, Z04.81, Z04.82, Z62.813, Z91.42	N/A	N/A
20f	Intimate partner violence	T74.11, T74.21-, T74.31, Z69.11	N/A	N/A

Warning: If the link to pass data from the Behavioral Health
System to PCC is set to the Off position at your facility,
then none of your behavioral data will be included in the
UDS reports. If you want this data to be included and
counted in the UDS, you must have this link set to the On
position.

5.2.5.2 Logic for Diagnostic Tests, Screening, and Preventive Services

For **Column A** (**Number of Visits**), count the total number of visits for the specific listed tests/screening/preventive services. In addition, the logic counts any flagged orphan visits with specified services (i.e., visits do not require a **primary provider** and **POV**). Services should be those provided at the facility, not any off-site services (e.g., immunizations received at Costco); this is ensured by appropriate selection of **Location codes** in the **Site Setup**.

For Column B (Number of Patients), the logic counts each patient who had at least one visit during the calendar year for the specified tests/screening. If the patient had two or more different tests during the same visit, the patient would count once for each separate test/screening/service. For service categories, BPHC identifies CPT, ICD-10, and ADA codes. See Table 5-22 for the BPHC-defined codes.

Note: On several lines both **CPT** codes and **ICD-10** codes are provided. Health centers may use either the **CPT** codes or the **ICD-10** codes for any specific visit, but not both.

Table 5-22: Example of Table 6A, BPHC Codes for Selected Services Rendered²⁹–**Selected Diagnostic Tests/Screening/Preventive Services**

Line	Service Category: Selected Diagnostic Tests/Screening/Preventive Services	Applicable ICD-10- CM, CPT-4/I/PLA, or HCPCS Code	Number of Visits (a)	Number of Patients (b)
21	HIV test	CPT-4 : 86689, 86701 through 86703, 87390-87391, 87534 through 87539, 87806	N/A	N/A
21a	Hepatitis B test	CPT-4 : 80074, 86704 through 86707, 87340, 87341, 87350, 87467, 87912	N/A	N/A
21b	Hepatitis C test	CPT-4 : 80074, 86803, 86804, 87520 through 87522, 87902	N/A	N/A
21c	Novel coronavirus (SARS-CoV-2) diagnostic test	CPT-4: 87426, 87428, 87635, 87636, 87637 HCPCS: U0001, U0002, U0003, U0004, U0005 CPT PLA: 0202U, 0223U, 0225U, 0240U, 0241U	N/A	N/A

²⁹ BPHC Uniform Data System Manual, 2024 Revision, pp. 86–87.

Line	Service Category: Selected Diagnostic Tests/Screening/Preventive Services	Applicable ICD-10- CM, CPT-4/I/PLA, or HCPCS Code	Number of Visits (a)	Number of Patients (b)
21d	Novel coronavirus (SARS-CoV-2) antibody test	CPT-4: 86318, 86328, 86408, 86409, 86413, 86428, 86769, 86811 CPT PLA: 0224U, 0226U	N/A	N/A
21e	Pre-Exposure Prophylaxis (PrEP)- associated management of all patients on PrEP	Possible codes to explore for PrEP management: CPT-4: 99401-99404 ICD-10: Z11.3, Z11.4, Z20.2, Z20.6, Z51.81, Z71.51, Z71.7, Z79.899 Limited to prescribed PrEP based on a patient's risk for HIV exposure AND limit to emtricitabine/tenofovir disoproxil fumarate (FTC/TDF) or emtricitabine/tenofovir alafenamide (FTC/TAF) or cabotegravir for PrEP	N/A	N/A
22	Mammogram	CPT-4 : 77063, 77065, 77066, 77067 ICD -10: Z12.31 HCPCS: G0279	N/A	N/A
23	Pap test	CPT-4: 88141 through 88153, 88155, 88164 through 88167, 88174 through 88175 ICD-10: Z01.41-, Z01.42, Z12.4 (exclude Z01.411 and Z01.419) HCPCS: G0123, G0143, G0144, G0145, G0148	N/A	N/A

Line	Service Category: Selected Diagnostic Tests/Screening/Preventive Services	Applicable ICD-10- CM, CPT-4/I/PLA, or HCPCS Code	Number of Visits (a)	Number of Patients (b)
24	Selected immunizations: hepatitis A; haemophilus influenzae B (HiB); pneumococcal, diphtheria, tetanus, pertussis (DTaP) (DTP) (DT); measles, mumps, rubella (MMR); poliovirus; varicella; hepatitis B	CPT-4: 90632, 90633, 90634, 90634, 90636, 90643, 90644, 90645, 90646, 90647, 90648, 90669, 90697, 90698, 90700, 90701, 90702, 90703, 90704, 90705, 90706, 90707, 90708, 90710, 90712, 90713, 90714, 90715, 90716, 90718, 90720, 90721, 90723, 90730, 90731, 90732, 90740, 90743, 90744, 90745, 90746, 90747, 90748	N/A	N/A
24a	Seasonal flu vaccine	CPT-4 : 90630, 90653 through 90657, 90658, 90661, 90662, 90672, 90673, 90674, 90682, 90685 through 90689, 90694, 90756	N/A	N/A
24b	Coronavirus (SARS-CoV-2) vaccine	CPT-I: 0001A-0004A, 0011A-0013A, 0021A-0022A, 0031A-0034A, 0041A-0044A, 0051A-0054A, 0064A, 0071A-0074A, 0081A-0083A, 0091A-0094A, 0104A, 0111A-0113A, 0124A, 0134A, 0144A, 0154A, 0164A, 0173A, 91300-91317 CDT: D1701-D1714 Codes listed include those available as of the release date of this manual	N/A	N/A
25	Contraceptive management	ICD-10: Z30-	N/A	N/A
26	Health supervision of infant or child (ages 0 through 11)	CPT-4 : 99391 through 99393, 99381 through 99383 ICD-10 : Z00.1-, Z76.1. Z76.2	N/A	N/A
26a	Childhood lead test screening (9 to 72 months)	ICD-10: Z13.88 CPT-4: 83655	N/A	N/A

Line	Service Category: Selected Diagnostic Tests/Screening/Preventive Services	Applicable ICD-10- CM, CPT-4/I/PLA, or HCPCS Code	Number of Visits (a)	Number of Patients (b)
26b	Screening, Brief Intervention, and Referral to Treatment (SBIRT)	CPT-4 : 99408, 99409 HCPCS : G0396, G0397, G0443, H0050	N/A	N/A
26c	Smoke and tobacco use cessation counseling	CPT-4 : 99406, 99407 HCPCS : S9075	N/A	N/A
26d	Comprehensive and intermediate eye exams	CPT-4 : 92002, 92004, 92012, 92014	N/A	N/A
26e	Childhood development screenings and evaluations	CPT-4 : 96110, 96112, 96113, 96217 ICD-10 : Z13.4-	N/A	N/A

Table 5-23: Example of Table 6A BPHC Codes for Selected Dental Services³⁰

Line	Service Category: Selected Dental Services	Applicable ADA Code	Number of Visits (a)	Number of Patients (b)
27	Emergency Services	CDT : D0140, D9110	N/A	N/A
28	Oral Exams	CDT : D0120, D0145, D0150, D0160, D0170, D0180	N/A	N/A
29	Prophylaxis - adult or child	CDT : D1110, D1120	N/A	N/A
30	Sealants	CDT : D1351	N/A	N/A
31	Fluoride treatment - adult or child	CDT : D1203, D1204, D1206 CPT-4 : 99188	N/A	N/A
32	Restorative services	CDT: D21xx-D29xx	N/A	N/A
33	Oral Surgery (extractions and other surgical procedures)	CDT: D7xxx	N/A	N/A
34	Rehabilitative services (Endo, Perio, Prostho, Ortho)	CDT: D3xxx, D4xxx, D5xxx, D6xxx, D8xxx	N/A	N/A

³⁰ BPHC Uniform Data System Manual, 2024 Revision, p. 87-88

Facilities can also identify other logic to meet service category definitions. RPMS UDS uses both LOINC codes, as well as four site-populated taxonomies to define lab tests for HIV tests, Hepatitis B tests, Hepatitis C tests, and Pap tests (Lines 21, 21a, 21b and 23) (see Section 3.2.1) for more detailed explanation of how to use taxonomies). BGP HIV TEST TAX and BGP PAP SMEAR TAX from CRS software will be distributed with the UDS software. If these taxonomies already exist on the site RPMS, UDS will *not* replace the existing taxonomies, as they may already be populated. However, it is strongly recommended to review the taxonomy with your lab staff to see if any new tests should be added to the taxonomy. Sites not running the CRS software will have to populate these two taxonomies for UDS. BUD HEPATITIS B TEST, BUD HEPATITIS C TEST, and BUD HIV PREP TEST may need to be pre-populated prior to first use.

RPMS UDS has expanded the logic for each test/service category as defined in Table 5-24.

Table 5-24: Expanded Logic for Each Test/Service Category

Test/Service	RPMS Logic
HIV test	V LAB: LOINC taxonomy BGP HIV TEST LOINC CODES, site-defined taxonomy BGP HIV TEST TAX V CPT: 86689, 86701-86703, 87389-87391, 87534-87539, 87806 (BPHC-defined)
Hepatitis B test	V LAB : site-defined taxonomy BUD HEPATITIS B TEST V CPT : 80074, 86704-86707, 87340, 87341, 87350, 87912 (BPHC-defined)
Hepatitis C test	V LAB : site-defined taxonomy BUD HEPATITIS C TEST V CPT : 80074, 86803, 86804, 87520-87522, 87902 (BPHC-defined)
Mammogram	V RADIOLOGY: CPT codes 77063, 77065, 77066, 77067 (BPHC-defined) V CPT: 77063, 77065, 77066, 77067, G0279 (BPHC-defined) V POV: ICD-10 Z12.31 (BPHC-defined) Women's Health: Any procedure called MAMMOGRAM SCREENING, MAMMOGRAM DX BILAT, or MAMMOGRAM DX UNILAT
Pap test	V LAB: Any laboratory test of PAP SMEAR, site-defined taxonomy BGP PAP SMEAR TAX, LOINC taxonomy BGP PAP LOINC CODES V CPT: 88141-88153, 88155, 88164-88167, 88174, 88175, G0144, G0145, G0147, G0148 (BPHC-defined) V POV: ICD-10: Z01.41-, Z01.42, Z12.4 (exclude Z01.411 and Z01.419) (BPHC-defined) Women's Health: Any procedure called PAP SMEAR

Test/Service	RPMS Logic
Selected immunizations: hepatitis A; haemophilus influenzae B (HiB); pneumococcal, diphtheria, tetanus, pertussis (DTaP) (DTP) (DT); measles, mumps, rubella (MMR); poliovirus; varicella; hepatitis B	V CPT: 90632-90634, 90636, 90643, 90644-90648, 90669, 90670, 90696-90698, 90700-90708, 90710, 90712-90716, 90718, 90720, 90721, 90723, 90730-90732, 90740, 90743-90748 (BPHC-defined) V IMMUNIZATION: CVX Codes: HEP A: 31, 52, 83-84, 85, 104, 193 HiB: 17, 22, 46-47, 48-49, 50-51, 102, 120, 132, 146, 148, 198 Pneumococcal: 33, 100, 109, 133, 152 Diphtheria, Tetanus, Pertussis: 01, 09, 11, 20, 22, 28, 35, 50, 102, 106, 107, 110, 112, 113, 115, 120, 130, 132, 138, 139, 146, 196, 198 Mumps, Measles, Rubella: 03-07, 38, 94 Poliovirus: 02, 10, 89, 110, 120, 130, 132, 146 Varicella: 21, 94 HEP B: 08, 42, 43, 44, 45, 51, 102, 104, 110, 132, 146, 189, 193, 198, 220
Seasonal flu Vaccine	V CPT: 90630, 90653-90657, 90658, 90661, 90662, 90672- 90674, 90682, 90685-90689, 90756 (BPHC-defined) V IMMUNIZATION: CVX Codes: 15, 16, 88, 111, 135, 140, 141, 144, 149, 150, 151, 153, 155, 158, 161, 166, 168, 171, 185, 186, 194, 197, 200, 201, 202, 205
Coronavirus (SARS-CoV-2) vaccine	V CPT : 0001A-0004A, 0011A-0014A, 0021A-0024A, 0031A-0034A, 0041A-0044A, 0051A-0054A, 0064A, 0071A, 0072A, 91300-91307, 91308-91310 (BPHC-defined) V IMMUNIZATION : CVX Codes: 207, 208, 210, 211, 212, 213, 217, 218, 219, 221, 225, 226, 227, 228, 500
Contraceptive Management	V POV: ICD-10: Z30- (BPHC-defined)
Health Supervision of infant or child (ages 0 through 11)	For any visit for patients 0-11 as of December 31: Clinic code: 24 (Well Child) or 57 (EPSDT [Early and Periodic Screening, Diagnosis and Treatment]) V CPT: 99381-99383, 99391-99393 (BPHC-defined) V POV: ICD-10: Z00.1-, Z76.1. Z76.2 (BPHC-defined)
Childhood lead test screening (9 to 72 months)	V CPT: 83655 (BPHC-defined) V POV: ICD-10: Z13.88 (BPHC-defined)
Screening, Brief Intervention, and Referral to Treatment (SBIRT)	V CPT: 99408, 99409, G0396, G0397, G0443, H0050 (BPHC-defined) Patient Education Code: AOD-INJ
Smoke/tobacco counseling; Smoking cessation treatment	V CPT: 99406, 99407, S9075, 4000F, 4001F, 4004F (BPHC-defined) Patient Education Code: Containing "TO-", "-TO", "-SHS", F17-Clinic code: 94 (Tobacco Cessation Clinic)
Comprehensive and intermediate eye exams	V CPT: 92002, 92004, 92012, 92014 (BPHC-defined)
Dental: Emergency Services	ADA : 0140, 9110 (BPHC-defined) V CPT : D0140, D9110

Test/Service	RPMS Logic
Dental: Oral Exams	ADA : 0120, 0145, 0150, 0160, 0170, 0171, 0180 (BPHC-defined) V CPT : D0120, D0145, D0150, D0160, D0170, D0171, D0180
Prophylaxis–adult or child	ADA : 1110, 1120 (BPHC-defined) V CPT : D1110, D1120
Sealants	ADA : 1351 (BPHC-defined) V CPT : D1351
Fluoride treatment–adult or Child	ADA : 1206, 1208 (BPHC-defined) V CPT : 99188 (BPHC-defined); D1206, D1208
Dental: Restorative services	ADA: 21xx–29xx (BPHC-defined) V CPT: D21xx–D29xx
Dental: Oral Surgery (extractions and other surgical procedures)	ADA: 7xxx (BPHC-defined) V CPT: D7xxx
Dental: Rehabilitative services (Endo, Perio, Prostho, Ortho)	ADA: 3xxx, 4xxx, 5xxx, 6xxx, 8xxx (BPHC-defined) V CPT: D3xxx, D4xxx, D5xxx, D6xxx, D8xxx

The RPMS printed report will emulate **BPHC UDS Table 6A**. Figure 5-11 through Figure 5-19 shows a sample **RPMS UDS Table 6A** report.

Repo	No. 000001 rting Period: Jan 01, lation: All (both Ind	DEMO INDIAN HOSPITAL D 2024 through Dec 31, 2024 ian/Alaskan Natives and Non TABLE 6A- ED DIAGNOSES AND SERVICES RE		Page 1 L5, 2024
	nostic Category	Applicable ICD-10-CM Code(s) or Value Set Object Identifier (OID)	Number of Visits by Diagnosis Regardless of Primacy (A)	Patients with Diagnosis
1-2		B20, B97.35, O98.7-, Z21	18	14
3	Tuberculosis	A15- through A19-, 098.0-, Z86.15, Z22.7	3	3

4	Sexually transmitted infections (gonococcal infections and venereal diseases)	A50- through A64, Z22.4	4	4
4a	Hepatitis B	B16.0 through B16.2, B16.9, B17.0, B18.0, B18.1, B19.1-, O98.4-	3	3
4b	Hepatitis C	B17.1-, B18.2, B19.2-	4	4
4c	Novel coronavirus (SARS-CoV-2) disease	U07.1	7	6

Figure 5-11: Sample RPMS UDS Report for Table 6A, page 1

DU UDS	UDS 2024 No. 000001	DEMO INDIAN HOSPITAL	ite Run: Dec 15	Page 2 5, 2024				
Reporting Period: Jan 01, 2024 through Dec 31, 2024 Population: All (both Indian/Alaskan Natives and Non 01)								
	TABLE 6A- SELECTED DIAGNOSES AND SERVICES RENDERED							
			Diagnosis Regardless	Patients with				
Diag	nostic Category		(A)	(B)				
4d	Post COVID-19 condition	U09.9	1	1				
Sele	ected Diseases of the Re	espiratory System						
5	Asthma	J45-	7	6				
6	Chronic lower respiratory diseases	J40 (count J40 only when code U07.1 is not present), J41- through J44-J47-	7	7				
6a	Acute respiratory illness due to novel coronavirus (SARS- CoV-2) disease	J40, J22, J98.8, J80	5	5				

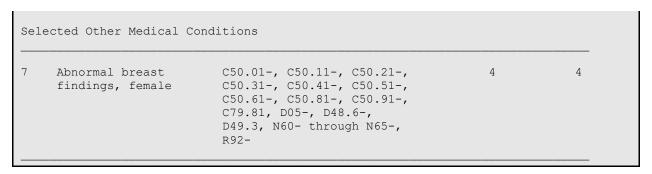


Figure 5-12: Sample RPMS UDS Report for Table 6A, page 2

Repo	No. 000001 rting Period: Jan 01,	DEMO INDIAN HOSPITAL Da 2024 through Dec 31, 2024 .an/Alaskan Natives and Non (ate Run: Dec 1	Page 3 5, 2024
	SELECTE	TABLE 6A- ED DIAGNOSES AND SERVICES REN	IDERED	
Diag	nostic Category	Applicable ICD-10-CM Code(s) or Value Set Object Identifier (OID)	Number of Visits by Diagnosis Regardless of Primacy (A)	Number of Patients with Diagnosis
8	Abnormal cervical findings	C53-, C79.82, D06-, N87.0, N87.1, N87.9, R87.61-, R87.629, R87.810, R87.820	2	2
9	Diabetes mellitus	E08- through E13-, O24- (exclude O24.41-)	143	111
10	Heart disease (selected)	I01-, I02-(exclude I02.9), I20- through I25, I27-, I28-, I30- through I52-	37	35
11	Hypertension	I10- through I16- 010-, 011-	52	51
12	Contact dermatitis and other eczema	L23- through L25-, L30- (exclude L30.1, L30.3, L30.4, L30.5), L58-	0	0
13	Dehydration	E86-	1	1
14	Exposure to heat or cold	T33-, T34-, T67-, T68-, T69-, W92-, W93-	3	3

		X30-, X31-, X32-		
14a	Overweight and obesity	E66-, Z68- (exclude Z68.1, Z68.20 through Z68.24, Z68.51, Z68.52)	4	4

Figure 5-13: Sample RPMS UDS Report for Table 6A, page 3

DU UDS 2024 UDS No. 000001 Reporting Period: Population: All (Jan 01, 2024 throw		Date Run: Dec	age 4 c 15, 2024
	SELECTED DIAGNOSI	ABLE 6A- ES AND SERVICES	RENDERED	
Diagnostic Categor	Code(s) o Set Objec Identifie		Number of Visits by Diagnosis Regardles of Primac (A)	Patients with s Diagnosis
Selected Childhood	Conditions (limite	ed to ages 0 th	rough 17)	
15 Otitis media Eustachian tu disorders		ough H69-		0 0
16 Selected peri neonatal medi conditions	cal through 1 P29.3-); P96- (exc	-, P22- P29- (exclude P35- through clude P54-, P92-, P96.81)		0 0
17 Lack of expect normal physion ogical develoment (such as delamilestone, fatogain weigh failure to the nutritional deficiencies children only Does not inclusexual or mendevelopment.	<pre>l- through I pment (exclude yed (exclude ilure t, rive); in . ude</pre>	ough E46-, E50- E63-, P92-, R62 R62.7), R63.3- R63.39)		1 1
Selected Mental He and Exploitations	alth Conditions, Su	ubstance Use Di	sorders,	
18 Alcohol-relat disorders	ed F10-, G62	2.1, 099.31-	1	7 15

rela (ex	er substance- ated disorders cluding tobacco disorders)	F11- through F19- (exclude F17-), G62.0, O99.32-	24	24
	acco use order	F17-, 099.33-, Z72.0	13	12

Figure 5-14: Sample RPMS UDS Report for Table 6A, page 4

Repo	No. 000001 rting Period: Jan 01,	DEMO INDIAN HOSPITAL Date of the property of	Page ate Run: Dec 15			
TABLE 6A- SELECTED DIAGNOSES AND SERVICES RENDERED						
Diag	nostic Category	Applicable ICD-10-CM Code(s) or Value Set Object Identifier (OID)	Number of Visits by Diagnosis Regardless of Primacy (A)	Number of Patients with Diagnosis		
20a	Depression and other mood disorders	F30- through F39-	10	10		
20b	Anxiety disorders, including post- traumatic stress disorder (PTSD)	F06.6, F40- through F42-, F43.0, F43.1-, F43.8-, F93.	4 . 0	4		
20c	Attention deficit and disruptive behavior disorders	F90- through F91-	0	0		
20d	Other mental disorders, excluding drug or alcohol dependence	F01- through F09- (exclude F06.4), F20- through F29-, F43- through F48- (exclude F43.0- and F43.1-), F50- through F99 (exclude F55-, F64-, F84.2, F90-, F91-, F93.0, F98-), 099.34-, R45.1, R45.2, R45.5, R45.6, R45.7, R45.81, R45.82, R48.0	28	26		
20e	Human trafficking	T74.5- thru T74.6-, T76.5- thru T76.6-,	2	2		

	Z04.81, Z04.82 Z62.813, Z91.42		
20f Intimate partner violence	T74.11, T74.21-, T74.31, Z69.11	2	2

Figure 5-15: Sample RPMS UDS Report for Table 6A, page 5

DU UDS	UDS 2024 No. 000001	DEMO INDIAN HOSPITAL	e Run: Dec 1	Page 5 5, 2024
		l, 2024 through Dec 31, 2024 ndian/Alaskan Natives and Non 01		
	SELEC	TABLE 6A- CTED DIAGNOSES AND SERVICES REND	ERED	
		Applicable ICD-10-CM Code, CPT-4/I/PLA,	Number of Visits	Number of patients
Diag	nostic Category	or HCPCS Code	(A)	(B)
Sele	cted Diagnostic Tests	s/Screening/Preventive Services		
21	HIV test	CPT-4: 86689, 86701 through 86703, 87389 through 87391, 87534 through 87539, 87806 V Lab: BGP HIV TEST TAX Loinc Taxonomy	4	4
21a	Hepatitis B test	80074, 86704 through 86707, 87340, 87341, 87350, 87467, 87912 V Lab: BUD HEPATITIS B TESTS	11	11
21b	Hepatitis C test	CPT-4: 80074, 86803, 86804, 87520 through 87522, 87902 V Lab: BUD HEPATITIS C TESTS	3	3
21c	Novel coronavirus (SARS-CoV-2) diagnostic test	CPT-4: 87426, 87428, 87635, 87636, 87637 HCPCS: U0001, U0002, U0003, U0004, U0005 CPT PLA: 0202U, 0223U 0225U, 0240U, 0241U	4	4
21d	Novel coronavirus (SARS-CoV-2) antibody test	CPT-4: 86318, 86328, 86408, 86409, 86413, 86428, 86769, 86811	2	2

CPT PLA: 0224U, 0226U

Figure 5-16: Sample RPMS UDS Report for Table 6A, page 6

Repo	No. 000001 rting Period: Jan 01,	DEMO INDIAN HOSPITAL Date 2024 through Dec 31, 2024 an/Alaskan Natives and Non 01)	e Run: Dec 1	Page 6 5, 2024		
TABLE 6A- SELECTED DIAGNOSES AND SERVICES RENDERED						
		Applicable ICD-10-CM Code, CPT-4/I/PLA, or HCPCS Code	Number of Visits			
Serv	ice Category		(A)	(B)		
21e	Prophylaxis (PrEP) - associated	Possible codes to explore for PrEP management: CPT-4: 99401-99404 ICD-10: Z11.3, Z11.4, Z20.2, Z20.6, Z51.81, Z71.51, Z71.7, Z79.899 Limited to prescribed PrEP based on a patient's risk for HIV exposure AND limited to emtricitabline/tenofovir disoproxil fumarate (FTC/TDF) or emtricitabine/tenofovir alafenamide (FTC/TAF) or cabotegravir for PrEP	3	3		
22	Mammogram	CPT-4: 77063, 77065, 77066, 77067 ICD-10: Z12.31 HCPCS: G0279 WH Proc: WH Mammogram Scr WH Mam DX Bilat WH Mam Dx Unilat	5	5		
23	Pap test	CPT-4: 88141 through 88153, 88155, 88164 through 88167, 88174, 88175 ICD-10: Z01.41-, Z01.42, Z12.4 (exclude Z01.411 and Z01.419) HCPCS: G0123, G0143, G0144, G0145, G0147, G0148 V Lab: BGP PAP SMEAR TAX & Loinc Taxonomy WH Proc:	8	8		

Pap Smear

Figure 5-17: Sample RPMS UDS Report for Table 6A, page 7

```
UDS 2024
  DU
                                   DEMO INDIAN HOSPITAL
                                                                                        Page 7
UDS No. 000001
                                                                   Date Run: Dec 15, 2024
Reporting Period: Jan 01, 2024 through Dec 31, 2024
Population: All (both Indian/Alaskan Natives and Non 01)
                                            TABLE 6A-
                       SELECTED DIAGNOSES AND SERVICES RENDERED
    ______
                                     Applicable
                                                             Number of Number
Visits patients
                                                                       Number of Number of
                                     ICD-10-CM Code,
                                      CPT-4/I/PLA,
                                     or HCPCS Code
                                                                           (A)
                                                                                               (B)
Service Category
 -----
     Selected immunizations: 90634, 90636, 90643, hepatitis A; 90644, 90645, 90646, haemophilus 90647, 90648, 90669, influenzae B (HiB) 90670, 90696, 90697, pneumococcal, 90698, 90700, 90701, diphtheria, 90702, 90703, 90704, tetanus, 90705, 90706, 90707, pertussis (DTaP) 90708, 90710, 90712, (DTP) (DT); measles, 90713, 90714, 90715, mumps, rubella 90716, 90718, 90720, (MMR); poliovirus; 90721, 90723, 90730, varicella; 90731, 90732, 90740, hepatitis B 90743, 90744, 90745,
24 Selected
                                                                                75
                                                                                                 59
                                  90731, 90732, 90740,
90743, 90744, 90745,
90746, 90747, 90748
      hepatitis B
                                   CVX Codes: See User Manual
24a Seasonal flu
                                   CPT-4: 90630, 90653
                                                                                 43
                                                                                                 35
                                   through 90657, 90658,
      vaccine
                                    90661, 90662, 90672, 90673,
                                   90674, 90682, 90685
                                   through 90689,
                                   90694, 90756
                                   CVX: 15,16,88,
                                   111,135,140,141,
                                   144,149,150,151,
                                   153, 155, 158, 161,
                                    166, 168, 171, 185, 186,
                                   194,197,200,201,202,205
24b Coronavirus
                                   CPT-I: 0001A-0004A,
                                                                                                  8
      (SARS-CoV-2) vaccine
                                   0011A-0013A, 0021A-0022A,
                                   0031A-0034A, 0041A-0044A,
                                   0051A-0054A, 0064A,
                                    0071A-0074A, 0081A-0083A,
                                    0091A-0094A, 0104A,
                                    0111A-0113A, 0124A,
                                    0134A, 0144A, 0154A, 0164A,
                                    0173A, 91300-91317
```

```
CDT: D1701-D1714

Codes listed include those
available as of the release
date of this manual.

CVX: 207, 208, 210, 211,
212, 213, 217, 218, 219,
221, 225, 226, 227, 228, 500
```

Figure 5-18: Sample RPMS UDS Report for Table 6A, page 8

UDS Repo		DEMO INDIAN HOSPITAL Date 2024 through Dec 31, 2024 ian/Alaskan Natives and Non 01	e Run: Dec 1	Page 8 5, 2024
	SELECTI	TABLE 6A- ED DIAGNOSES AND SERVICES RENDI	ERED	
		Applicable ICD-10-CM Code, CPT-4/I/PLA, or HCPCS Code	Number of Visits	Number of patients
Serv	ice Category		(A)	(B)
25	Contraceptive management	ICD-10: Z30-	0	0
26	Health supervision of infant or child (ages 0 through 11)	CPT-4: 99381 through 99383, 99391 through 99393 ICD-10: Z00.1-, Z76.1, Z76.2 Clinic Codes 24, 57	5	5
26a	Childhood lead test screening (9 to 72 months)	ICD-10: Z13.88 CPT-4: 83655	1	1
26b	Screening, Brief Intervention, and Referral to Treatment (SBIRT)	CPT-4: 99408, 99409 HCPCS: G0396, G0397, G0443 H0050 Pat Ed: AOD-INJ	5	5
26c	Smoke and tobacco use cessation counseling	CPT-4: 99406, 99407 HCPCS: S9075 Pat Ed: TO-*, -TO*, *-SHS, F17-; Clinic Code 94	9	9
26d	Comprehensive and intermediate eye exams	CPT-4: 92002, 92004, 92012, 92014	1	1
26e	Childhood	CPT-4: 96110, 96112, 96113,	2	2

Figure 5-19: Sample RPMS UDS Report for Table 6A, page 9

Repo	No. 000001 rting Period: Jan 01, lation: All (both Ind	DEMO INDIAN HOSPITAL Dat 2024 through Dec 31, 2024 ian/Alaskan Natives and Non 01 TABLE 6A- ED DIAGNOSES AND SERVICES REND	e Run: Dec 15	Page 8 , 2024
Serv	ice Category	Applicable ICD-10-CM Code, CPT-4/I/PLA, or HCPCS Code		
Sele	cted Dental Services			
27	Emergency Services	CDT: D0140, D9910 ADA: 0140, 9110 CPT-4: D0140, D9110	2	2
28	Oral Exams	CDT: D0120, D0145, D0150, D0160, D0170, D0171, D0180 ADA: 0120, 0145, 0150, 0160, 0170, 1071, 1080 CPT: D0120, D0145, D0150, D0160, D0170, D0171, D0180	18	18
29	Prophylaxis - adult or child	CDT: D1110, D1120 ADA: 1110, 1120 CPT-4: D1110, D1120	0	0
30	Sealants	CDT: 1351 ADA: 1351 CPT: D1351	2	2
31	Fluoride treatment- adult or child	CDT: D1206, D1208 ADA: 1206, 1208	2	2

		CPT-4: 99188, D1206, D1208		
32	Restorative services	CDT: D21xx through D29xx ADA: 21xx-29xx CPT-4: D21xx through D29xx	0	0
33	(extractions and	CDT: D7xxx ADA: 7xxx CPT: D7xxx	6	6
34	Rehabilitative services (Endo, Perio, Prostho, Ortho)	CDT: D3xxx, D4xxx, D5xxx, D6xxx, D8xxx ADA: 3xxx, 4xxx, 5xxx, 6xxx, 8xxx CPT-4: D3xxx, D4xxx, D5xxx, D6xxx, D8xxx	0	0

Figure 5-20: Sample RPMS UDS Report for Table 6A, page 10

5.2.6 Table 6B Quality of Care Measures

Table 6B reports the number of patients with selected quality of care measures, (prenatal care, childhood immunizations, pap tests, mammograms, childhood and adolescent weight assessment and counseling, adult weight screening and follow-up, tobacco use screening and cessation intervention, cardiovascular disease (ASCVD) and statin therapy, ischemic vascular disease (IVD) and aspirin or other antiplatelet therapy, colorectal cancer screening, HIV linkage to care and screening, depression screening and remission, and dental sealants). These measures are process measures, which means that they document services that are thought to be correlated with and serve as a proxy for good long-term health outcomes.

Table 6B gives a good overall description of the overall quality of primary care being provided at the **BPHC Health Center**, it is clear that this is a subset of possible quality of care indicators and that individual health centers may be using others in addition to these.

Note: Visits with a service category of **Historical Event** are included in all sections of this table when determining if a patient meets criterion definitions.

5.2.6.1 Logic for Sections A and B: Age Categories for Prenatal Care Patients and Trimester of Entry into Prenatal Care

The *BPHC UDS Manual* states that **Section A** (**Table 6B Lines 1–6**) is to include *all* women receiving *any* prenatal care, including the delivery of her child, during the reporting year regardless of when that care was initiated, including women who began prenatal care during the previous reporting period and continued into this reporting period and women who began their care in this calendar year but will not or did not deliver until the next year.³¹

The *BPHC UDS Manual* states **Section B (Table 6B Lines 7–9)** is to include all women who received prenatal care including but not limited to the delivery of a child during the reporting period. The trimester (line) is determined by the trimester of pregnancy that the woman was in when she began prenatal care either at one of the health center's service delivery locations or with another provider including a referral provider³².

The BPHC UDS Manual defines trimesters as the following:33

- **First Trimester:** Women who received prenatal care during the reporting period and whose first visit occurred when they were estimated to be pregnant anytime through the end of the 13th week after conception.
- **Second Trimester:** Women who received prenatal care during the reporting period and whose first visit occurred when they were estimated to be between the start of the 14th week and through the 27th week after conception.
- Third Trimester: Women who received prenatal care during the reporting period and whose first visit occurred when they were estimated to be 28 weeks or more after conception.

Note: The sum of the numbers in the six cells of Lines 7 through 9 represents the total number of women who received perinatal care from the health center during the calendar year, reported on Line 6 in Section A.

³¹ BPHC Uniform Data System Manual, 2024 Revision, p. 94.

³² BPHC Uniform Data System Manual, 2024 Revision, p. 95.

³³ BPHC Uniform Data System Manual, 2024 Revision, p. 95.

Because there is currently no reliable, consistent method within RPMS for identifying pregnant patients who are receiving prenatal care at a facility, **Sections A** and **B** (**Table 6B Lines 1–9**) will not be calculated and will be left blank. A detailed list of patients can be produced by age that had pregnancy-related visits during the past 20 months, with at least one pregnancy-related visit during the report period by running list titled **All Pregnant Patients by Age** from the **List** menu option within the **Manager Utilities** (**MU** | **LST** | **LST2** | **A-D** | **PRGA**) to assist you with calculating the information in these sections.

Note: The definition of pregnancy is defined in Section 5.2.7.1.

5.2.6.2 Logic for Section C: Childhood Immunizations

This section (**Table 6B**, **Line 10**) reports on the number of children with at least one medical visit during the reporting period who had their second birthday during the reporting period and the number of those children who were fully immunized.

Note: Those children whose only service was receipt of a vaccination and who never received other medical services are not to be counted as patients on the demographic tables and are not included in the universe for this table.

A child is fully immunized if he/she has been vaccinated, had an allergic reaction to the vaccine, or a history of illness for *all* of the following: 4 DTaP, 3 IPV, 1 MMR, 3 or 4 Hib, 3 Hepatitis B, 1 Varicella, 4 Pneumococcal, 1 Hepatitis A, 2 or 3 rotavirus, and 2 influenza prior to or on his/her second birthday. This includes patients who received the vaccines, had a contraindication to a vaccine(s), and/or had a documented history of the illness(es).

Note: Detailed patient lists can be produced from the List menu option within the Manager Utilities for All Patients Age 2 w/All Child Immunizations (MU/LST/LST2/A-D/CIM1) and All Patients Age 2 w/o All Child Immunizations (MU/LST/LST2/A-D/CIM2) to assist sites with verifying the information reported by RPMS UDS.

The following lists the dosage and types of immunization definitions:

- 4 doses of DTaP: The patient must have received the 4 doses of DTaP on or after 42 days of age and on or before the child's second birthday.
- 3 doses of IPV: The three polio vaccinations (IPV) with different dates of service must be received on or after 42 days of age and on or before the child's second birthday.

- 1 dose of MMR: The measles, mumps, and rubella (MMR) vaccination must be received on or after the child's first birthday and on or before the child's second birthday.
- **HIB:** Three or four H influenza type B (HiB) vaccinations (depending on the series), with different dates of service must be received on or after 42 days of age and on or before the child's second birthday.
- **3 doses of Hep B:** The hepatitis B vaccinations, with different dates of service must be received on or before the child's second birthday.
- 1 dose of Varicella: The chicken pox vaccination must be received on or after the child's first birthday and on or before the child's second birthday.
- 4 doses of Pneumococcal: The four pneumococcal vaccinations must be received on or after 42 days of age and on or before child's second birthday.
- **Hepatitis A:** One hepatitis A vaccination must be received on or after the child's first birthday and on or before the child's second birthday.
- **Rotavirus:** Two or three rotavirus vaccinations (depending on the series), with different dates of service must be received on or after 42 days of age and on or before the child's second birthday.
- Influenza: Two influenza vaccinations or one influenza vaccination and one LAIV vaccination (on the child's second birthday only), with different dates of service must be received on or after 180 days of age and on or before the child's second birthday.

Contraindications

For immunizations where the required number of doses is greater than (>) 1, only one contraindication is necessary on or before the patient's second birthday to be counted as receiving all immunizations for the contraindicated vaccine. The patient may or may not have previously received an immunization for the contraindicated vaccine. For example, if there is a single contraindication for Hib, the patient will be counted as receiving the required number of doses for Hib. See Table 5-25 for specific contraindication definitions.

Note: Contraindications should be looked for as far back as possible in the patient's history through the patient's second birthday.

Table 5-25: Table 6B, Section C, Childhood Immunizations eCQM-defined contraindications

Vaccine	eCQM-Specified Applicable Code(s)	Other Codes to Check (IHS-Specified Codes)
DTaP	Encephalitis due to DTaP Vaccination: SNOMED: SNOMED codes 192710009, 192711008, 192712001	Immunization Package contraindication of Anaphylaxis
	 Anaphylactic Reaction to DTaP Vaccine: SNOMED: 428281000124107, 428291000124105 	
Hib	Anaphylactic Reaction to Hib Vaccine; SNOMED: 433621000124101	Immunization Package contraindication of Anaphylaxis
Hepatitis B	Anaphylactic Reaction to Hepatitis B Vaccine; SNOMED: 428321000124101	Immunization Package contraindication of Anaphylaxis
Rotavirus	Anaphylactic Reaction to Rotavirus Vaccine; SNOMED: 428331000124103	Immunization Package contraindication of Anaphylaxis

Total Number of Patients with Second Birthday During Measurement Year, Column (A)

This column includes children who met all the criteria regardless of whether they came to the clinic specifically for vaccinations or well-childcare, or they came for an injury or illness, including those children who had a contraindication for a specific vaccine.

Exclusions

Patients with hospice indicator during the Report Period are excluded from the denominator. Patients with any of the following on or before their second birthday are excluded from the denominator: **Severe combined immunodeficiency**; **Immunodeficiency**; **HIV**; **Lymphoreticular cancer**, **multiple myeloma** or

Table 5-26: Table 6B, Section C-Denominator Exclusion Definitions

leukemia; Intussusception.

Topic	eCQM-Specified Applicable Code(s)
Hospice Indicator	SNOMED: Data set PXRM BGP IPC INPT ENC (Inpatient encounter) with DISCHARGE SNOMED CT data set PXRM BGP IPC DISCHG HOSPICE (discharge to home or health care facility for hospice care). POV or Problem List (active only): SNOMED data set PXRM BGP IPC
	HOSPICE (hospice care ambulatory). CPT : 99377, 99378, G0182, G9473, G9474, G9475, G9476, G9477, G9478, G9479, Q5003, Q5004, Q5005, Q5006, Q5007, Q5008, Q5010, S9126, T2042, T2043, T2044, T2045, T2046

Topic	eCQM-Specified Applicable Code(s)
Severe combined immunodeficiency	ICD-10: D81.0, D81.1, D81.2, D81.9 SNOMED: SNOMED data set PXRM BGP IPC SCID
Immunodeficiency	ICD-10: D80-, D81- (exclude D81.3, D81.5, D81.81-), D82-, D83-, D84-, D89- (exclude D89.0, D89.1, D89.2) SNOMED: SNOMED data set PXRM BGP IPC IMMUNE DIS
HIV	ICD-9: V08, 042, 079.53 ICD-10: B20, B97.35, O98.711, O98.712, O98.713, O98.719, O98.72, O98.73, Z21 SNOMED: SNOMED data set PXRM BGP IPC HIV
Lymphoreticular cancer, multiple myeloma or leukemia	ICD-10: C81-, C82-, C83-, C84.0-, C84.1-, C84.4-, C84.6-, C84.7-, C84.9-, C84.A-, C84.Z-, C85-, C86-, C88 (exclude C88.0), C90, C91, C92, C93, C94 (exclude C94.4-, C94.6), C95, C96- (exclude C96.2, C96.5, C96.6) SNOMED: SNOMED data set PXRM BGP IPC LYMPH CANCER
Intussusception	ICD-10: K56.1 SNOMED: SNOMED data set PXRM BGP IPC INTUSSUS

This column contains the number of charts to be sampled equaling the total number of patients who fit the criteria. This number reported by RMPS UDS will match the number in **Column (A)**.

Number of Patients Immunized, Column (C)

This column contains the number of children from Column B who have received all of the following: 4 DTaP, 3 IPV, 1 MMR, 3 or 4 Hib, 3 HepB, 1Varicella, 4 Pneumococcal, 1 Hepatitis A, 2 or 3 rotavirus, and 2 influenza on or before their second birthday. RPMS UDS counts any of the following as documenting compliance for a given vaccine: evidence of the antigen, contraindication for the vaccine, or documented history of the illnesses. For combination vaccinations that require more than one antigen (i.e., DTaP and MMR), find evidence of all the antigens. See Table 5-27 for the eCQM-defined and IHS-specific codes.

Note: Because **IZ** data comes from multiple sources, any **IZ** codes documented on dates within 1 day of each other will be considered as the same immunization.

Table 5-27: Table 6B, Section C, Childhood Immunizations eCQM-defined and IHS-specific codes— **Childhood Immunization Definitions**

Vaccine	eCQM-Specified Applicable Code(s)	Other Codes to Check (IHS-Specified Codes)
DTaP	Immunization (CVX): 20, 50, 106, 107, 110, 120, 146 CPT: 90697, 90698, 90700, 90723	Immunization (CVX): 130, 132 CPT: 90721

Vaccine	eCQM-Specified Applicable Code(s)	Other Codes to Check (IHS-Specified Codes)
IPV	Immunization (CVX) : 10, 89, 110, 120, 146 CPT : 90697, 90698, 90713, 90723	Immunization (CVX): 2, 130, 132
MMR	Immunization (CVX): 3, 94 CPT: 90707, 90710 Evidence of disease: must have evidence of disease of each measles, mumps, and rubella on or before patient is 2 years old	N/A
Measles	Evidence of disease: POV or PCC Problem List (active or inactive) ICD-10: B05-; SNOMED data set PXRM BGP IPC MEASLES EVID	Immunization (CVX): 5 CPT: 90705
Mumps	Evidence of disease: POV or PCC Problem List (active or inactive) ICD-10: B26-; SNOMED data set PXRM BGP IPC MUMPS EVID	Immunization (CVX): 7 CPT: 90704
Rubella	Evidence of disease: POV or PCC Problem List (active or inactive) ICD-10: B06-; SNOMED data set PXRM BGP IPC RUBELLA EVID	Immunization (CVX): 6 CPT: 90706
Hib	3-dose series: Immunization (CVX) codes: 17, 49, 51 CPT: 90647, 90697, 90748 4-dose series: Immunization (CVX) codes: 48, 120, 146, 148 CPT: 90644, 90648, 90698	N/A
Hepatitis B	Immunization (CVX) codes: 8, 44, 45, 51, 110, 146 CPT: 90697, 90723, 90740, 90744, 90747, 90748 Evidence of disease: POV or PCC Problem List (active or inactive) ICD-10: B16.0, B16.1, B16.2, B16.9, B17.0, B18.0, B18.1, B19.10, B19.11; SNOMED data set PXRM BGP IPC HEP B EVID	Immunization (CVX) codes: 42, 43, 102, 104, 132, 148 CPT: 90745
Varicella	Immunization (CVX) codes: 21, 94 CPT: 90710, 90716 Evidence of disease: POV or Problem List (active or inactive) ICD-10: B01-, B02-; SNOMED data set PXRM BGP IPC VZV EVID	N/A
Pneumococcal	Immunization (CVX) codes: 109, 133, 152 CPT: 90670	Immunization (CVX) codes: 33, 100 CPT: 90669
Hepatitis A	Immunization (CVX) codes: 31, 83, 85 CPT: 90633 Evidence of disease: POV or Problem List (active or inactive) ICD-10: B15.0, B15.9; SNOMED data set PXRM BGP IPC HEP A EVID	Immunization (CVX) codes: 52, 84, 104

Vaccine	eCQM-Specified Applicable Code(s)	Other Codes to Check (IHS-Specified Codes)
Rotavirus	2-dose series: Immunization (CVX) codes: 119 CPT: 90681 3-dose series: Immunization (CVX) codes: 116, 122 CPT: 90680	3-dose series: Immunization (CVX) codes: 74
Influenza	Immunization (CVX) codes: 88, 140, 141, 150, 153, 155, 158, 161, 171, 186 Immunization CPT: 90655, 90657, 90661, 90662, 90673, 90674, 90685, 90686, 90687, 90688, 90756 LAIV Immunization (CVX) codes: 111, 149 LAIV CPT: 90660, 90672	Immunization (CVX) codes: 15, 16, 144, 151, 155, 166, 168, 185

5.2.6.3 Logic for Section D: Cervical Cancer Screening

This section (**Table 6B, Line 11**) reports on the number of women 24–64 years of age who have not had a hysterectomy and who have a cervix and the number of those women who received one or more documented Pap tests during the report period or during the two calendar years prior to the report period or an HPV test during the report period or during the four calendar years prior to the report period for women 30–64 years of age, and who had at least one medical visit during the reporting year. Because of the difficulty in obtaining records from third parties, it is likely that a number of women will not be able to be counted as compliant, even though the health center has referred the patient for services.

Note: Detailed patient lists can be produced for "All Female Patients 24-64 w/Pap Test (MU/LST/LST2/A-D/PAP1) and All Female Patients 24-64 w/o Pap Test (MU/LST/LST2/A-D/PAP2) to assist sites with verifying the information reported by RPMS UDS.

Total Number of Female Patients 24-64 Years of Age, Column (A)

This column includes all females who are 24–64 years of age and had at least one medical visit during the reporting period. Women who have had a hysterectomy and who have no residual cervix or a congenital or acquired absence of cervix and for whom the administrative data does not indicate a Pap test was performed are *excluded* from the count.

Exclusions

Women with hospice indicator or patients receiving palliative care during the Report Period or who have had a hysterectomy with no residual cervix or a congenital or acquired absence of cervix. Look for evidence of a hysterectomy as far back as possible in the patient's history, through either administrative data or medical record review. See Table 5-28 for specific Hysterectomy definitions.

Note: Because very few health centers perform hysterectomies the chance of finding these **CPT** codes is small. The record may, however, contain textual reference to the procedure, and should be searched for this in the event no current Pap test is identified.

Table 5-28: Table 6B, Section D, Pap Test exclusion eCQM-defined and IHS-specific codes—**Pap Test Exclusion Definitions**

Topic	eCQM-Specified Applicable Code(s)	Other Codes to Check (IHS-Specified Codes)
Hospice	SNOMED: Data set PXRM BGP IPC INPT ENC (Inpatient encounter) with DISCHARGE SNOMED CT data set PXRM BGP IPC DISCHG HOSPICE (discharge to home or health care facility for hospice care). POV or Problem List (active only): SNOMED data set PXRM BGP IPC HOSPICE (hospice care ambulatory). CPT: 99377, 99378, G0182, G9473, G9474, G9475, G9476, G9477, G9478, G9479, Q5003, Q5004, Q5005, Q5006, Q5007, Q5008, Q5010, S9126, T2042, T2043, T2044, T2045, T2046	N/A
Palliative Care	ICD-10: Z51.5 HCPCS: G9054, M1017 SNOMED: SNOMED data set PXRM BGP ECQM PALLIATIVE ENC	N/A
Hysterectomy	CPT: 51925, 56308, 57530, 57531, 57540, 57545, 57550, 57555, 57556, 58150, 58152, 58200, 58210, 58240, 58260, 58262, 58263, 58267, 58270, 58275, 58280, 58285, 58290-58294, 58548, 58550, 58552-58554, 58570-58573, 58575, 58951, 58953, 58954, 58956, 59135 POV ICD-9: 618.5, 752.43, V88.01, V88.03; ICD-10: N99.3, Z12.72, Z90.710, Z90.712, Q51.5 Procedure ICD-9: 68.4-68.8; ICD-10: OUTC*ZZ	Women's Health: Any procedure called Hysterectomy
Congenital Absence of Cervix	SNOMED : SNOMED data set PXRM BGP ECQM NO CERVIX	N/A

This column contains the number of charts to be sampled equaling the total number of patients who fit the criteria. Women who have met the exclusion criteria will not be included in the count for this column. The number reported by RMPS UDS will match the number in **Column (A)**.

Number of Patients Tested, Column (C)

This column contains the number of female patients who received one or more Pap tests and met all of the criteria in a three-year period from 2022 through 2024 or who were 30 years of age or older at the time of the visit who received an HPV test during the measurement year or during the four calendar years prior to the measurement year (2020 through 2024). Documentation in the medical record must include a note indicating the date the test was performed and the result of the finding.

The Pap test may have been performed at the reporting or another facility. Patients whose charts note a referral to a third party, but which do not include a copy of the laboratory report or a report of some form from the clinician/clinic that provided the test, or unsubstantiated statements from patients that cannot be backed up with documentation are not included in the count. See Table 5-29 for specific Pap test definitions.

Table 5-29: Table 6B, Section D, Pap Test eCQM-defined and IHS-specific codes-Pap Test Definitions

eCQM-Specified Applicable Code(s)	Other Codes to Check (IHS-Specified Codes)
LOINC : 10524-7, 18500-9, 19762-4, 19764-0, 19765-7, 19766-5, 19774-9, 33717-0, 47527-7,	V Lab: Any lab test of PAP SMEAR, LOINC taxonomy BGP PAP LOINC CODES
47528-5 V Lab: Site-defined taxonomy BGP PAP SMEAR TAX	CPT : 88141-88155, 88164-88167, 88174-88175, G0123, G0124, G0141, G0143, G0144, G0145, G0147, G0148, P3000, P3001, Q0091
	Women's Health: Any procedure called PAP SMEAR

Table 5-30: Table 6B, Section D, HPV Test eCQM-defined and IHS-specific codes-HPV Test Definitions

eCQM-Specified Applicable Code(s)	Other Codes to Check (IHS-Specified Codes)
LOINC: 21440-3, 30167-1, 38372-9, 59263-4, 59264-2, 59420-0, 69002-4, 71431-1, 75694-0, 77379-6, 77399-4, 77400-0, 82354-2, 82456-5, 82675-0, 95539-3 V Lab: Site-defined taxonomy BGP HPV TESTS TAX	V Lab: Any lab test of HPV, LOINC taxonomy BGP HPV LOINC CODES CPT: 87620 through 87622 (old codes), 87623 through 87625 ICD-9: 079.4, 795.05, 795.09, 795.15, 795.19, 796.75, 796.79, V73.81 ICD-10: B97.7, R85.618, R85.81, R85.82, R87.628, R87.810, R87.811, R87.820, R87.821, Z11.51 Women's Health: Any procedure called HPV Screen and where the result does NOT have "ERROR/DISREGARD"; or any procedure called Pap Smear and where the HPV field equals Yes

5.2.6.4 Logic for Section D: Breast Cancer Screening

This section (**Table 6B, Line 11a**) reports on the number of women 52–74 years of age who have not had a bilateral mastectomy or one right mastectomy and one left mastectomy and the number of those women who received one or more mammograms any time on or between October 1 two years prior to the measurement period and the end of the measurement period, and who had at least one medical visit during the reporting year. Because of the difficulty in obtaining records from third parties, it is likely that a number of women will not be able to be counted as compliant, even though the health center has referred the patient for services.

Note: Detailed patient lists can be produced for All Female Patients 52-74 w/Mammogram (MU/LST/LST2/A-D/MAM1) and All Female Patients 52-74 w/o Mammogram (MU/LST/LST2/A-D/MAM2) to assist sites with verifying the information reported by RPMS UDS.

Total Number of Female Patients 52-74 Years of Age, Column (A)

This column includes all females who are 52–74 years of age and had at least one medical visit during the reporting period. Women who have had a bilateral mastectomy or one right mastectomy and one left mastectomy, have a hospice indicator, are 66 and older and are in long-term care or with advanced illness and frailty are *excluded* from the count.

Exclusions

Women with hospice indicator or patients receiving palliative care during the Report Period or who have had a bilateral mastectomy or one right mastectomy and one left mastectomy or are 66 and older and are in long-term care or with advanced illness and frailty. Advanced illness and frailty is defined as patients who have both of the following: 1) Frailty device, diagnosis, encounter, or symptom during the report period, and 2) two or more outpatient encounters with advanced illness diagnosis, inpatient encounter with advanced illness diagnosis, or dementia medications in the past two years. Look for evidence of a bilateral mastectomy or two separate unilateral mastectomies as far back as possible in the patient's history, through either administrative data or medical record review. See Table 5-31 for specific mastectomy definitions.

Note: Because very few health centers perform mastectomies, the chance of finding these **CPT** codes is small. The record may, however, contain textual reference to the procedure, and should be searched for this in the event no current Mammogram is identified.

Table 5-31: Table 6B, Section D, Mammogram exclusion eCQM-defined and IHS-specific codes— **Mammogram Exclusion Definitions**

Topic	eCQM-Specified Applicable Code(s)
Hospice	SNOMED: Data set PXRM BGP IPC INPT ENC (Inpatient encounter) with DISCHARGE SNOMED CT data set PXRM BGP IPC DISCHG HOSPICE (discharge to home or health care facility for hospice care). POV or Problem List (active only): SNOMED data set PXRM BGP IPC HOSPICE (hospice care ambulatory). CPT: 99377, 99378, G0182, G9473, G9474, G9475, G9476, G9477, G9478, G9479, Q5003, Q5004, Q5005, Q5006, Q5007, Q5008, Q5010, S9126, T2042, T2043, T2044, T2045, T2046
Palliative Care	ICD-10: Z51.5 HCPCS: G9054, M1017 SNOMED: SNOMED data set PXRM BGP ECQM PALLIATIVE ENC
Bilateral Mastectomy	POV ICD-10: Z90.13 Procedure ICD-9: 85.42, 85.44, 85.46, 85.48; ICD-10: 0HTV0ZZ
Right Mastectomy	POV ICD-10: Z90.11 SNOMED: 137681000119108, 429242008 Procedure ICD-10: 0HTT0ZZ Unilateral mastectomy with unspecified laterality • ICD-9: V45.71 • ICD-10: Z90.10 • SNOMED data set PXRM BGP IPC UNI MAST DXS with anatomical location site: right (SNOMED 24028007)

Topic	eCQM-Specified Applicable Code(s)
Left Mastectomy	POV ICD-10: Z90.12 SNOMED: 137671000119105, 429009003 Procedure ICD-10: 0HTU0ZZ Unilateral mastectomy with unspecified laterality • ICD-9: V45.71 • ICD-10: Z90.10 SNOMED data set PXRM BGP IPC UNI MAST DXS with anatomical location site: left (SNOMED 7771000)
Long-term Care	Nursing Facility Visit CPT: 99304, 99305, 99306, 99307, 99308, 99309, 99310, 99315, 99316, 99318, G9685 SNOMED: 160734000
Frailty Device	SNOMED: data set PXRM BGP ECQM FRAILTY DEVICE

Topic	eCQM-Specified Applicable Code(s)
Frailty	POV or Problem List (active only):
Diagnosis	 ICD-10: L89.001, L89.002, L89.003, L89.004, L89.006, L89.009, L89.010, L89.011, L89.012, L89.013, L89.014, L89.016, L89.019, L89.020, L89.021, L89.022, L89.023, L89.024, L89.026, L89.029, L89.100, L89.101, L89.101, L89.102, L89.103, L89.104, L89.106, L89.109, L89.110, L89.111, L89.112, L89.113, L89.114, L89.116, L89.119, L89.120, L89.121, L89.122, L89.123, L89.124, L89.126, L89.129, L89.130, L89.131, L89.132, L89.133, L89.134, L89.136, L89.139, L89.144, L89.141, L89.141, L89.141, L89.141, L89.141, L89.143, L89.144, L89.146, L89.149, L89.150, L89.151, L89.152, L89.153, L89.154, L89.209, L89.201, L89.201, L89.202, L89.203, L89.204, L89.206, L89.209, L89.221, L89.221, L89.223, L89.224, L89.226, L89.229, L89.300, L89.301, L89.302, L89.303, L89.304, L89.306, L89.309, L89.310, L89.311, L89.312, L89.313, L89.304, L89.306, L89.309, L89.311, L89.312, L89.313, L89.304, L89.306, L89.309, L89.321, L89.322, L89.323, L89.324, L89.326, L89.329, L89.400, L89.41, L89.42, L89.43, L89.44, L89.45, L89.46, L89.500, L89.501, L89.502, L89.503, L89.504, L89.506, L89.509, L89.501, L89.501, L89.502, L89.503, L89.504, L89.509, L89.501, L89.511, L89.512, L89.513, L89.514, L89.516, L89.519, L89.520, L89.521, L89.522, L89.523, L89.524, L89.526, L89.529, L89.600, L89.601, L89.601, L89.601, L89.601, L89.601, L89.602, L89.603, L89.604, L89.601, L89.602, L89.603, L89.604, L89.609, L89.601, L89.601, L89.602, L89.603, L89.604, L89.609, L89.801, L89.802, L89.804, L89.804, L89.809, L89.90, L89.91, L89.92, L89.831, L89.844, L89.846, L89.626, L89.629, L89.810, L89.811, L89.812, L89.813, L89.814, L89.899, L89.90, L89.91, L89.92, L89.893, L89.894, L89.896, L89.899, L89.602, L89.603, L89.804, L89.606, L89.607, L8
Frailty	CPT: 99504, 99509, G0162, G0299, G0300, G0493, G0494, S0271, S0311, S9123,
Encounter	S9124, T1000, T1001, T1002, T1003, T1004, T1005, T1019, T1020, T1021, T1022, T1030, T1031
Frailty	POV or Problem List (active only):
Symptom	• ICD-10: R26.0, R26.1, R26.2, R26.89, R26.9, R41.81, R53.1, R53.81, R53.83, R54, R62.7, R63.4, R63.6, R64
	SNOMED: PXRM BGP ECQM FRAILTY SYMPTOM

Topic	eCQM-Specified Applicable Code(s)	
Outpatient	Outpatient:	
Encounter	CPT: 99201, 99202, 99203, 99204, 99205, 99211, 99212, 99213, 99214, 99215, 99241, 99242, 99243, 99244, 99245, 99341, 99342, 99343, 99344, 99345, 99347, 99348, 99349, 99350, 99381, 99382, 99383, 99384, 99385, 99386, 99387, 99391, 99392, 99393, 99394, 99395, 99396, 99397, 99401, 99402, 99403, 99404, 99411, 99412, 99429, 99455, 99456, 99483, G0402, G0438, G0439, G0463, T1015	
	SNOMED: PXRM BGP ECQM ECQM OUTPATIENT	
	Observation:	
	• CPT : 99217, 99218, 99219, 99220	
	Emergency Department:	
	• CPT : 99281, 99282, 99283, 99284, 99285	
	• SNOMED: 4525004	
	Nonacute Inpatient:	
	• CPT: 99304, 99305, 99306, 99307, 99308, 99309, 99310, 99315, 99316, 99318, 99324, 99325, 99326, 99327, 99328, 99334, 99335, 99336, 99337	
	SNOMED: PXRM BGP ECQM NONACUTE IP	
Inpatient Encounter	Service Category: I or H CPT: 99221, 99222, 99223, 99231, 99232, 99233, 99238, 99239, 99251, 99252, 99253, 99254, 99255, 99291 SNOMED: PXRM BGP ECQM ACUTE IP	
Advanced	POV or Problem List (active only):	
Illness	• ICD-10: A81.00, A81.01, A81.09, C25.0, C25.1, C25.2, C25.3, C25.4, C25.7, C25.8, C25.9, C71.0, C71.1, C71.2, C71.3, C71.4, C71.5, C71.6, C71.7, C71.8, C71.9, C77.0, C77.1, C77.2, C77.3, C77.4, C77.5, C77.8, C77.9, C78.00, C78.01, C78.02, C78.1, C78.2, C78.30, C78.39, C78.4, C78.5, C78.6, C78.7, C78.80, C78.89, C79.00, C79.01, C79.02, C79.10, C79.11, C79.19, C79.2, C79.31, C79.32, C79.40, C79.49, C79.51, C79.52, C79.60, C79.61, C79.62, C79.63, C79.70, C79.71, C79.72, C79.81, C79.82, C79.89, C79.9, C91.00, C91.02, C92.00, C92.02, C93.00, C93.02, C93.90, C93.92, C93.Z0, C93.Z2, C94.30, C94.32, F01.50, F01.51, F02.80, F02.81, F03.90, F03.91, F04, F10.27, F10.96, F10.97, G10, G12.21, G20, G30.0, G30.1, G30.8, G30.9, G31.01, G31.09, G31.83, G35, I09.81, I11.0, I12.0, I13.0, I13.11, I13.2, I50.1, I50.20, I50.21, I50.22, I50.23, I50.30, I50.31, I50.32, I50.33, I50.40, I50.41, I50.42, I50.43, I50.810, I50.811, I50.812, I50.813, I50.814, I50.82, I50.83, I50.84, I50.89, I50.9, J43.0, J43.1, J43.2, J43.8, J43.9, J68.4, J84.10, J84.112, J84.17, J84.170, J84.178, J96.10, J96.11, J96.12, J96.20, J96.21, J96.22, J96.90, J96.91, J96.92, J98.2, J98.3, K70.10, K70.11, K70.2, K70.30, K70.31, K70.40, K70.41, K70.9, K74.0, K74.00, K74.01, K74.02, K74.1, K74.2, K74.4, K74.5, K74.60, K74.69, N18.5, N18.6	
	SNOMED: SNOMED data set PXRM BGP ECQM ADV ILLNESS	
Dementia Medications	Medication Taxonomy: BGP ECQM DEMENTIA MEDS (medications must not have a comment of RETURNED TO STOCK)	

This column contains the number of charts to be sampled equaling the total number of patients who fit the criteria. Women who have met the exclusion criteria will not be included in the count for this column. The number reported by RMPS UDS will match the number in **Column (A)**.

Number of Patients Tested, Column (C)

This column contains the number of female patients who received one or more mammograms and met all of the criteria any time on or between October 1 two years prior to the measurement period and the end of the measurement period. Documentation in the medical record must include a note indicating the date the test was performed and the result of the finding.

The mammogram may have been performed at the reporting or another facility. Patients whose charts note a referral to a third party, but which do not include a copy of the report of some form from the clinician/clinic that provided the test, or unsubstantiated statements from patients that cannot be backed up with documentation are not included in the count. See Table 5-32 for specific mammogram definitions.

Table 5-32: Table 6B, Section D, Mammogram eCQM-defined and IHS-specific codes–**Mammogram Definitions**

eCQM-Specified Applicable Code(s)	Other Codes to Check (IHS-Specified Codes)
LOINC: 24604-1, 24605-8, 24606-6, 24610-8, 26175-0, 26176-8, 26177-6, 26287-3, 26289-9, 26291-5, 26346-7, 26347-5, 26348-3, 26349-1, 26350-9, 26351-7, 36319-2, 36625-2, 36626-0, 36627-8, 36642-7, 36962-9, 37005-6, 37006-4, 37016-3, 37017-1, 37028-8, 37029-6, 37030-4, 37037-9, 37038-7, 37052-8, 37053-6, 37539-4, 37542-8, 37543-6, 37551-9, 37552-7, 37553-5, 37554-3, 37778-9, 37774-7, 37775-4, 38070-9, 38071-7, 38072-5, 38090-7, 38091-5, 38807-4, 38820-7, 38854-6, 38855-3, 39150-8, 39152-4, 39153-2, 39154-0, 42168-5, 42169-3, 42174-3, 42415-0, 42416-8, 46335-6, 46336-4, 46337-2, 46338-0, 46339-8, 46342-2, 46350-5, 46351-3, 46354-7, 46355-4, 46356-2, 46380-2, 48475-8, 48492-3, 69150-1, 69251-7, 69259-0, 72137-3, 72138-1, 72139-9, 72140-7, 72141-5, 72142-3, 86462-9, 86463-7, 91517-3, 91518-1, 91519-9, 91520-7, 91521-5, 91522-3	Women's Health: Any procedure called Mammogram Screening, Mammogram Dx Bilat, Mammogram Dx Unilat and where the mammogram result does NOT have ERROR/DISREGARD.
Radiology or CPT: 77052-77059, 77065-77067	

5.2.6.5 Logic for Section E: Weight Assessment and Counseling for Nutrition and Physical Activity for Children/Adolescents

This section (**Table 6B Line 12**) reports on the number of patients 3–17 years of age at the end of the report period with a documented height, weight, and BMI percentile, counseling for nutrition, and counseling for physical activity during report period. **All elements must be documented in the report year.**

Note: Detailed patient lists can be produced for All Patients 3-17 w/WT Assessment & Counseling (MU/LST/LST2/E-I/WAC1) and All Patients 3-17 w/o WT Assessment & Counseling (MU/LST/LST2/E-I/WAC2) to assist sites with verifying the information reported by RPMS UDS.

Total Patients Aged 3-17 on December 31, Column (A)

This column includes all patients who were born between January 1, 2006 and December 31, 2020 and had at least one medical visit during the reporting period.

Note: Denominator includes patients whose only visits were well child visits (99382–99384, 99392–99394).

Exclusions

Patients with hospice indicators during the Report Period or pregnant patients.

Table 5-33: Table 6B, Section E, Hospice eCQM-Defined Codes-Hospice Definition

eCQM-Specified Applicable Code(s)

SNOMED: Data set PXRM BGP IPC INPT ENC (Inpatient encounter) with DISCHARGE SNOMED CT data set PXRM BGP IPC DISCHG HOSPICE (discharge to home or health care facility for hospice care).

CPT: 99377, 99378, G0182, G9473, G9474, G9475, G9476, G9477, G9478, G9479, Q5003, Q5004, Q5005, Q5006, Q5007, Q5008, Q5010, S9126, T2042, T2043, T2044, T2045, T2046

POV or Problem List (active only): SNOMED data set PXRM BGP IPC HOSPICE (hospice care ambulatory).

Number of Records Reviewed, Column (B)

This column contains the number of charts to be sampled equaling the total number of patients who fit the criteria. Patients who have met the exclusion criteria will not be included in the count for this column. The number reported by RMPS UDS will match the number in **Column (A)**.

Number of Patients with Counseling and BMI Documented, Column (C)

This column contains the number of patients who had a documented height, weight, and **Body Mass Index (BMI)** percentile, a documented counseling for nutrition, and a documented counseling for physical activity during the report period.

Note: The BMI is an actual percentile recorded; not just a BMI or Height + Weight. See Table 5-34 through Table 5-36 for specific definitions.

Table 5-34: Table 6B, Section E, Height, Weight, and BMI eCQM-defined

Characteristic	eCQM-Specified Applicable Code(s)	Other Codes to Check (IHS-Specified Codes)
Height	LOINC: 3137-7, 8302-2, 8306-3, 8307-1, 8308-9	Measurement value (HT)
Weight	LOINC : 18833-4, 29463-7, 3141-9, 3142-7, 8341-0, 8349-3, 8350-1, 8351-9	Measurement value (WT)
BMI Percentile	LOINC: 59574-4, 59575-1, 59576-9	Measurement value (BMIP)

Table 5-35: Table 6B, Section E, **Counseling for Nutrition Definition** eCQM-defined and IHS-specific codes

eCQM-Specified Applicable Code(s)	Other Codes to Check (IHS-Specified Codes)
CPT: 97802-97804 SNOMED: Data set PXRM BGP IPC NUTRITION	Patient Education: Codes ending "-N" (Nutrition) or "-MNT" (or old code "-DT" [Diet]) or containing 97802-97804 or SNOMED codes in data set PXRM BGP IPC NUTRITION

Table 5-36: Table 6B, Section E, Counseling for Physical Activity eCQM-defined and IHS-specific codes

eCQM-Specified Applicable Code(s)	Other Codes to Check (IHS-Specified Codes)
SNOMED : Data set PXRM BGP IPC PHYS ACT	Patient Education: Codes ending "-EX" (Exercise) or containing SNOMED codes in data set PXRM BGP IPC PHYS ACT

5.2.6.6 Logic for Section F: Preventative Care and Screening: Body Mass Index (BMI) Screening and Follow-up

This section (**Table 6B, Line 13**) reports on the number of patients 18 years of age and older with a documented BMI during the report period, and if they were overweight or underweight (BMI is outside of normal parameters) for any of their documented BMIs during the report period, patient had a follow-up plan documented during the report period.

Note: Detailed patient lists can be produced for All Patients 18+ w/BMI & over/underweight w/plan (MU/LST/LST2/E-I/AWS1) and All Patients 18+ w/o BMI or w/o follow-up plan (MU/LST/LST2/E-I/AWS2) to assist sites with verifying the information reported by RPMS UDS.

Total Number of Patients Age 18 and Over, Column (A)

This column includes all patients who were ages 18 years and older during their most recent visit during the report period, were last seen after their 18th birthday, and had at least one medical visit during the reporting period in a medical setting that had equipment present to measure height and weight.

Exclusions and Exceptions

Pregnant patients, patients receiving hospice or palliative care, patients in an urgent or emergent medical situation where time is of the essence and to delay treatment would jeopardize the patient's health status are excluded from the denominator. Patients with any other reason documented in the medical record by the provider explaining why BMI measurement was not appropriate or refusing measurement of height and/or weight will be excluded from the denominator if they also do not meet the numerator criteria.

Table 5-37: Table 6B, Section F, eCQM-defined denominator exclusions

Topic	eCQM-Specified Applicable Code(s)	Other Codes to Check (IHS-Specified Codes)
Hospice	SNOMED: Data set PXRM BGP IPC INPT ENC (Inpatient encounter) with DISCHARGE SNOMED CT data set PXRM BGP IPC DISCHG HOSPICE (discharge to home or health care facility for hospice care). POV or Problem List (active only): SNOMED data set PXRM BGP IPC HOSPICE (hospice care ambulatory). CPT: 99377, 99378, G0182, G9473, G9474, G9475, G9476, G9477, G9478, G9479, Q5003, Q5004, Q5005, Q5006, Q5007, Q5008, Q5010, S9126, T2042, T2043, T2044, T2045, T2046	N/A
Palliative Care	ICD-10: Z51.5 HCPCS: G9054, M1017 SNOMED:SNOMED data set PXRM BGP ECQM PALLIATIVE ENC	N/A
Patient Refusal	N/A	Refusals include REF (refused), NMI (not medically indicated) and UAS (unable to screen) for height, weight, or BMI and must be documented during the past year.

Topic	eCQM-Specified Applicable Code(s)	Other Codes to Check (IHS-Specified Codes)
Medical Reason or Other Reason Not Done	N/A	Refusals include NMI (not medically indicated) and UAS (unable to screen) for Above Normal Follow-up or Below Normal Follow-up and must be documented during the past year.

This column contains the number of charts to be sampled equaling the total number of patients who fit the criteria. Patients who have met the exclusion criteria will not be included in the count for this column. The number reported by RMPS UDS will match the number in **Column (A)**.

Number of Patients with BMI Charted and Follow-Up Plan Documented as Appropriate, Column (C)

This column contains the number of patients who had a documented **Body Mass Index (BMI)** during the report period, and if the patient was overweight or underweight (BMI is outside of normal parameters) for any of their documented BMIs during the report period, had a follow-up plan documented during the report period.

Table 5-38: Table 6B, Section F, BPHC-Defined³⁴ Overweight/Underweight

Characteristic	Age 18+ Definition
Overweight	BMI greater than or equal to (≥) 25
	ICD-10: E66.*
	SNOMED : SNOMED data set PXRM BGP ECQM OVERWEIGHT
Underweight	BMI less than (<) 18.5
	ICD-10: R63.6
	SNOMED: SNOMED data set PXRM BGP ECQM UNDERWEIGHT

³⁴ BPHC Uniform Data System Manual, 2024 Revision, p. 103.

Table 5-39: Table 6B, Section F, **Follow-up Plan for Overweight/Underweight** eCQM-defined IHS-specific codes

Topic	eCQM-Specified Applicable Code(s)	Other Codes to Check (IHS-Specified Codes)
Follow-up Plan for Overweight	CPT: 43644, 43645, 43659, 43770, 43771, 43772, 43773, 43774, 43842, 43843, 43845, 43846, 43847, 43848, 43886, 43888, 97802, 97803, 97804, 98960, 99078, 99401, 99402, G0270, G0271, G0447, G0473, S9449, S9451, S9452, S9470, G0270, G0271 ICD-10: Z71.3 SNOMED: SNOMED data set PXRM BGP IPC ABOVE NORM; SNOMED data set PXRM BGP IPC WT ASMT REFER with reason: Overweight (SNOMED data set PXRM BGP IPC OVERWEIGHT) Medications: Medications defined with medication taxonomy BGP IPC ABOVE NORMAL MEDS (medications must not have a comment of RETURNED TO STOCK)	Patient Education: Codes ending "-EX" (Exercise), "-LA" (lifestyle adaptation), "-N" (Nutrition) or "-MNT" (or old code "-DT" [Diet]), or containing "OBS-" (obesity), or containing Z71.3 Provider Codes: Primary or Secondary codes 07, 29 Clinic Codes: 67 (dietary) or 36 (WIC)
Follow-up Plan for Underweight	CPT: 97802, 97803, 97804, 98960, 99078, 99401, 99402, S9449, S9452, S9470 ICD-10: Z71.3 SNOMED: SNOMED data set PXRM BGP IPC BELOW NORM; SNOMED data set PXRM BGP IPC WT ASMT REFER with reason: Underweight (SNOMED data set PXRM BGP IPC UNDERWEIGHT) Medications: Medications defined with medication taxonomy BGP IPC BELOW NORMAL MEDS (medications must not have a comment of RETURNED TO STOCK)	Patient Education: Codes ending "-EX" (Exercise), "-LA" (lifestyle adaptation), "-N" (Nutrition) or "-MNT" (or old code "-DT" [Diet]), or containing "OBS-" (obesity), or containing Z71.3 Provider Codes: Primary or Secondary codes 07, 29 Clinic Codes: 67 (dietary) or 36 (WIC)

5.2.6.7 Logic for Section G: Preventative Care and Screening: Tobacco Use: Screening and Cessation Intervention

This section (**Table 6B**, **Line 14a**) reports on the number of patients 18 years of age and older who were screened for tobacco use at least once during the measurement year *and* who received cessation counseling intervention and/or pharmacotherapy if identified as a tobacco user.

Note: Detailed patient lists can be produced for All Patients 18+ w/tobacco use scrn & cessation (MU/LST/LST2/E-I/TUA1) and All Patients 18+ w/o tobacco use scrn or cessation (MU/LST/LST2/E-I/TUA2) to assist sites with verifying the information reported by RPMS UDS.

Total Patients Age 18 and Over, Column (A)

This column includes all patients who were ages 18 years and older at the beginning of the report period, were ever seen after their 18th birthday, and had at least one preventative medical visit during the reporting period or at least two medical visits during the reporting period.

Preventative Medical Visit Definition

Table 5-40: Table 6B, Section G, Preventative Medical Visit eCQM-defined codes

eCQM-Specified Applicable Code(s)

CPT: 97802, 97803, 97804, 99024, 99385, 99386, 99387, 99395, 99396, 99397, 99401, 99402, 99403, 99404, 99411, 99412, 99429, G0270, G0271, G0438, G0439, G0447, S9449, S9452, S9470 **SNOMED**: PXRM BGP ECQM PREV MED VISIT

Exclusions

Patients with a hospice indicator during the Report Period are excluded from the denominator.

Denominator Exclusion Definition

Table 5-41: Table 6B, Section G, Denominator Exclusion eCQM-defined codes

eCQM-Specified Applicable Code(s)

SNOMED: Data set PXRM BGP IPC INPT ENC (Inpatient encounter) with DISCHARGE SNOMED CT data set PXRM BGP IPC DISCHG HOSPICE (discharge to home or health care facility for hospice care).

CPT: 99377, 99378, G0182, G9473, G9474, G9475, G9476, G9477, G9478, G9479, Q5003, Q5004, Q5005, Q5006, Q5007, Q5008, Q5010, S9126, T2042, T2043, T2044, T2045, T2046

POV or Problem List (active only): SNOMED data set PXRM BGP IPC HOSPICE (hospice care ambulatory).

Number of Records Reviewed, Column (B)

This column contains the number of charts to be sampled equaling the total number of patients who fit the criteria. The number reported by RMPS UDS will match the number in **Column (A)**.

Number of Patients Assessed for Tobacco Use and Provided Intervention if a Tobacco User, Column (C)

This column contains the number of patients who were queried about their tobacco use one or more times during the report period and received tobacco cessation counseling intervention and/or pharmacotherapy during the report period or in the six months prior to the report period if identified as a tobacco user. If a patient has multiple tobacco use screenings during the report period, use the most recent screening that has a documented status of tobacco user or non-user.

- **Tobacco Use Assessment** requires documentation that provider or support staff asked the patient if they used tobacco and the patient's response. See tables for specific definitions.
- **Tobacco User** is defined by any of the codes shown in the table below documented during the report period. See Table 5-42, Table 5-43, and Table 5-44 for specific definitions.
- Tobacco Cessation Intervention requires documentation that the patient identified as a tobacco user received tobacco use cessation services or received an order for (a prescription or a recommendation to purchase) a smoking cessation medication; this medication may be a prescription or an Over the Counter (OTC) product or were found to be on (using) a smoking cessation agent. Cessation counseling intervention for a tobacco user must occur during the measurement year or in the six months prior to the measurement year. If the cessation intervention is pharmacotherapy, then the prescription must be active (one that has not expired). See Table 5-42, Table 5-43, and Table 5-44 for specific definitions.

Table 5-42: Table 6B, Section G, Tobacco Use Assessment eCQM-defined and IHS-specific codes

eCQM-Specified Applicable Code(s)	Other Codes to Check (IHS-Specified Codes)
SNOMED: PXRM BGP ECQM TOBACCO USER and PXRM BGP ECQM TOB NON USER	Health Factors: TOBACCO (SMOKING) and TOBACCO (SMOKELESS-CHEWING/DIP) categories: Current Smokeless, Current Smoker, status unknown, Current smoker, every day, Current smoker, some day, Heavy Tobacco Smoker, Light Tobacco Smoker, Previous (former) smoker, Cessation-Smoker, Previous (former) smokeless, Cessation-Smokeless, Never smoked, Never used smokeless tobacco CPT:1034F, 1035F ICD-10: F17.2*0, F17.2*3, F17.2*8, F17.2*9, O99.33*, Z72.0

Table 5-43: Table 6B, Section G, Tobacco Users eCQM-defined and IHS-specific codes

eCQM-Specified Applicable Code(s)	Other Codes to Check (IHS-Specified Codes)
SNOMED: PXRM BGP ECQM TOBACCO USER	Health Factors: TOBACCO (SMOKING) and TOBACCO (SMOKELESS-CHEWING/DIP) categories: Current Smokeless, Current Smoker, status unknown, Current smoker, every day, Current smoker, some day, Heavy Tobacco Smoker, or Light Tobacco Smoker CPT: 1034F, 1035F ICD-10: F17.2*0, F17.2*3, F17.2*8, F17.2*9, O99.33*, Z72.0

Table 5-44: Table 6B, Section G, Tobacco Non-Users eCQM-defined and IHS-specific codes

eCQM-Specified Applicable Code(s)	Other Codes to Check (IHS-Specified Codes)
SNOMED: PXRM BGP ECQM TOB NON USER	Health Factors: TOBACCO (SMOKING) and TOBACCO (SMOKELESS-CHEWING/DIP) categories: Previous (former) smoker, Cessation-Smoker, Previous (former) smokeless, Cessation-Smokeless, Never smoked, Never used smokeless tobacco

Table 5-45: Table 6B, Section G, **Tobacco Cessation Intervention** eCQM-defined and IHS-specific codes

eCQM-Specified Applicable Code(s)	Other Codes to Check (IHS-Specified Codes)
CPT: 99406, 99407, 4000F, 4001F SNOMED: PXRM BGP ECQM TOB CESSATION Tobacco Cessation Prescription: Documented prescription for a smoking cessation medication (this may be an actual prescription or recommendation of an Over-The-Counter cessation medication) or been on or currently using a smoking cessation agent/medication during the report period.	Patient Education: Codes containing "TO-", "- TO", "-SHS", 99406, 99407, 4000F, 4001F or begins with SNOMED data sets PXRM BGP ECQM TOBACCO USER, PXRM BGP ECQM TOB NON USER or PXRM BGP ECQM TOB CESSATION Clinic Code: 94

5.2.6.8 Logic for Section H: Statin Therapy for the Prevention and Treatment of Cardiovascular Disease

This section (**Table 6B Line 17**) reports on the number of patients considered high risk for cardiovascular events who were prescribed or were on statin therapy during the report period.

Note: Detailed patient lists can be produced for All ASCVD high-risk patients w/ Statin Therapy (MU/LST/LST2/E-I/STN1) and All ASCVD high-risk patients w/o Statin Therapy (MU/LST/LST2/E-I/STN2) to assist sites with verifying the information reported by RPMS UDS.

Total Patients at High Risk of Cardiovascular Events, Column (A)

This column includes all patients with clinical atherosclerotic cardiovascular disease (ASCVD) or patients age 20 and older at the beginning of the report period who have ever had a fasting or direct low-density lipoprotein cholesterol (LDL-C) level greater than or equal to (≥) 190 mg/dL or were previously diagnosed with or currently have an active diagnosis of familial hypercholesterolemia, or patients age 40–75 at the beginning of the report period with a diagnosis of diabetes, and who had at least one medical visit during the reporting year. ASCVD diagnosis defined as an active diagnosis of any of the following prior to the end of the report period (POV/Procedure or Problem List entry where the status is not Inactive or Deleted), or an ASCVD procedure (CABG, PCI, or Carotid Intervention) ever. See Table 5-46 for ASCVD definition.

Exclusions and Exceptions

The following patients will be excluded from the denominator:

- Patients who are breastfeeding during the report period.
- Patients who have a diagnosis of rhabdomyolysis during the report period.

The following patients will be excluded from the denominator if they do not also meet the numerator criteria:

- Patients with statin-associated muscle symptoms or an allergy to statin medication during the report period.
- Patients who are receiving hospice or palliative care during the report period.
- Patients with active liver disease or hepatic disease (including Hepatitis A or B
 [POV or Problem List entry where the status is not Inactive or Deleted]) or
 insufficiency.
- Patients with end-stage renal disease (ESRD).
- Patients with documentation of a medical reason for not being prescribed statin therapy during the Report Period.

Table 5-46: Table 6B, Section H, ASCVD eCQM-defined codes

Topic	eCQM-Specified Applicable Code(s)	Other Codes to Check (IHS-Specified Codes)
Myocardial Infarction	ICD-9: 410.* ICD-10: I21-, I22- SNOMED: SNOMED data set PXRM BGP ECQM MI	N/A

Topic	eCQM-Specified Applicable Code(s)	Other Codes to Check (IHS-Specified Codes)
Cerebrovascular disease, Stroke, TIA	ICD-9: 433.00, 433.01, 433.10, 433.11, 433.20, 433.21, 433.30, 433.31, 433.80, 433.81, 433.90, 433.91, 434.00, 434.01, 434.10, 434.11, 434.90, 434.91, 435.0, 435.1, 435.3, 435.8, 435.9, 436, 437.1, 438.0, 438.10, 438.11, 438.12, 438.13, 438.14, 438.19, 438.20, 438.21, 438.22, 438.30, 438.31, 438.32, 438.40, 438.41, 438.42, 438.50, 438.51, 438.52, 438.53, 438.6, 438.7, 438.81, 438.82, 438.83, 438.84, 438.85, 438.89, 438.9, V12.54 ICD-10: G45.0-G45.2, G45.8, G45.9, G46.0-G46.8, I63.*, I69.*, Z86.73 SNOMED: SNOMED data set PXRM BGP ECQM CD STROKE TIA	N/A
Atherosclerosis and Peripheral Arterial Disease	ICD-9: 414.0*, 414.3, 414.4, 437.0, 440.* ICD-10: E08.51, E08.52, E09.51, E09.52, I25.1*, I25.700-I25.812, I25.83-I25.89, I67.2, I70.* SNOMED: SNOMED data set PXRM BGP ECQM ARTERIAL DIS	N/A
Ischemic Heart Disease or Other Related Diagnoses	ICD-9: 411.0, 411.1, 411.81, 411.89, 414.2, 414.8, 414.9 ICD-10: I23.0, I23.1, I23.2, I23.3, I23.4, I23.5, I23.6, I23.8, I24.0, I24.8, I24.9, I25.5, I25.6, I25.82, I25.89, I25.9 SNOMED: SNOMED data set PXRM BGP ECQM ISCHEM HEART DIS	N/A
Stable and Unstable Angina	ICD-9: 411.0, 411.1, 413.0, 413.9, 429.79 ICD-10: I20.0, I20.1, I20.8, I20.9, I23.7 SNOMED: SNOMED data set PXRM BGP ECQM ANGINA	N/A
CABG	Procedure ICD-9: 36.10, 36.11, 36.12, 36.13, 36.14, 36.15, 36.16, 36.17, 36.19	N/A

	Check (IHS-Specified Codes)
Procedure ICD-10: 0210083, 0210088, 0210089, 02100 021008F, 021008W, 0210093, 0210098, 0210099, 02100 021009F, 021009W, 02100A3, 02100A8, 02100A9, 02100AC, 02100JW, 02100JA3, 02100A8, 02100A9, 02100AC, 02100JF, 02100JW, 02100C3, 02100B8, 0210 02100AC, 02100JF, 02100JW, 02100C3, 02100Z8, 02100Z9, 02100ZC, 02100ZF, 0210344, 0210AB4, 0210 0210483, 0210488, 0210489, 021048C, 021048F, 02104 0210483, 0210498, 0210499, 02104AC, 02104AF, 02104AW, 02104JF, 02104W, 02104J3, 02104J8, 02104J9, 02104J9, 02104J9, 02104JF, 02104JF, 02104JW, 02104K3, 02104J8, 02104J9, 02104JF, 02104JF, 02104JW, 02104K3, 02104J8, 02104J8, 02104J9, 02104JF, 02104JF, 02104JW, 02104K3, 02104J8, 02104J8, 02104J9, 02104J9, 02104J9, 02104JF, 02104JF, 02104JW, 02104K3, 0210J0J3, 02110J0J0J0J0J0J0J0J0J0J0J0J0J0J0J0J0J0J	8C, 19C, 10J9, 10K9, 144, 8W, 19W, 1JC, 189, 1999, 183, 1993, 1903

Topic	eCQM-Specified Applicable Code(s)	Other Codes to Check (IHS-Specified Codes)
CABG (con't)	02134AC, 02134AF, 02134AW, 02134D4, 02134J3, 02134J8, 02134J9, 02134JC, 02134JF, 02134JW, 02134K3, 02134K8, 02134K9, 02134KC, 02134KF, 02134KW, 02134Z3, 02134Z8, 02134Z9, 02134ZC, 02134ZF SNOMED: SNOMED data set PXRM BGP ECQM CABG CPT: 33510-33514, 33516-33519, 33521-33523, 33533-33536, S2205, S2206, S2207, S2208, S2209	N/A
PCI	Procedure ICD-10: 0270346, 027034Z, 0270356, 027035Z, 0270366, 027036Z, 0270376, 027037Z, 02703D6, 02703DZ, 02703E6, 02703EZ, 02703F6, 02703FZ, 02703G6, 02703EZ, 02703T6, 02703TZ, 02703G6, 02703GZ, 0270456, 027045Z, 0270466, 027046Z, 0270476, 027047Z, 02704D6, 02704DZ, 02704E6, 02704EZ, 02704F6, 02704FZ, 02704G6, 02704FZ, 02704G6, 02704FZ, 02704FG, 02704FZ, 02704G6, 02704GZ, 02704TZ, 02704G6, 02704ZZ, 027134G, 02713ZZ, 027135G, 027135Z, 0271366, 02713EZ, 02713F6, 02713FZ, 02713G6, 02713EZ, 02713F6, 02713FZ, 02713G6, 02714ZZ, 02714F6, 02714FZ, 02714F6, 02714FZ, 02714F6, 02714FZ, 02714F6, 02714FZ, 02714F6, 02714FZ, 02714F6, 02714FZ, 02714G6, 02714FZ, 02714FG, 02714FZ, 02714G6, 02714FZ, 02714FG, 02714FZ, 02723FZ, 02723FG, 02723FZ, 02724FG, 02724FZ, 02724FG, 02724FZ, 02724FG, 02724FZ, 02724FG, 02724FZ, 02724FG, 02724FZ, 02733FG, 02723FZ, 02733FG, 02733FZ, 02733FG, 02733FZ, 02733FG, 02733FZ, 02733FG, 02733FZ, 02733FG, 02733FZ, 02733FG, 02733FZ, 02734FG, 02734FZ, 02734FG, 027	CPT: 92980, 92982, 92995

Topic	eCQM-Specified Applicable Code(s)	Other Codes to Check (IHS-Specified Codes)
Carotid Intervention	Procedure ICD-9: 00.61-00.65, 38.02, 38.12, 38.22, 38.30-38.32, 38.42, 39.22, 39.28, 88.41 Procedure ICD-10: 03*H***, 03*J***, 03*K***, 03*L***, 03*M***, 03*N***, 0G*6***, 0G*7***, 0G*8***, B3060ZZ, B3061ZZ, B306YZZ, B3070ZZ, B3071ZZ, B307YZZ, B3080ZZ, B3081ZZ, B308YZZ, B3160ZZ, B3161ZZ, B316YZZ, B3170ZZ, B3171ZZ, B317YZZ, B3180ZZ, B3181ZZ, B318YZZ SNOMED: SNOMED data set PXRM BGP ECQM CAROTID INTER	N/A

Table 5-47: Table 6B, Section H, **Denominator Definitions** eCQM-defined codes

Topic	eCQM-Specified Applicable Code(s)
Hypercholesterolemia	ICD-10: E78.01
	SNOMED: SNOMED data set PXRM BGP ECQM HYPERCHOL
Diabetes	ICD-9: 250.00-250.93, 357.2, 362.01, 362.02, 362.03, 362.04, 362.05, 362.06, 362.07, 366.41, 648.00, 648.01, 648.02, 648.03, 648.04
	ICD-10: E10- (exclude E10.321, E10.329, E10.331, E10.339, E10.341, E10.349, E10.351, E10.359), E11- (exclude E11.321, E11.329, E11.331, E11.339, E11.341, E11.349, E11.351, E11.359), E13- (exclude E13.321, E13.329, E13.331, E13.339, E13.341, E13.349, E13.351, E13.359), O24.011- O24.33, O24.8*
	SNOMED: SNOMED data set PXRM BGP IPC DIABETES

Table 5-48: Table 6B, Section H, **Denominator Exclusion/Exception Definitions** eCQM-defined and IHS-specific codes

Topic	eCQM-Specified Applicable Code(s)	Other Codes to Check (IHS-Specified Codes)
Breastfeeding	ICD-10: O91.03, O91.13, O91.23, O92.03, O92.13, O92.5, O92.70, O92.79, Z39.1 SNOMED: SNOMED data set PXRM BGP ECQM BREASTFEED	Patient Education: Codes BF-BC, BF-BP, BF-CS, BF-EQ, BF-FU, BF-HC, BF-ON, BF-M, BF-MK, BF-N or containing SNOMED data set PXRM BGP ECQM BREASTFEED
Rhabdomyolysis	ICD-10: M62.82, T79.6XXA, T79.6XXD, T79.6XXS SNOMED: SNOMED data set PXRM BGP ECQM RHABDO	N/A

Topic	eCQM-Specified Applicable Code(s)	Other Codes to Check (IHS-Specified Codes)
Statin- associated muscle symptoms or an allergy to statin medication	ICD-10: 359.9, 729.1 ICD-10: G72.0, G72.9, M60.9, M79.10 SNOMED: SNOMED data set PXRM BGP ECQM STATIN ADV	Any of the following occurring anytime ever: A) POV ICD-9: 995.0-995.3 AND E942.9 B) "Statin" or "Statins" entry (except "Nystatin") in ART (Patient Allergies File) C) "Statin" or "Statins" (except "Nystatin") contained within Problem List (where status is not Deleted) or in Provider Narrative field for any POV ICD-9: 995.0-995.3, V14.8; ICD-10: Z88.8 D) Problem List entry where the status is not Deleted of SNOMED data set PXRM BGP ADR STATIN
Hospice Care	SNOMED: Data set PXRM BGP IPC INPT ENC (Inpatient encounter) with DISCHARGE SNOMED CT data set PXRM BGP IPC DISCHG HOSPICE (discharge to home or health care facility for hospice care). POV or Problem List (active only): SNOMED data set PXRM BGP IPC HOSPICE (hospice care ambulatory). CPT: 99377, 99378, G0182, G9473, G9474, G9475, G9476, G9477, G9478, G9479, Q5003, Q5004, Q5005, Q5006, Q5007, Q5008, Q5010, S9126, T2042, T2043, T2044, T2045, T2046	N/A
Palliative Care	ICD-10: Z51.5 HCPCS: G9054, M1017 SNOMED: SNOMED data sets PXRM BGP ECQM PALLIATIVE ENC	N/A
Active liver disease, hepatic disease or insufficiency	ICD-10: B17.*, B18.2-B19.0, B19.20, B19.21, B19.9, K70.0-K74.69, K75.4, O98.41* SNOMED: SNOMED data set PXRM BGP ECQM LIVER DIS	N/A
Hepatitis A	ICD-10: B15.0, B15.9 SNOMED: SNOMED data set PXRM BGP IPC HEP A EVID	N/A
Hepatitis B	ICD-10: B16.*, B18.0, B18.1, B19.1* SNOMED: SNOMED data set PXRM BGP ECQM HEP B	N/A

Topic	eCQM-Specified Applicable Code(s)	Other Codes to Check (IHS-Specified Codes)
ESRD	ICD-10: N18.6 SNOMED: SNOMED data set PXRM BGP ECQM ESRD	ICD-9 Procedure: 38.95, 39.27, 39.42, 39.43, 39.53, 39.93 through 39.95, 54.98, 55.6*
		V-Procedure: V42.0, V45.1 (old code), V45.11 V45.12, V56.*
		ICD-10: Z48.22, Z49.*, Z91.15, Z94.0, Z99.2
		CPT: 36145 (old code), 50300, 50320, 90918 through 90919 (old codes), 90939 (old code), 90951 through 90970, 90989, 90993, 90997, 90999, 99512, G0308 through G0327 (old codes), G0392 (old code), G0393 (old code), G9231, S2065, S9339
Medical Reason for Not Being Prescribed Statin Therapy	SNOMED: SNOMED data set PXRM BGP IPC NOT DONE MED for statin medication not ordered	N/A

This column contains the number of charts to be sampled equaling the total number of patients who fit the criteria. The number reported by RMPS UDS will match the number in **Column (A)**.

Number of Patients Prescribed or On Statin Therapy, Column (C)

This column contains the number of patients who are actively using or who receive an order (prescription) for statin therapy at any point during the report period.

Note: Requires documentation that medication was prescribed or dispensed.

Statin Therapy

Statin Therapy is defined in the medication taxonomy BGP PQA STATIN MEDS [atorvastatin (+/- amlodipine, ezetimibe), fluvastatin, lovastatin (+/- niacin), pitavastatin, pravastatin, rosuvastatin, simvastatin (+/- ezetimibe, niacin, sitagliptin)]. Medications include outside meds and e-prescribed meds.

Patients must have an active prescription for statin therapy during the report period. This includes patients who receive an order during the report period, or prior to the report period with enough days' supply to take them into the report period.

5.2.6.9 Logic for Section I: Ischemic Vascular Disease (IVD): Use of Aspirin or Another Antiplatelet

This section (**Table 6B, Line 18**) reports on the number of patients 18 years of age and older who were diagnosed with acute myocardial infarction (**AMI**), coronary artery bypass graft (**CABG**) or percutaneous coronary interventions (**PCI**) in the year prior to the report period, or who had a diagnosis of IVD during the report period and who had documentation of use of aspirin or another antiplatelet during the report period.

Note: Detailed patient lists can be produced for All IVD Pts 18+ w/ASA or Antiplatelet (MU/LST/LST2/E-I/IVD1) and All IVD Pts 18+ w/o ASA or Antiplatelet (MU/LST/LST2/E-I/IVD2) to assist sites with verifying the information reported by RPMS UDS.

Total Patients with Ischemic Vascular Disease Diagnosis, Column (A)

This column includes all patients who were age 18 and older at the beginning of the report period who, in the current or prior report year were diagnosed with **IVD** or diagnosed with **AMI**, **CABG**, or **PCI** in the 12 months prior to the report period, and who had at least one medical visit during the reporting year. See Table 5-49 for ischemic vascular disease definition.

Table 5-49: Table 6B, Section I, Ischemic Vascular Disease eCQM-defined codes

eCQM-Specified Applicable Code(s)

ICD-9: 411.xx, 413.0, 413.9, 414.0x, 414.2, 414.3, 414.4, 414.8, 414.9, 429.2, 433.00, 433.01, 433.10, 433.11, 433.20, 433.21, 433.30, 433.31, 433.80, 433.81, 433.90, 433.91, 434.00, 434.01, 434.10, 434.11, 434.90, 434.91, 437.0, 440.xx, 444.01, 444.09, 445.01, 445.02, 445.8, 445.81, 445.89, V45.81, V45.82

 $\begin{array}{l} \textbf{ICD-10} \hbox{:}\ 120.0,\ 120.8,\ 120.9,\ 124-\ (exclude\ 124.1),\ 125-\ (excluding\ 125.2-,\ 125.4-),\ 163.2-,\ 163.5-,\ 165-,\ 166-,\ 167.2,\ 170-\ (exclude\ 170.0,\ 170.8,\ 170.90,\ 170.91),\ 175- \end{array}$

SNOMED: SNOMED data set PXRM BGP ECQM IVD

Table 5-50: Table 6B, Section I, Cardiac Surgery eCQM-defined and IHS-specific codes

Topic	eCQM-Specified Applicable Code(s)
AMI	ICD-10: I21- SNOMED: PXRM BGP ECQM AMI
CABG	CPT : 33510-33514, 33516-33519, 33521-33523, 33533-33536, S2205, S2206, S2207, S2208, S2209 SNOMED : PXRM BGP ECQM CABG IVD
PCI	CPT : 92920, 92924, 92928, 92933, 92937, 92941, 92943, 92980, 92982, 92995, C9600, C9602, C9604, C9606, C9607 SNOMED : PXRM BGP ECQM PCI IVD

Exclusions

Patients with hospice indicator during the Report Period or with documentation of anticoagulant medications prescribed during the measurement year. Anticoagulant medications are defined in the medication taxonomies BGP PQA WARFARIN and BGP PQA NON-WARFARIN ANTICOAG.

Table 5-51: Table 6B, Section I, Hospice Definition eCQM-defined codes

eCQM-Specified Applicable Code(s)

SNOMED: Data set PXRM BGP IPC INPT ENC (Inpatient encounter) with DISCHARGE SNOMED CT data set PXRM BGP IPC DISCHG HOSPICE (discharge to home or health care facility for hospice care).

POV or Problem List (active only): SNOMED data set PXRM BGP IPC HOSPICE (hospice care ambulatory).

Number of Records Reviewed, Column (B)

This column contains the number of charts to be sampled equaling the total number of patients who fit the criteria. The number reported by RMPS UDS will match the number in **Column (A)**.

Number of Patients with Aspirin or Other Antiplatelet Therapy, Column (C)

This column contains the number of patients who were prescribed or dispensed aspirin or another antiplatelet medication or have documented evidence of use by patient of aspirin or another antiplatelet medication during the report period.

Aspirin Medication: Aspirin is defined in the medication taxonomy **DM AUDIT ASPIRIN DRUGS (Aspirin)**.

Antiplatelet Medication: Antiplatelet medication is defined in the medication taxonomy BUD ANTIPLATELET MEDS.

5.2.6.10 Logic for Section J: Colorectal Cancer Screening

This section (**Table 6B Line 19**) reports on the number of patients who are 46–75 years of age in the report year not diagnosed with colorectal cancer, who had an appropriate screening for colorectal cancer, which includes colonoscopy less than or equal to (≤) **10 years** (includes the report year), flexible sigmoidoscopy or CT colonography less than or equal to (≤) **5 years** (includes the report year), FIT-DNA less than or equal to (≤) **3 years** (includes the report year), or annual fecal occult blood test (including fecal immunochemical test) during the report period.

Note: Detailed patient lists can be produced for All Patients 46-75 years of age w/CRC Scrn (MU/LST/LST2/J-M/CRC1) and All Patients 46-75 years of age w/CRC Scrn (MU/LST/LST2/J-M/CRC2) to assist sites with verifying the information reported by RPMS UDS.

Total Patients without Colorectal Cancer, Column (A)

This column includes all patients who were 46–75 years of age during the report period and had at least one medical visit during the reporting year.

Exclusions

The following patients will be excluded from the denominator:

- Patients who have or who have had colorectal cancer or colectomy as defined in Table 5-52.
- Patients with hospice indicator or patients receiving palliative care during the Report Period.
- Patients who are 66 and older and are in long-term care during the report period.
- Patients who are 66 and older with advanced illness and frailty, defined as having both of the following: 1) Frailty device, diagnosis, encounter, or symptom during the report period, and 2) two or more outpatient encounters with advanced illness diagnosis, inpatient encounter with advanced illness diagnosis, or dementia medications in the past two years.

Table 5-52: Table 6B, Section J, Colorectal Cancer Diagnosis codes

eCQM-Specified Applicable Code(s)	Other Codes to Check (IHS-Specified Codes)
ICD-9: 153.*, 154.0, 154.1, 197.5	ICD-10: Z85.030, Z85.038
ICD-10: C18.*, C19, C20, C21.2, C21.8, C78.5	CPT : G0213-G0215, G0231
CPT: 44150, 44151, 44155-44158, 44210-44212	
SNOMED: SNOMED data set PXRM BGP IPC COLON CANCER	
Procedure ICD-9: 45.8*	
Procedure ICD-10: 0DTE*ZZ	

Table 5-53: Table 6B, Section J, Exclusion Definitions eCQM-defined codes

Topic	eCQM-Specified Applicable Code(s)	
Hospice	SNOMED : Data set PXRM BGP IPC INPT ENC (Inpatient encounter) with DISCHARGE SNOMED CT data set PXRM BGP IPC DISCHG HOSPICE (discharge to home or health care facility for hospice care).	
	POV or Problem List (active only): SNOMED data set PXRM BGP IPC HOSPICE (hospice care ambulatory).	
	CPT : 99377, 99378, G0182, G9473, G9474, G9475, G9476, G9477, G9478, G9479, Q5003, Q5004, Q5005, Q5006, Q5007, Q5008, Q5010, S9126, T2042, T2043, T2044, T2045, T2046	
Palliative Care	ICD-10: Z51.5 HCPCS: G9054, M1017 SNOMED: SNOMED data set PXRM BGP ECQM PALLIATIVE ENC	
Long-term Care	 Nursing Facility Visit CPT: 99304, 99305, 99306, 99307, 99308, 99309, 99310, 99315, 99316, 99318, G9685 SNOMED: 160734000 	
Frailty Device	SNOMED: data set PXRM BGP ECQM FRAILTY DEVICE	

Topic	eCQM-Specified Applicable Code(s)
Frailty	POV or Problem List (active only):
Diagnosis	• ICD-10: L89.001, L89.002, L89.003, L89.004, L89.006, L89.009, L89.010, L89.011, L89.012, L89.013, L89.014, L89.016, L89.019, L89.020, L89.021, L89.022, L89.024, L89.026, L89.029, L89.100, L89.101, L89.012, L89.103, L89.104, L89.106, L89.109, L89.110, L89.111, L89.113, L89.114, L89.116, L89.119, L89.120, L89.121, L89.122, L89.123, L89.124, L89.126, L89.129, L89.130, L89.131, L89.132, L89.133, L89.134, L89.136, L89.140, L89.141, L89.141, L89.146, L89.141, L89.141, L89.141, L89.141, L89.144, L89.144, L89.144, L89.146, L89.149, L89.201, L89.201, L89.202, L89.203, L89.204, L89.206, L89.209, L89.201, L89.221, L89.222, L89.223, L89.214, L89.216, L89.219, L89.220, L89.221, L89.222, L89.223, L89.244, L89.226, L89.229, L89.301, L89.311, L89.312, L89.313, L89.314, L89.316, L89.304, L89.306, L89.309, L89.301, L89.301, L89.311, L89.312, L89.313, L89.314, L89.316, L89.319, L89.320, L89.321, L89.322, L89.323, L89.324, L89.326, L89.321, L89.321, L89.324, L89.326, L89.321, L89.325, L89.324, L89.326, L89.327, L89.327, L89.323, L89.324, L89.326, L89.329, L89.40, L89.41, L89.42, L89.43, L89.44, L89.45, L89.46, L89.500, L89.501, L89.502, L89.503, L89.504, L89.506, L89.509, L89.510, L89.511, L89.512, L89.512, L89.524, L89.526, L89.529, L89.600, L89.601, L89.603, L89.604, L89.604, L89.606, L89.609, L89.611, L89.612, L89.613, L89.614, L89.616, L89.619, L89.620, L89.621, L89.622, L89.623, L89.624, L89.626, L89.629, L89.810, L89.811, L89.812, L89.813, L89.814, L89.816, L89.619, L89.811, L89.815, L89.86, L89.899, L89.99, L89.991, L89.92, L89.93, L89.94, L89.95, L89.960, L89.604, L89.600, L89.601, L89.601, L89.603, L89.604, L89.604, L89.609, L89.810, L89.811, L89.812, L89.813, L89.814, L89.816, L89.819, L89.899, L89.991, L89.92, L89.993, L89.94, L89.95, L89.894, L89.899, L89.899, L89.991, L89.92, L89.993, L89.94, L89.95, L89.804, L89
Frailty Encounter	CPT : 99504, 99509, G0162, G0299, G0300, G0493, G0494, S0271, S0311, S9123, S9124, T1000, T1001, T1002, T1003, T1004, T1005, T1019, T1020, T1021, T1022, T1030, T1031
Frailty	POV or Problem List (active only):
Symptom	• ICD-10: R26.0, R26.1, R26.2, R26.89, R26.9, R41.81, R53.1, R53.81, R53.83, R54, R62.7, R63.4, R63.6, R64
	SNOMED: PXRM BGP ECQM FRAILTY SYMPTOM

Topic	eCQM-Specified Applicable Code(s)	
Outpatient Encounter	Outpatient: CPT: 99201, 99202, 99203, 99204, 99205, 99211, 99212, 99213, 99214, 99215, 99241, 99242, 99243, 99244, 99245, 99341, 99342, 99343, 99344, 99345, 99347, 99348, 99349, 99350, 99381, 99382, 99383, 99384, 99385, 99386, 99387, 99391, 99392, 99393, 99394, 99395, 99396, 99397, 99401, 99402, 99403, 99404, 99411, 99412, 99429, 99455, 99456, 99483, G0402, G0438, G0439, G0463, T1015 SNOMED: PXRM BGP ECQM ECQM OUTPATIENT Observation: CPT: 99217, 99218, 99219, 99220 Emergency Department: CPT: 99281, 99282, 99283, 99284, 99285 SNOMED: 4525004 Nonacute Inpatient: CPT: 99304, 99305, 99306, 99307, 99308, 99309, 99310, 99315, 99316, 99318, 99324, 99325, 99326, 99327, 99328, 99334, 99335, 99336, 99337	
	SNOMED: PXRM BGP ECQM NONACUTE IP	
Inpatient Encounter	Service Category: I or H CPT: 99221, 99222, 99223, 99231, 99232, 99233, 99238, 99239, 99251, 99252, 99253, 99254, 99255, 99291 SNOMED: PXRM BGP ECQM ACUTE IP	
Advanced Illness	 POV or Problem List (active only): ICD-10: A81.00, A81.01, A81.09, C25.0, C25.1, C25.2, C25.3, C25.4, C25.7, C25.8, C25.9, C71.0, C71.1, C71.2, C71.3, C71.4, C71.5, C71.6, C71.7, C71.8, C71.9, C77.0, C77.1, C77.2, C77.3, C77.4, C77.5, C77.8, C77.9, C78.00, C78.01, C78.02, C78.1, C78.2, C78.30, C78.39, C78.4, C78.5, C78.6, C78.7, C78.80, C78.89, C79.00, C79.01, C79.02, C79.10, C79.11, C79.19, C79.2, C79.31, C79.32, C79.40, C79.49, C79.51, C79.52, C79.60, C79.61, C79.62, C79.63, C79.70, C79.71, C79.72, C79.81, C79.82, C79.89, C79.9, C91.00, C91.02, C92.00, C92.02, C93.00, C93.02, C93.90, C93.92, C93.Z0, C93.Z2, C94.30, C94.32, F01.50, F01.51, F02.80, F02.81, F03.90, F03.91, F04, F10.27, F10.96, F10.97, G10, G12.21, G20, G30.0, G30.1, G30.8, G30.9, G31.01, G31.09, G31.83, G35, I09.81, I11.0, I12.0, I13.0, I13.11, I13.2, I50.1, I50.20, I50.21, I50.22, I50.23, I50.30, I50.31, I50.32, I50.33, I50.40, I50.41, I50.42, I50.43, I50.810, I50.811, I50.812, I50.813, I50.814, I50.82, I50.83, I50.84, I50.89, I50.9, J43.0, J43.1, J43.2, J43.8, J43.9, J68.4, J84.10, J84.112, J84.17, J84.170, J84.178, J96.10, J96.11, J96.12, J96.20, J96.21, J96.22, J96.90, J96.91, J96.92, J98.2, J98.3, K70.10, K70.11, K70.2, K70.30, K70.31, K70.40, K70.41, K70.9, K74.0, K74.00, K74.01, K74.02, K74.1, K74.2, K74.4, K74.5, K74.60, K74.69, N18.5, N18.6 SNOMED: SNOMED data set PXRM BGP ECQM ADV ILLNESS 	
Dementia Medications	Medication Taxonomy: BGP ECQM DEMENTIA MEDS (medications must not have a comment of RETURNED TO STOCK)	

This column contains the number of charts to be sampled equaling the total number of patients who fit the criteria. The number reported by RMPS UDS will match the number in **Column (A)**.

Number of Patients with Colorectal Cancer Screen, Column (C)

This column contains the number of patients who had an appropriate screening for colorectal cancer, which includes colonoscopy less than or equal to (≤) 10 years (includes the report year), flexible sigmoidoscopy or CT colonography less than or equal to (≤) 5 years (includes the report year), FIT-DNA less than or equal to (≤) 3 years (includes the report year), or annual fecal occult blood test (including fecal immunochemical test) during the report period.

Colonoscopy: Colonoscopy is defined by any of the codes shown in Table 5-54 within 10 years of last visit during the report year.

Table 5-54: Table 6B, Section J, Colonoscopy Codes eCQM-defined specific codes

eCQM-Specified Applicable Code(s)	Other Codes to Check (IHS-Specified Codes)
CPT: 44388-44394, 44401-44408, 45355, 45378-45393, 45398, G0105, G0121	CPT: 45388-45390, G9252, G9253 ICD-10: 0D5E4ZZ, 0D5E8ZZ, 0D5F4ZZ, 0D5F8ZZ, 0D5G4ZZ, 0D5G8ZZ, 0D5H4ZZ, 0D5H8ZZ, 0D5K4ZZ, 0D5K8ZZ, 0D5L8ZZ, 0D5M4ZZ, 0D5M8ZZ, 0D5N4ZZ, 0D5N4ZZ, 0D5N4ZZ, 0D5N4ZZ, 0D9E3ZX, 0D9E4ZX, 0D9E7ZX, 0D9E8ZX, 0D9F3ZX, 0D9F4ZX, 0D9F7ZX, 0D9G3ZX, 0D9G4ZX, 0D9G3ZX, 0D9H3ZX, 0D9H3ZX, 0D9H4ZX, 0D9H7ZX, 0D9H3ZX, 0D9H4ZX, 0D9H7ZX, 0D9H8ZX, 0D9K7ZX, 0D9K4ZX, 0D9K7ZX, 0D9K8ZX, 0D9L3ZX, 0D9L4ZX, 0D9L7ZX, 0D9L8ZX, 0D9M3ZX, 0D9M4ZX, 0D9M7ZX, 0D9M8ZX, 0D9N3ZX, 0D9N4ZX, 0D9N7ZX, 0DBE3ZX, 0DBE4ZX, 0DBE7ZX, 0DBE8ZX, 0DBE8ZZ, 0DBF3ZX, 0DBF4ZX, 0DBF7ZX, 0DBF8ZX, 0DBG8ZZ, 0DBH3ZX, 0DBH4ZX, 0DBH7ZX, 0DBH8ZX, 0DBH8ZZ, 0DBH3ZX, 0DBH4ZX, 0DBK7ZX, 0DBK8ZX, 0DBK8ZZ, 0DBK3ZX, 0DBK4ZX, 0DBK7ZX, 0DBK8ZX, 0DBK8ZZ, 0DBM3ZX, 0DBL4ZX, 0DBL7ZX, 0DBL8ZX, 0DBM8ZZ, 0DBM3ZX, 0DBM4ZX, 0DBM7ZX, 0DBM8ZX, 0DBM8ZZ, 0DBN3ZX, 0DBM4ZX, 0DBM7ZX, 0DBM8ZX, 0DBM8ZZ, 0DJD8ZZ

Flexible Sigmoidoscopy: Flexible Sigmoidoscopy is defined by any of the codes shown in Table 5-55 within 5 years of the end of the report period.

Table 5-55: Table 6B, Section J, Flexible Sigmoidoscopy eCQM-defined specific codes

eCQM-Specified Applicable Code(s)	Other Codes to Check (IHS-Specified Codes)
CPT: 44397, 45330-45350, G0104	ICD-10: 0DJD8ZZ

CT Colonography: CT Colonography is defined by any of the codes shown in Table 5-56 within 5 years of the end of the report period.

Table 5-56: Table 6B, Section J, CT Colonography eCQM-defined specific codes

eCQM-Specified Applicable Code(s)	Other Codes to Check (IHS-Specified Codes)
LOINC : 60515-4, 72531-7, 79069-1, 79071-7, 79101-2, 82688-3	CPT : 74261, 74262, 74263

FIT-DNA: FIT-DNA is defined by any of the codes shown in Table 5-57 within 3 years of the end of the report period.

Table 5-57: Table 6B, Section J, FIT-DNA eCQM-defined specific codes

eCQM-Specified Applicable Code(s)	Other Codes to Check (IHS-Specified Codes)
LOINC : 77353-1, 77354-9	V Lab: Any lab test of FIT-DNA, site- defined taxonomy BGP FIT-DNA TESTS

Fecal Occult Blood Test: Fecal Occult Blood Test (includes Fecal Immunochemical Test) is defined by any of the codes shown in Table 5-58 during the report year.

Table 5-58: Table 6B, Section J, Fecal Occult Blood Test eCQM-defined specific codes

eCQM-Specified Applicable Code(s)	Other Codes to Check (IHS-Specified Codes)
LOINC : 12503-9, 12504-7, 14563-1, 14564-9, 14565-6, 2335-8, 27396-1, 27401-9, 27925-7, 27926-5, 29771-3, 56490-6, 56491-4, 57905-2, 58453-2, 80372-6	CPT: 89205, G0107, G0328, G0394 V Lab: Any lab test of FOB, site-defined taxonomy BGP GPRA FOB TESTS

5.2.6.11 Logic for Section K: HIV Linkage to Care

This section (**Table 6B, Line 20**) reports on the number of patients whose first ever HIV diagnosis occurred between December 1 of the prior year and November 30 of the report year and were seen for a follow up within 30 days of that first ever diagnosis.

Note: Detailed patient lists can be produced for All Patients w/First HIV Dx & Timely Follow-up (MU/LST/LST2/J-M/HIV1) and All Patients w/First HIV Dx w/o Timely Follow-up (MU/LST/LST2/J-M/HIV2) to assist sites with verifying the information reported by RPMS UDS.

Total Patients First Diagnosed with HIV, Column (A)

This column includes all patients who diagnosed for the first time ever with HIV between December 1, 2023, and November 30, 2024 and had at least one medical visit during 2024 or 2023. Patients with an HIV are defined in Table 5-59.

Note: This measure does not conform to the calendar year reporting requirement. The count of patients diagnosed with HIV for the first time in their lifetime. This is not for the first time diagnosed in your clinic or the first time by your provider, but for the first time in the patient's lifetime.

Table 5-59: Table 6B Section K HIV BPHC-defined specific codes-HIV definitions

BPHC Applicable Code(s)

ICD-10: B20, B97.35, O98.7-, Z21

Note: These codes will identify *all* patients with HIV. There is no code for newly diagnosed HIV patients. Health centers who expect to see a very small number of such patients should develop alternative methods for tracking within the EHR or medical record.

Number of Records Reviewed, Column (B)

This column contains the number of charts to be sampled equaling the total number of patients who fit the criteria. The number reported by RMPS UDS will match the number in **Column (A)**.

Number of Patients with Appropriate Follow-up, Column (C)

This column contains the number of patients whose record demonstrates that, within 30 days of the visit where they were tested positive for HIV had a medical visit with a health center provider who initiates treatment for HIV, or a visit with a referral resource who initiates treatment for HIV.

Note: The numerator criteria are only fulfilled when the patient attended the medical visit for HIV care within 30 days of HIV diagnosis. If the treatment is by referral to another clinician/organization (such as a Ryan White provider) the visit at the referral source must be completed and the referral loop closed during the 30-day period. That is, the referring provider receives confirmation from the provider to whom the patient was referred that the visit was completed.

Follow-up: Documentation of a follow up must be by provider or by a referral provider. An HIV follow up must be documented as a medical visit for HIV care within 30 days of first-ever HIV diagnosis. Follow-up is noted in EHR or any of the codes shown in Table 5-60, documented during the report period.

Table 5-60: Table 6B, Section K, HIV Follow-up definitions

BPHC Applicable Code(s)	Other Codes to Check (IHS-Specified Codes)
ICD-10: B20, B97.35, O98.7-, Z21	V Lab : LOINC taxonomy BGP HIV TEST LOINC CODES, site-defined taxonomy BGP HIV TEST TAX, BGP CD4 TAX, BGP HIV VIRAL LOAD TAX
	Clinic Codes: 59
	Other: Evidence of HIV referral completion
	CPT : 86359-86361, 86689, 86701-86703, 87390-87391, 87534-87539, G9214, G9242, G9243
	Referral : Completed Referral as noted in EHR (Manual lookup).

5.2.6.12 Logic for Section K: HIV Screening

This section (**Table 6B, Line 20a**) reports on the number of patients 15–65 years of age with no HIV diagnosis prior to the reporting period who were screened for HIV on or after their 15th birthday and before their 66th birthday, and who had at least one medical visit during the reporting year.

Note: Detailed patient lists can be produced for All Patients 15-65 w/HIV Test (MU/LST/LST2/J-M/HVS1) and All Patients 15-65 w/o HIV Test (MU/LST/LST2/J-M/HVS2) to assist sites with verifying the information reported by RPMS UDS.

Total Number of Patients 15-65 Years of Age, Column (A)

This column includes all patients who are 15–65 years of age, were first seen by the health center prior to their 65th birthday and had at least one medical visit during the reporting period. Patients with a documented HIV diagnosis prior to the reporting period are *excluded* from the count.

Exclusions

Patients with a documented HIV diagnosis prior to the reporting period. Look for evidence of an HIV diagnosis as far back as possible in the patient's history, through either administrative data or medical record review. See Table 5-61 for specific HIV diagnosis definitions.

Table 5-61: Table 6B, Section K, HIV Screening exclusion eCQM-defined and IHS-specific codes – **HIV Diagnosis Definition**

Topic	eCQM-Specified Applicable Code(s)
HIV	POV or Problem List (active only):
Diagnosis	• ICD-9: 042, 079.53, V08
	• ICD-10 : B20, B97.35, O98.711, O98.712, O98.713, O98.719, O98.72, O98.73, Z21
	SNOMED: PXRM BGP ECQM HIV DX

Number of Records Reviewed, Column (B)

This column contains the number of charts to be sampled equaling the total number of patients who fit the criteria. Patients who have met the exclusion criteria will not be included in the count for this column. The number reported by RMPS UDS will match the number in **Column (A)**.

Number of Patients Tested, Column (C)

This column contains the number of patients aged 15–65, who had at least one medical visit during the report period and was screened for HIV. See Table 5-62 for specific **HIV Screen definitions**.

Table 5-62: Table 6B, Section K, HIV Screen eCQM-defined codes-HIV Screen Definitions

eCQM-Specified Applicable Code(s)

LOINC: 49965-7, 51866-2, 10901-7, 10902-5, 11078-3, 11079-1, 11080-9, 11081-7, 11082-5, 12855-3, 12856-1, 12857-9, 12858-7, 12859-5, 12870-2, 12871-0, 12872-8, 12875-1, 12876-9, 12893-4, 12894-2, 12895-9, 13499-9, 13920-4, 14092-1, 14126-7, 16132-3, 16974-8, 16975-5, 16976-3, 16977-1, 16978-9, 16979-7, 18396-2, 19110-6, 21007-0, 21331-4, 21332-2, 21334-8, 21335-5, 21336-3, 21337-1, 21338-9, 21339-7, 21340-5, 22356-0, 22357-8, 22358-6, 24012-7, 28004-0, 28052-9, 29327-4, 29893-5, 30361-0, 31072-2, 31073-0, 31201-7, 31430-2, 32571-2, 32602-5, 32827-8, 32842-7, 33508-3, 33660-2, 33806-1, 33807-9, 33866-5, 34591-8, 34592-6, 35437-3, 35438-1, 35439-9, 35440-7, 35441-5, 35442-3, 35443-1, 35444-9, 35445-6, 35446-4, 35447-2, 35448-0, 35449-8, 35450-6, 35452-2, 35564-4, 35565-1, 40437-6, 40438-4, 40439-2, 40732-0, 40733-8, 41143-9, 41144-7, 41145-4, 41290-8, 42339-2, 42600-7, 42627-0, 42768-2, 43008-2, 43009-0, 43010-8, 43011-6, 43012-4, 43013-2, 43185-8, 43599-0, 44531-2, 44532-0, 44533-8, 44607-0, 44872-0, 44873-8, 45212-8, 47029-4, 48345-3, 48346-1, 49483-1, 49580-4, 49718-0, 49905-3, 51786-2, 5220-9, 5221-7, 5222-5, 5223-3, 5224-1, 5225-8, 53379-4, 53601-1, 54086-4, 56888-1, 57974-8, 57975-5, 57976-3, 57977-1, 57978-9, 58900-2, 62456-9, 68961-2, 69668-2, 73905-2, 73906-0, 75622-1, 75666-8, 77685-6, 7917-8, 7918-6, 7919-4, 80203-3, 80387-4, 81641-3, 83101-6, 85037-0, 85686-4, 86233-4, 86657-4, 89365-1, 89374-3, 9660-2, 9661-0, 9662-8, 9663-6, 9664-4, 9665-1, 9666-9, 9667-7, 9668-5, 9669-3, 9821-0

5.2.6.13 Logic for Section L: Preventative Care and Screening: Screening for Depression and Follow-Up Plan

This section (Table 6B, Line 21) reports on the number of patients 12 years of age and older who were screened for clinical depression using an age-appropriate standardized tool during the report period and had a follow-up plan documented 2 days or less after the date of the positive screen if screened positive.

Note: Detailed patient lists can be produced for All Patients 12+ w/DEP and Follow-up (MU/LST/LST2/J-M/DEP1) and All Pts 12+ w/o Dep Scrn or w/o Follow-up (MU/LST/LST2/J-M/DEP2) to assist sites with verifying the information reported by RPMS UDS.

Total Patients Aged 12 and Older, Column (A)

This column includes all patients aged 12 years and older who had at least one medical visit during the reporting period.

Exclusions

The following patients will be excluded from the denominator:

- Patients who have been diagnosed with Depression or Bipolar Disorder.
- Patients who are already participating in on-going treatment for depression.

Note: Ongoing treatment is assumed if there is an active diagnosis of depression or bipolar diagnosis; therefore, patients with these active diagnoses are excluded from the denominator.

Table 5-63: Table 6B, Section L, eCQM-defined denominator exclusion definitions

Topic	eCQM-Specified Applicable Code(s)	Other Codes to Check (IHS-Specified Codes)
Depression	ICD-9: 290.13, 290.21, 290.43, 296.2-296.26, 296.3-296.36, 296.82, 298.0, 300.4, 301.12, 309.0, 309.1, 309.28, 311 ICD-10: F01.51, F32.0, F32.1, F32.2, F32.3, F32.4, F32.5, F32.89, F32.9, F33.0, F33.1, F33.2, F33.3, F33.40, F33.41, F33.42, F33.8, F33.9, F34.1, F34.81, F34.89, F43.21, F43.23, F53.0, F53.1 SNOMED: SNOMED data set PXRM BGP IPC DEPRESSION DX	N/A

Topic	eCQM-Specified Applicable Code(s)	Other Codes to Check (IHS-Specified Codes)
Bipolar Disorder	ICD-9: 296.00-296.06, 296.40-296.46, 296.50- 296.56, 296.60-296.80, 296.89 ICD-10: F31 SNOMED: SNOMED data set PXRM BGP IPC BIPOLAR DX	N/A

Exceptions

The following patients will be excluded from the denominator if they do not also meet the numerator criteria:

- Patients who refuse to participate, who are in urgent or emergent situations who were not screened for depression during the measurement period.
- Patients whose functional capacity or motivation to improve affects the accuracy of results

Table 5-64: Table 6B, Section L, eCQM-defined denominator exclusion definitions

Topic	eCQM-Specified Applicable Code(s)	Other Codes to Check (IHS-Specified Codes)
Medical Reason Not Done	SNOMED : SNOMED data set PXRM BGP IPC NOT DONE MED for Depression Screen	N/A
Patient Reason Not Done	SNOMED : SNOMED data set PXRM BGP IPC NOT DONE PAT for Depression Screen	N/A
Patient Refusal	Refusal of LOINC : 73831-0, 73832-8	Refusal of Exam Code: 36 Refusal of Measurement: PHQ2, PHQ9 or PHQT

Number of Records Reviewed, Column (B)

This column contains the number of patients aged 12 years and older who had at least one medical visit during the report period. The number reported by RMPS UDS will match the number reported in **Column (A)**.

Number of Patients with Appropriate Screening for Depression and Follow-up, if Appropriate, Column (C)

This column contains the number of patients with birthdate on or before November 1, 2008, who were aged 12 years and older on the date of their index event, who had at least one medical visit during the report period and was screened for depression using an age-appropriate standardized tool in which the result was negative or was positive AND had a follow-up plan documented 2 days or less after the date of the positive screen.

Note: A standardized depression screening tool is a normalized and validated depression screening tool developed for the patient population in which it is being utilized.

Table 5-65: Table 6B, Section L, eCQM-defined **Depression Screening** definitions

eCQM-Specified Applicable Code(s)	Other Codes to Check (IHS-Specified Codes)
LOINC: 73831-0, 73832-8	Exam Code: 36
	Measurement in PCC or BH : PHQ2, PHQ9, or PHQT

Table 5-66: Table 6B, Section L, eCQM-defined Negative Depression definitions

eCQM-Specified Applicable Code(s)	Other Codes to Check (IHS-Specified Codes)
SNOMED : 428171000124102	Exam Code: 36 (Normal/Negative) Measurement in PCC or BH: PHQ2 less than (<) 3, PHQ9 less than (<) 10, or PHQT less than (<) 10

Table 5-67: Table 6B Section L eCQM-defined Positive Depression definitions

eCQM-Specified Applicable Code(s)	Other Codes to Check (IHS-Specified Codes)
SNOMED: 428181000124104	Exam Code: 36 (Positive, Referral Needed) Measurement in PCC or BH: PHQ2 greater than or equal to (≥) 3, PHQ9 greater than or equal to (≥) 10, or PHQT greater than or equal to (≥) 10

• **Depression Follow-up Plan:** Documentation of a follow-up plan must be by provider or by a referral provider (successful completion of follow-up plan is not required). Follow-up plan must be documented along with the documented depression. Follow-up plan must be 2 days or less after the date of the positive depression screen noted in EHR or any of the codes shown in Table 5-68 documented during the report period.

Table 5-68: Table 6B, Section L, eCQM-defined Positive Depression Follow-Up Plan definitions

eCQM-Specified Applicable Code(s)	Other Codes to Check (IHS-Specified Codes)
SNOMED: Diagnosis (Problem List entry where the status is not deleted) or Referral with SNOMED data set PXRM BGP	CPT : 90791, 90792, 90832, 90834, 90837, 90839
Patient Education: Patient education with SNOMED data sets PXRM BGP IPC DEP INTER, PXRM BGP IPC DEPRESSION DX, or PXRM BGP IPC BIPOLAR DX with a topic that ends in "-FU"	Depression Taxonomies: BUD DEP MEDS, BGP HEDIS ANTIDEPRESSANT MEDS, BUD DEP INTERVENTION
Medications: Medications defined with medication taxonomy BGP IPC DEPRESSION MEDS. Medications must not have a comment of RETURNED TO STOCK.	

5.2.6.14 Logic for Section L: Depression Remission at Twelve Months

This section (**Table 6B, Line 21a**) reports on the number of patients 12 years of age and older with major depression or dysthymia who reached remission 12 months (+/-60 days) after an index event.

Note: Detailed patient lists can be produced for All Patients 12+ w/Depression Remission (MU/LST/LST2/J-M/DPR1) and All Pts 12+ w/o Depression Remission (MU/LST/LST2/J-M/DPR2) to assist sites with verifying the information reported by RPMS UDS.

Total Patients Aged 12 and Older, Column (A)

This column includes all patients aged 12 years and older at the time of their **Depression Index** visit who had at least one medical visit during the reporting period. The patient's **Depression Index** visit is the first visit where the patient is screened with a **PHQ-9** or **PHQ-9M** tool that has result greater than (>) 9 during seven days or less prior to a visit during the period 14 months prior to the beginning of the reporting period to 2 months prior to the beginning of the reporting period, where the patient has a POV or active diagnosis on the Problem List for major depression including remission or dysthymia.

Table 5-69: Table 6B, Section L, **Denominator Definitions** eCQM-defined codes

Topic	eCQM-Specified Applicable Code(s)	Other Codes to Check (IHS-Specified Codes)
PHQ-9 or PHQ- 9M	LOINC: 44261-6, 89204-2	Measurement in PCC or BH: PHQ9

Topic	eCQM-Specified Applicable Code(s)	Other Codes to Check (IHS-Specified Codes)
Major depression including remission	ICD-10: F32.0, F32.1, F32.2, F32.3, F32.4, F32.5, F32.9, F33.0, F33.1, F33.2, F33.3, F33.40, F33.41, F33.42, F33.9 SNOMED: PXRM BGP IPC MAJOR DEP	N/A
Dysthymia	ICD-10: F34.1 SNOMED: PXRM BGP IPC DYSTHYMIA	N/A

Exclusions

The following patients will be excluded from the denominator:

- Patients with hospice or palliative care during the period 14 months prior to the beginning of the Report Period through the time period of 12 months plus 60 days after the patient's **Depression Index** visit.
- Patients in Care Services in Long-Term Residential Facility during the period 14 months prior to the beginning of the Report Period through the time period of 12 months plus 60 days after the patient's **Depression Index** visit.
- Patients with diagnosis of bipolar disorder, personality disorder, schizophrenia or psychotic disorder, or pervasive developmental disorder prior to the time period of 12 months plus 60 days after the patient's **Depression Index** visit.
- Patients who have expired prior to the time period of 12 months plus 60 days after the patient's **Depression Index** visit.

Table 5-70: Table 6B, Section L, eCQM-defined denominator exclusion definitions

Topic	eCQM-Specified Applicable Code(s)
Hospice Care	SNOMED: Data set PXRM BGP IPC INPT ENC (Inpatient encounter) with DISCHARGE SNOMED CT data set PXRM BGP IPC DISCHG HOSPICE (discharge to home or health care facility for hospice care).
	POV or Problem List (active only): SNOMED data set PXRM BGP IPC HOSPICE (hospice care ambulatory).
	• CPT : 99377, 99378, G0182, G9473, G9474, G9475, G9476, G9477, G9478, G9479, Q5003, Q5004, Q5005, Q5006, Q5007, Q5008, Q5010, S9126, T2042, T2043, T2044, T2045, T2046
Palliative Care	POV or Problem List (where the status is not Deleted):
	• ICD-10: Z51.5
	SNOMED: PXRM BGP ECQM PALLIATIVE ENC
	HCPCS: G9054, M1017
Care Services in Long-Term Residential Facility	CPT: 99324, 99325, 99326, 99327, 99328, 99334, 99335, 99336, 99337 POV or Problem List (active only): SNOMED data set PXRM BGP IPC LONG TERM CARE

Topic	eCQM-Specified Applicable Code(s)
Bipolar Disorder	POV or Problem List (active only):
	• ICD-9: 296.00, 296.01, 296.02, 296.03, 296.04, 296.05, 296.06, 296.10, 296.11, 296.12, 296.13, 296.14, 296.15, 296.16, 296.40, 296.41, 296.42, 296.43, 296.44, 296.45, 296.46, 296.50, 296.51, 296.52, 296.53, 296.54, 296.55, 296.56, 296.60, 296.61, 296.62, 296.63, 296.64, 296.65, 296.66, 296.7, 296.80, 296.81, 296.82, 296.89
	• ICD-10: F30.10, F30.11, F30.12, F30.13, F30.2, F30.3, F30.4, F30.8, F30.9, F31.0, F31.10, F31.11, F31.12, F31.13, F31.2, F31.30, F31.31, F31.32, F31.4, F31.5, F31.60, F31.61, F31.62, F31.63, F31.64, F31.70, F31.71, F31.72, F31.73, F31.74, F31.75, F31.76, F31.77, F31.78, F31.81, F31.89, F31.9
	SNOMED: PXRM BGP IPC BIPOLAR DIS
Personality	POV or Problem List (active only):
disorder	• ICD-9: 301.13, 301.50, 301.51, 301.83
	• ICD-10: F34.0, F60.3, F60.4, F68.10, F68.11, F68.12, F68.13
	SNOMED: PXRM BGP IPC PERSONAL DIS
Schizophrenia	POV or Problem List (active only):
or Psychotic Disorder	• ICD-9: 295.00, 295.01, 295.02, 295.03, 295.04, 295.05, 295.10, 295.11, 295.12, 295.13, 295.14, 295.15, 295.20, 295.21, 295.22, 295.23, 295.24, 295.25, 295.30, 295.31, 295.32, 295.33, 295.34, 295.35, 295.40, 295.41, 295.42, 295.43, 295.44, 295.45, 295.50, 295.51, 295.52, 295.53, 295.54, 295.55, 295.60, 295.61, 295.62, 295.63, 295.64, 295.65, 295.70, 295.71, 295.72, 295.73, 295.74, 295.75, 295.80, 295.81, 295.82, 295.83, 295.84, 295.85, 295.90, 295.91, 295.92, 295.93, 295.94, 295.95, 298.0, 298.1, 298.4, 298.8, 298.9
	• ICD-10: F20.0, F20.1, F20.2, F20.3, F20.5, F20.81, F20.89, F20.9, F21, F23, F25.0, F25.1, F25.8, F25.9, F28, F29
	SNOMED: PXRM BGP IPC SCHIZO DIS
Pervasive	POV or Problem List (active only):
Developmental Disorder	• ICD-9: 299.00, 299.01, 299.10, 299.11, 299.80, 299.81, 299.90, 299.91
District	• ICD-10: F84.0, F84.3, F84.8, F84.9
	SNOMED: PXRM BGP IPC PERVASIVE DEV

Number of Records Reviewed, Column (B)

This column contains the number of patients aged 12 years and older at the time of their **Depression Index** visit who had at least one medical visit during the report period. The number reported by RMPS UDS will match the number reported in **Column (A)**.

Number of Patients who Reached Remission, Column (C)

This column contains the number of patients aged 12 years and older at the time of their **Depression Index** visit, who had at least one medical visit during the report period and who reached remission 12 months (+/- 60 days) after their **Depression Index**. Remission is defined as the most recent **PHQ-9** or **PHQ-9M** with result less than (<) 5 during the time period of 12 months plus or minus (+/-) 60 days after the patient's **Depression Index** visit.

5.2.6.15 Logic for Section M: Dental Sealants for Children Between 6-9 Years

This section (**Table 6B Line 22**) reports on the number of children aged 6–9 years at "elevated" risk (moderate to high risk) for caries who received a dental sealant on a permanent first molar tooth during the reporting period.

Note: Detailed patient lists can be produced for All Patients 6-9 at Risk with First Molar Sealant (MU/LST/LST2/J-M/DEN1) and All Patients 6-9 at Risk w/o First Molar Sealant (MU/LST/LST2/J-M/DEN2) to assist sites with verifying the information reported by RPMS UDS.

Total Patients Aged 6 through 9, Column (A)

This column includes all dental patients 6–9 years of age who had a dental visit and an oral assessment or comprehensive or periodic oral evaluation visit during the reporting year and documented as having moderate to high risk for caries during the reporting period.

Note: Although not explicitly defined, a visit must meet the UDS definition of a visit.

Exclusions

The following patients will be excluded from the denominator:

• Children for whom all first permanent molars are non-sealable (i.e., molars are either decayed, filled, currently sealed, or un-erupted/missing).

Table 5-71: Table 6B, Non-Sealable definitions

eCQM-Specified Applicable Code(s)

ICD-9: 520.0, 520.3, 521.0, 521.00, 521.02, 521.03, 521.09, 522.0, 522.5, 522.7, 525.13, 525.19

ICD-10: K00.0, K00.3, K02, K02.3, K02.52, K02.53, K02.63, K02.9, K04.0, K04.6, K04.7, K08.1, K08.13, K08.131, K08.132, K08.133, K08.134, K08.139, K08.4, K08.43, K08.431, K08.432, K08.433, K08.434, K08.439

Table 5-72: Table 6B, Dental Visit definitions

Topic	BPHC-Specified Applicable code(s)
Dental: I. Emergency Services	ADA : 9110 (BPHC-defined) V CPT : D9110
Dental: II. Oral Exams	ADA : 0120, 0140, 0145, 0150, 0160, 0170, 0171, 0180 (BPHC-defined) V CPT : D0120, D0140, D0145, D0150, D0160, D0170, D0171, D0180
Prophylaxis—adult or child	ADA : 1110, 1120 (BPHC-defined) V CPT : D1110, D1120
Sealants	ADA : 1351 (BPHC-defined) V CPT : D1351
Fluoride Treatment—adult or child	ADA : 1206, 1208 (BPHC-defined) V CPT : D1206, D1208
Dental: III. Restorative Services	ADA: 21xx–29xx (BPHC-defined) V CPT: D21xx–D29xx
Dental: IV. Oral Surgery (extractions and other surgical procedures)	ADA: 7xxx (BPHC-defined) V CPT: D7xxx
Dental: V. Rehabilitative Services (Endo, Perio, Prostho, Ortho)	ADA: 3xxx, 4xxx, 5xxx, 6xxx, 8xxx (BPHC-defined) V CPT: D3xxx, D4xxx, D5xxx, D6xxx, D8xxx

Table 5-73: Table 6B, Oral Assessment Definitions, BPHC-defined and IHS-specific codes

BPHC-Specified Applicable Code(s)	Other Codes to Check (IHS-Specified Codes)
CPT : D0191	ADA : 0191

Table 5-74: BPHC UDS Table 6B, **Comprehensive or Periodic Oral Evaluation** definitions, BPHC-defined and IHS-specific codes

ВРНС-	Specified Applicable Code(s)	Other Codes to Check (IHS-Specified Codes)
CPT: DO	0120, D0145, D0150, D0180	ADA : 0120, 0145, 0150, 0180

Table 5-75: UDS Table 6B, **Moderate or High-Risk Caries Definitions**, BPHC-defined and IHS-specific codes

BPHC-Specified Applicable Code(s)	Other Codes to Check (IHS-Specified Codes)
CPT : D0602, D0603	ADA : 0602, 0603

Number of Records Reviewed, Column (B)

This column contains the number of dental patients aged 6–9 years of age who had a dental visit and an oral assessment or comprehensive or periodic oral evaluation visit during the reporting year and documented as having moderate to high risk for caries during the reporting period. The number reported by RMPS UDS will match the number reported in **Column (A)**.

Number of Patients with Sealants to First Molars, if Appropriate, Column (C)

This column contains the number of dental patients aged 6–9 years at moderate to high risk for caries who received a dental sealant on a permanent first molar tooth.

Note: Because there are no applicable dental codes for identifying a first molar tooth in RPMS, the IHS UDS software will include the number of dental patients aged 6–9 years old at moderate to high risk for caries who received a dental sealant. As a result, the counts may be slightly higher than expected.

Table 5-76: Table 6B, Section M, Dental Sealants definitions

eCQM-Specified Applicable Code(s)
CPT : D1351
ADA : 1350, 1351

Figure 5-21 through Figure 5-27 display sample pages of the **RPMS UDS Table 6B** report.

DU UDS 2024 DEMO INDIAN HOSPIS UDS No. 000001 Reporting Period: Jan 01, 2024 through Dec 33 Population: All (both Indian/Alaskan Natives TABLE 6B - QUALITY OF CAR	Date Run: Dec 15, 2024 1, 2024 and Non 01)
Section A - Age Categories for Pr	renatal Care Patients
Demographic Characteristics of Pr	renatal Care Patients
AGE	NUMBER OF PATIENTS (a)
1 LESS THAN 15 YEARS	
2 AGES 15-19	
3 AGES 20-24	
4 AGES 25-44	
5 AGES 45 AND OVER	

6 TOTAL PATIENTS (SUM LINES 1-5)	I	
Section B - Early	Entry into Prenatal Car	re
Early Entry into	Patients Having	Patients Having
Prenatal Care	First Visit with Health Center (a)	First Visit with Another Provider (b)
7 First Trimester	 	- <u> </u>
8 Second Trimester		
9 Third Trimester		

Figure 5-21: Sample RPMS UDS Report for Table 6B, page 1

DU UDS 2024 UDS No. WWH Reporting Period: Jan (Population: All (both)		Date Run: Dec 15 1, 2024 and Non 01)	Page 2 5, 2024
Sect	ion C - Childhood Immu	nization Status	
CHILDHOOD IMMUNIZATION STATUS	TOTAL PATIENTS WITH 2ND BIRTHDAY	NUMBER OF RECORDS REVIEWED	NUMBER OF PATIENTS IMMUNIZED
	 (a) 	 (b)	 (c)
10 MEASURE: Percentage of children 2 years of age who received age- appropriate vaccines by their 2nd birthday	8 	 8 	0
SECTION	D - CERVICAL AND BREAK	ST CANCER SCREENING	
CERVICAL CANCER SCREENING	TOTAL FEMALE PATIENTS AGED 24 THROUGH 64 (a)	NUMBER OF RECORDS REVIEWED (b)	NUMBER OF PATIENTS TESTED (c)
11 MEASURE: Percentage of women 24-64 years of age, who were screened for cervical cancer	200	200	25
BREAST CANCER SCREENING	TOTAL FEMALE PATIENTS AGED 52 THROUGH 74 (a)	NUMBER OF RECORDS REVIEWED (b)	NUMBER OF PATIENTS WITH MAMMOGRAM (c)

11 MEASURE:		<u> </u>		
Percentage of				
women 52-74				
years of age, who	98	98		3
had a mammogram to				
screen for breast			1	
cancer				

Figure 5-22: Sample RPMS UDS Report for Table 6B, page 2

DU UDS 2024 UDS No. WWH Reporting Period: Jan (Population: All (both)		Date Run: Dec 15	Page 3 5, 2024
TA	ABLE 6B - QUALITY OF CA	ARE MEASURES	
SECTION E - WEIGHT	ASSESSMENT AND COUNSEL: ACTIVITY OF CHILDREN/A		D PHYSICAL
WEIGHT ASSESSMENT AND COUNSELING FOR NUTRITION AND PHYSICAL ACTIVITY FOR CHILDREN/ ADOLESCENTS	 TOTAL PATIENTS AGED 3 THROUGH 17 (a)	NUMBER OF RECORDS	NUMBER OF PATIENTS WITH COUNSELING AND BMI DOCUMENTED (c)
12 MEASURE: Percentage of patients 3-17 years of age with a BMI percentile and counseling on nutrition and physical activity documented	 90	 90	
SECTION F - PREVI	ENTATIVE CARE AND SCREI SCREENING AND FOLLOW		EX (BMI)
PREVENTATIVE CARE AND SCREENING: BODY MASS INDEX (BMI) SCREENING AND FOLLOW-UP PLAN	 	NUMBER OF RECORDS	NUMBER OF PATIENTS WITH BMI CHARTED AND FOLLOW-UP PLAN DOCU- MENTED AS APPROPRIATE (C)
13 MEASURE: Percentage of patients 18 years of age and older with (1) BMI documented and (2) follow-up plan documented if BMI is outside normal parameters	538 	538 538 	24

Figure 5-23: Sample RPMS UDS Report for Table 6B, page 3

DU UDS 2024 UDS No. WWH	DEMO INDIAN HOSPI	FAL Date Run: Dec 1	Page 4
Reporting Period: Jan 01, 2024 through Dec 31, 2024 Population: All (both Indian/Alaskan Natives and Non 01)			
Population; All (both)	indian/Alaskan Natives	and Non Ol)	
TA	ABLE 6B - QUALITY OF CA	ARE MEASURES	
SECTION G - PREVE	NTATIVE CARE AND SCREEN AND CESSATION INTER		CREENING
			NUMBER OF
PREVENTATIVE CARE AND SCREENING:	 TOTAL PATIENTS	NUMBER OF RECORDS	PATIENTS ASSESSED FOR
TOBACCO USE: SCREENING			ASSESSED FOR TOBACCO USE
AND CESSATION	OLDER	KEVIEWED	AND PROVIDED
INTERVENTION			INTERVENTION
			IF A TOBACCO
			USER
	(a)	(b)	(c)
14a MEASURE:			
Percentage of			
patients aged			
18 years of age and older who		 	
(1) were	 	 	l I
screened for	I 	I 	I
tobacco use		! 	
one or more			
times during the			
measurement			
period, and (2) if			
identified to be	318	318	23
a tobacco user			
received cessation			
counseling			
intervention			

Figure 5-24: Sample RPMS UDS Report for Table 6B, page 4

1 3	DEMO INDIAN HOSI an 01, 2024 through De th Indian/Alaskan Nat:	Date Run: I ec 31, 2024	Page 5 Dec 15, 2024
SECTION H - S	TABLE 6B - QUALITY (STATIN THERAPY FOR THI CARDIOVASCULE	E PREVENTION AND TRE	EATMENT OF
STATIN THERAPY	TOTAL PATIENTS		NUMBER OF
FOR THE PREVENTION	AT HIGH RISK OF	NUMBER OF	PATIENTS
AND TREATMENT OF CARDIOVASCULAR DISEASE	CARDIOVASCULAR	RECORDS	PRESCRIBED
	EVENTS	REVIEWED	OR ON STATIN

	(a)	(b)	(c)
17a MEASURE: Percentage of patients at		 	
high risk of cardiovascular events who were prescribed or were on statin therapy		219 	23
SECTION I - ISCHEMIC V	/ASCULAR DISEASE (IVD)	: ASPIRIN OR ANOTHER	ANTIPLATELET
ISCHEMIC VASCULAR DISEASE (IVD): USE OF ASPIRIN OR ANOTHER ANTIPLATELET	TOTAL PATIENTS AGED 18 AND OLDER WITH IVD DIAGNOSIS OR AMI, CABG, OR PCI PROCEDURE (a)	NUMBER OF RECORDS REVIEWED	NUMBER OF PATIENTS WITH DOCU- MENTATION OF ASPIRIN OR OTHER ANTI- PLATELET THERAPY (C)
Percentage of patients 18 years of age and older with a diagnosis of IVD or AMI, CABG, or PCI procedure with aspirin or another antiplatelet	38	 38 	 0 1 1 1 1

Figure 5-25: Sample RPMS UDS Report for Table 6B, page 5

DU UDS 2024 UDS No. WWH Reporting Period: Jan Population: All (both		Date Run: Dec 31, 2024	Page 6 15, 2024
	ABLE 6B - QUALITY OF	CARE MEASURES	
SEC	TION J - COLORECTAL C	ANCER SCREENING	
COLORECTAL CANCER SCREENING	TOTAL PATIENTS AGE 46 THROUGH 75 (a)	D NUMBER OF RECORDS REVIEWED	NUMBER OF PATIENTS WITH APPROPRIATE SCREENING FOR COLORECTAL CANCER (c)
19 MEASURE: Percentage of patients 46 through 75 years of age who had	 		

UDS Reports for Zip Code, 3A, 3B, 4, 5, 6A, 6B, 7, and 9D

appropriate screening for colorectal cancer	 	i	
	SECTION K - HIV	MEASURES	
HIV LINKAGE TO CARE	TOTAL PATIENTS FIRST DIAGNOSED WITH HIV 	NUMBER OF RECORDS REVIEWED 	NUMBER OF PATIENTS SEEN WITHIN 30 DAYS OF FIRST DIAGNOSIS OF HIV
	(a)	(b)	(c)
Percentage of patients whose first-ever HIV diagnosis was made by health center personnel between December 1 of the prior year and November 30 of the measurement period and who were seen for follow-up treatment within 30 days of that first-ever	 	13	

Figure 5-26: Sample RPMS UDS Report for Table 6B, page 6

DU UDS 2024 DEMO INDIAN HOSPITAL Page 7 UDS No. WWH Date Run: Dec 15, 2024 Reporting Period: Jan 01, 2024 through Dec 31, 2024 Population: All (both Indian/Alaskan Natives and Non 01) TABLE 6B - QUALITY OF CARE MEASURES				
HIV SCREENING	TOTAL PATIENTS AGED 15 THROUGH 65 (a)	NUMBER OF RECORDS REVIEWED (b)	NUMBER OF PATIENTS TESTED FOR HIV (c)	
20a MEASURE: Percentage of patients 15 through 65 years of age who have been tested for HIV within that age range	462 	462	76 	
SECTION L - DEPRESSION MEASURES				

PREVENTATIVE		Į.	NUMBER OF
CARE AND SCREENING:			PATIENTS
SCREENING FOR		NUMBER OF	SCREENED FOR
DEPRESSION	TOTAL PATIENTS	RECORDS	DEPRESSION
AND FOLLOW-UP	AGED 12 AND	REVIEWED	AND FOLLOW-UP
PLAN	OLDER		PLAN
			DOCUMENTED AS
			APPROPRIATE
	(a)	(b)	(c)
01 100			
21 MEASURE:			
Percentage of		l	l
patients 12 years		l	l I
of age and older who were (1)			l I
screened for			
depression with a			
standardized tool	481	1 481	1 23
and, if screening	401	1 401	23
was positive, (2)			l I
had a follow-up			
plan documented			

Figure 5-27: Sample RPMS UDS Report for Table 6B, page 7

DU UDS 2024 UDS No. WWH Reporting Period: Jan (Population: All (both)		Date Run: Dec 1 1, 2024	Page 8 5, 2024	
T	ABLE 6B - QUALITY OF C	ARE MEASURES		
DEPRESSION REMISSION AT TWELVE MONTHS	TOTAL PATIENTS AGED 12 AND OLDER WITH MAJOR DEPRESSION OR DYSTHYMIA	 NUMBER OF RECORDS REVIEWED	NUMBER OF PATIENTS WHO REACHED REMISSION	
	(a)	(b)	(c)	
21a MEASURE: Percentage of patients 12 years of age and older with major	11	1 11	 4	
depression or dysthymia who reached remission 12 months (+/- 60 days) after an index event	 	 	 	
SECTION M - DENTAL SEALANTS FOR CHILDREN BETWEEN 6-9 YEARS				
DENTAL SEALANTS FOR CHILDREN BETWEEN 6-9 YEARS	TOTAL PATIENTS AGED 6 THROUGH 9 AT MODERATE TO HIGH RISH FOR CARIES	NUMBER OF RECORDS REVIEWED 	NUMBER OF PATIENTS WITH SEALANTS TO FIRST	

	(a)	 (b)	MOLARS (c)
22 MEASURE: Percentage of children 6 through 9 years of age at moderate to high risk of caries who received a sealant on a first permanent molar	4	4	

Figure 5-28: Sample RPMS UDS Report for Table 6B, page 8

5.2.7 Table 7 Health Outcomes and Disparities

Table 7 reports data on selected health outcome indicators by race and Hispanic or Latino/a identity (HIV-positive pregnant women, deliveries and low birth weights, hypertension and diabetes glycemic control) to provide information on the extent to which health centers help reduce health disparities. They are intermediate outcome measures, which means that they document measurable outcomes of clinical intervention as a proxy for good long-term health outcomes.

Table 7 gives a good description of the overall quality of primary care being provided at the **BPHC Health Center Program** grantee facility. It is clear that this is a subset of possible health outcome indicators and that individual health centers may be using others in addition to these.

Note: Visits with a service category of **Historical Event** are included in all sections of this table when determining if a patient meets criterion definitions.

5.2.7.1 Logic HIV-Positive Pregnant Women

This section of the table reports the total number of pregnant women served by the facility who have had at least two positive HIV diagnosis anytime through the end of the report period, with at least two pregnancy related visits during the past 20 months with no documented miscarriage or abortion occurring after the second pregnancy related visit and during the past 20 months and with at least one medical visit during the report period. All heath centers are to report the total number of HIV-positive pregnant patients served by the health center during the calendar year on **Line "0"** regardless of whether the health center provides prenatal care or HIV treatment for these patients.³⁵

Note: A detailed list of All Pregnant Patients w/HIV from the List menu option within the Manager Utilities (MU/LST/LST3/PRG/PRGH) to assist sites with verifying the information reported by RPMS UDS.

HIV-Positive Pregnant Definitions

• **Pregnancy:** At least two visits with any of the following **POV** or **Problem List** diagnosis during the past 20 months (calculated using 30.4167 days per month), with one diagnosis occurring during the reporting period and with no documented miscarriage or abortion occurring after the second pregnancy POV and during the past 20 months (calculated using 30.4167 days per month) (Table 5-77).

Table 5-77: Pregnancy definitions

Applicable ICD-9, ICD-10, Procedure, CPT-4 Codes, and Other Codes

ICD-9: 640.*3, 641.*3, 642.*3, 643.*3, 644.*3, 645.*3, 646.*3, 647.*3, 648.*3, 649.*3, 651.*3, 652.*3, 653.*3, 654.*3, 655.*3, 656.*3, 657.*3, 658.*3, 659.*3, 660.*3, 661.*3, 662.*3, 663.*3, 665.*3, 669.*3, 671.*3, 673.*3, 678.*3, 679.*3, V22.0-V23.9, V24.*, V27.*, V28.81, V28.82, V28.89, V72.42, V89.01-V89.09

ICD-9 Procedure: 72.*, 73.*, 74.*

³⁵ BPHC Uniform Data System Manual, 2024 Revision, p. 127.

Applicable ICD-9, ICD-10, Procedure, CPT-4 Codes, and Other Codes

ICD-10: O09.00 through O10.02, O10.111 through O10.12, O10.211 through O10.22, O10.311 through O10.32, O10.411 through O10.42, O10.911 through O10.92, O11.1 through O15.1, O15.9 through O24.02, O24.111 through O24.12, O24.311 through O24.32, O24.41*, O24.811 through O24.82, O24.911 through O24.92, O25.10 through O25.2, O26.00 through O26.62, O26.711 through O26.72, O26.811 through O26.93, O29.011 through O30.93, O31.* through O48.*, O60.0*, O61.* through O66.*, O68, O69.*, O71.00 through O71.1, O71.89, O71.9, O74.0 through O75.81, O75.89, O75.9, O76 through O77.*, O88.011 through O88.02, O88.111 through O88.12, O88.211 through O88.22, O88.311 through O88.32, O88.811 through O88.82, O90.3, O91.011 through O91.019, O91.111 through O91.119, O91.211 through O91.219, O92.011 through O92.019, O92.20, O92.29, O98.011 through O98.02, O98.111 through O98.12, O98.211 through O98.22, O98.311 through O98.32, O98.411 through O98.42, O98.511 through O98.52, O98.611 through O98.62, O98.711 through O98.72, O98.811 through O98.82, O98.911 through O98.92, O99.011 through O99.02, O99.111 through O99.12, O99.210 through O99.214, O99.280 through O99.284, O99.310 through O99.314, O99.320 through O99.324, O99.330 through O99.334, O99.340 through O99.344, O99.350 through O99.354, O99.411 through O99.42, O99.511 through O99.52, O99.611 through O99.62, O99.711 through O99.72, O99.810, O99.814, O99.820, O99.824, O99.830, O99.834, O99.840 through O99.844, O99.89, O9A.111 through O9A.12, O9A.211 through O9A.22, O9A.311 through O9A.32, O9A.411 through O9A.42, O9A.511 through O9A.52, Z03.7*, Z32.01, Z33.1, Z34.*, Z36.

CPT: 59000-59076, 59300, 59320, 59400-59426, 59510, 59514, 59610, 59612, 59618, 59620, 76801-76828

• **Miscarriage:** Occurring after the second pregnancy POV and during the past 20 months (calculated using 30.4167 days per month) (Table 5-78).

Table 5-78: Miscarriage definitions

Applicable ICD-9, ICD-10, Procedure, CPT-4 Codes, and Other Codes

ICD-9: 630, 631, 632, 633*, 634*

ICD-10: 003.9

CPT: 59812, 59820, 59821, 59830

• **Abortion:** occurring after the second pregnancy POV and during the past 20 months (calculated using 30.4167 days per month) (Table 5-79).

Table 5-79: Abortion definitions

Applicable ICD-9, ICD-10, Procedure, CPT-4 Codes, and Other Codes

ICD-9: 635*, 636* 637*

ICD-9 Procedure: 69.01, 69.51, 74.91, and 96.49

ICD-10: O00.* through O03.89, O04.*, Z33.2

ICD-10 Procedure: 0WHR73Z, 0WHR7YZ, 10A0***, 3E1K78Z, 3E1K88Z

CPT: 59100, 59120, 59130, 59136, 59150, 59151, 59840, 59841, 59850, 59851, 59852, 59855, 59856, 59857, S2260-S2267

Table 5-80: HIV definition

Applicable ICD-9, ICD-10, Procedure, CPT-4 Codes, and Other Codes

ICD-9: 042, 079.53, 795.71, V08

ICD-10: B20, B97.35, Z21, O98.7-

5.2.7.2 Logic for Section A: Deliveries and Low Birth Weight

The *BPHC UDS Manual* states that Section A (**Table 7, Columns 1a through 1d**), only health centers that provide or assume primary responsibility for some or all of a patient's prenatal care services, whether or not the health center does the delivery, are required to complete this section. All prenatal care patients who delivered during the reporting period, and all babies born to them, are to be reported.³⁶

Prenatal Care Patients Who Delivered During the Year (Column 1a)

Report the total number of women who were known to have delivered during the year regardless of the outcome, even if the delivery was done by another provider.

Deliveries Performed By Health Center Provider (Line 2)

Report the total number of deliveries performed by the BPHC facility clinicians during the reporting period in **Column (i)**. On this line *only*, health center is to include deliveries of women who were not part of the health center's prenatal care program during the calendar year.

Birth Weight of Infants Born to Prenatal Care Patients Who Delivered During the Year (Columns 1b–1d)

Report the total number of *live* births during the reporting period for women who received prenatal care from the health center or referral provider during the reporting period regardless of if the health center did the delivery, referred the deliver to another provider or the woman transferred to another provider on their own, according to the appropriate birth weight group.

Note: The number of deliveries reported in **Column 1a** will normally not be the same as the total number of infants reported in **Columns 1b–1d** because of multiple births and still births.

³⁶ BPHC Uniform Data System Manual, 2024 Revision, p. 127.

Because there currently is no reliable, consistent method within RPMS for identifying pregnant patients who are receiving prenatal care at a facility, Section A (Table 7, Columns 1a–1d) will not be calculated and will be left blank. A detailed list of patients titled All Pregnant Patients by Race & Hisp Identity can be produced from the List menu option within the Manager Utilities (MU | LST | LST3 | PRG | PRGR) to assist with calculating the information in this section.

Note: This line is not reported by the race/Hispanic/Latino identity of the women delivered. The definition of pregnancy is defined in Section 5.2.7.1.

5.2.7.3 Logic for Section B: Controlling High Blood Pressure

This section of the table reports by race and Hispanic, Latino/a, or Spanish identity the number of patients ages 18–85 years (i.e., prior to 85th birthday), who have a diagnosis of essential hypertension starting before and continuing into, or starting during the first six months of the report period and who had at least one medical visit during the reporting period and the number of those patients who have controlled blood pressure (less than 140/90—systolic 140/diastolic 90).

Note: The blood pressure measurements must have been taken during the report period. If the patient has more than one blood pressure measurement during the report period, the last blood pressure measurement is used to determine if the patient meets the criteria. If there are multiple blood pressure readings on the same day, the lowest systolic and the lowest diastolic reading will be used as the most recent blood pressure reading. Blood pressure readings during inpatient encounters and ED visits (defined below) will not be included.

Total Hypertensive Patients (Column 2a)

Report the total number of patients by race and Hispanic, Latino/a, or Spanish identity who are aged 18–85 years, had at least one medical visit during the report period, and have a diagnosis of essential hypertension (Table 5-81) starting before and continuing into, or starting during the first six months of the report period.

Table 5-81: Hypertension definition

eCQM-Specified Applicable Code(s)
ICD-9: 401.*
ICD-10: I10*
SNOMED: SNOMED data set PXRM BGP IPC HTN

Exclusions

The following patients will be excluded (Table 5-82) from the denominator:

- Patient has a pregnant diagnosis: The definition of pregnancy is defined in Section 5.2.7.1.
- Patients with a hospice indicator or patients receiving palliative care during the Report Period.
- Patients with End State Renal Disease (ESRD) diagnosis, dialysis, or renal transplant before or during the report period.
- Patients age 66 and older who are in long-term care during the report period.
- Patients age 66–80 who have advanced illness and frailty, or age 81 and older with frailty. Frailty is defined as patients who have any of the following during the reporting period: frailty device, diagnosis, encounter, or symptom. Advanced illness is defined as patients who have any of the following in the past two years: two or more outpatient encounters with advanced illness diagnosis, inpatient encounter with advanced illness diagnosis, or dementia medications.

Table 5-82: eCQM-defined Denominator Exclusion Definitions

Topic	eCQM-Specified Applicable ICD-9 CM, ICD-10 CM, and CPT Codes	Applicable ICD-9, Procedure, CPT-4 Codes, and Other Codes
Hospice	SNOMED: Data set PXRM BGP IPC INPT ENC (Inpatient encounter) with DISCHARGE SNOMED CT data set PXRM BGP IPC DISCHG HOSPICE (discharge to home or health care facility for hospice care). POV or Problem List (active only): SNOMED data set PXRM BGP IPC HOSPICE (hospice care ambulatory).	N/A
	CPT : 99377, 99378, G0182, G9473, G9474, G9475, G9476, G9477, G9478, G9479, Q5003, Q5004, Q5005, Q5006, Q5007, Q5008, Q5010, S9126, T2042, T2043, T2044, T2045, T2046	
Palliative Care	ICD-10: Z51.5 HCPCS: G9054, M1017 SNOMED: SNOMED data set PXRM BGP ECQM PALLIATIVE ENC	N/A
Chronic Kidney Disease/ Kidney Transplant	ICD-9: V42.0 ICD-10: N18.5, Z94.0 CPT: 50360, 50365, 50380, S2065 Procedure ICD-10: 0TY00Z0, 0TY00Z1, 0TY00Z2, 0TY10Z0, 0TY10Z1, 0TY10Z2	N/A

Topic	eCQM-Specified Applicable ICD-9 CM, ICD-10 CM, and CPT Codes	Applicable ICD-9, Procedure, CPT-4 Codes, and Other Codes
ESRD	ICD-10: N18.6, CPT: 90951 through 90970, 90989, 90993, 90997, 90999, 99512, SNOMED: 236434000, 236435004, 236436003, 46177005	ICD-9 Procedure: 38.95, 39.27, 39.42, 39.43, 39.53, 39.93 through 39.95, 54.98, 55.6*
		V-Procedure : V45.1 (old code), V45.11 V45.12, V56.*
		ICD-10: Z48.22, Z49.*, Z91.15, Z99.2
		CPT: 36145 (old code), 50300, 50320, 90918 through 90919 (old codes), 90939 (old code), G0308 through G0327 (old codes), G0392 (old code), G0393 (old code), G9231, S2065,
Dialysis	CPT : 90935, 90937, 90945, 90947, 90997, 90999, 99512, G0257,	S9339 N/A
Diaryolo	\$9339	1471
Long-term	Nursing Facility Visit	N/A
Care	• CPT: 99304, 99305, 99306, 99307, 99308, 99309, 99310, 99315, 99316, 99318, G9685	
	• SNOMED: 160734000	
Frailty Device	SNOMED: data set PXRM BGP ECQM FRAILTY DEVICE	N/A

Topic	eCQM-Specified Applicable ICD-9 CM, ICD-10 CM, and CPT Codes	Applicable ICD-9, Procedure, CPT-4 Codes, and Other Codes	
Frailty Diagnosis	POV or Problem List (active only): • ICD-10: L89.001, L89.002, L89.003, L89.004, L89.006, L89.009, L89.010, L89.011, L89.012, L89.022, L89.023, L89.024, L89.026, L89.029, L89.010, L89.011, L89.102, L89.103, L89.104, L89.106, L89.109, L89.101, L89.111, L89.112, L89.113, L89.114, L89.116, L89.119, L89.120, L89.121, L89.122, L89.123, L89.124, L89.126, L89.129, L89.130, L89.131, L89.132, L89.134, L89.134, L89.136, L89.139, L89.140, L89.141, L89.142, L89.151, L89.150, L89.151, L89.152, L89.153, L89.154, L89.154, L89.156, L89.159, L89.203, L89.201, L89.201, L89.201, L89.201, L89.201, L89.201, L89.201, L89.212, L89.212, L89.203, L89.204, L89.206, L89.209, L89.210, L89.220, L89.221, L89.222, L89.223, L89.224, L89.226, L89.229, L89.300, L89.301, L89.302, L89.302, L89.304, L89.305, L89.304, L89.305, L89.304, L89.305, L89.304, L89.305, L89.305, L89.306, L89.306, L89.307, L89.307, L89.307, L89.307, L89.308, L89.309, L89.301, L89.302, L89.301, L89.302, L89.302, L89.303, L89.304, L89.306, L89.309, L89.301, L89.302, L89.301, L89.302, L89.303, L89.304, L89.306, L89.309, L89.509, L8	N/A	
Frailty Encounter	CPT : 99504, 99509, G0162, G0299, G0300, G0493, G0494, S0271, S0311, S9123, S9124, T1000, T1001, T1002, T1003, T1004, T1005, T1019, T1020, T1021, T1022, T1030, T1031	N/A	

Topic	eCQM-Specified Applicable ICD-9 CM, ICD-10 CM, and CPT Codes	Applicable ICD-9, Procedure, CPT-4 Codes, and Other Codes
Frailty	POV or Problem List (active only):	N/A
Symptom	• ICD-10: R26.0, R26.1, R26.2, R26.89, R26.9, R41.81, R53.1, R53.81, R53.83, R54, R62.7, R63.4, R63.6, R64	
	SNOMED: PXRM BGP ECQM FRAILTY SYMPTOM	
Outpatient	Outpatient:	N/A
Encounter	• CPT: 99201, 99202, 99203, 99204, 99205, 99211, 99212, 99213, 99214, 99215, 99241, 99242, 99243, 99244, 99245, 99341, 99342, 99343, 99344, 99345, 99347, 99348, 99349, 99350, 99381, 99382, 99383, 99384, 99385, 99386, 99387, 99391, 99392, 99393, 99394, 99395, 99396, 99397, 99401, 99402, 99403, 99404, 99411, 99412, 99429, 99455, 99456, 99483, G0402, G0438, G0439, G0463, T1015	
	SNOMED: PXRM BGP ECQM ECQM OUTPATIENT	
	Observation:	
	• CPT : 99217, 99218, 99219, 99220	
	Emergency Department:	
	• CPT: 99281, 99282, 99283, 99284, 99285	
	• SNOMED: 4525004	
	Nonacute Inpatient:	
	• CPT: 99304, 99305, 99306, 99307, 99308, 99309, 99310, 99315, 99316, 99318, 99324, 99325, 99326, 99327, 99328, 99334, 99335, 99336, 99337	
	SNOMED: PXRM BGP ECQM NONACUTE IP	
Inpatient Encounter	Service Category: I or H CPT: 99221, 99222, 99223, 99231, 99232, 99233, 99238, 99239, 99251, 99252, 99253, 99254, 99255, 99291 SNOMED: PXRM BGP ECQM ACUTE IP	N/A

Topic	eCQM-Specified Applicable ICD-9 CM, ICD-10 CM, and CPT Codes	Applicable ICD-9, Procedure, CPT-4 Codes, and Other Codes	
Advanced Illness	 POV or Problem List (active only): ICD-10: A81.00, A81.01, A81.09, C25.0, C25.1, C25.2, C25.3, C25.4, C25.7, C25.8, C25.9, C71.0, C71.1, C71.2, C71.3, C71.4, C71.5, C71.6, C71.7, C71.8, C71.9, C77.0, C77.1, C77.2, C77.3, C77.4, C77.5, C77.8, C77.8, C77.9, C78.00, C78.01, C78.02, C78.1, C78.2, C78.30, C78.39, C78.4, C78.5, C78.6, C78.7, C78.80, C78.89, C79.00, C79.01, C79.02, C79.10, C79.11, C79.19, C79.2, C79.31, C79.32, C79.40, C79.49, C79.51, C79.52, C79.60, C79.61, C79.62, C79.63, C79.70, C79.71, C79.72, C79.81, C79.82, C79.89, C79.9, C91.00, C91.02, C92.00, C92.02, C93.00, C93.02, C93.90, C93.92, C93.20, C93.22, C94.30, C94.32, F01.50, F01.51, F02.80, F02.81, F03.90, F03.91, F04, F10.27, F10.96, F10.97, G10, G12.21, G20, G30.0, G30.1, G30.8, G30.9, G31.01, G31.09, G31.83, G35, I09.81, I11.0, I12.0, I13.0, I13.11, I13.2, I50.1, I50.20, I50.21, I50.22, I50.23, I50.30, I50.31, I50.32, I50.33, I50.40, I50.41, I50.42, I50.43, I50.810, I50.811, I50.812, I50.813, I50.814, I50.82, I50.83, I50.84, I50.89, I50.9, J43.0, J43.1, J43.2, J43.8, J43.9, J68.4, J84.10, J84.112, J84.17, J84.170, J84.178, J96.10, J96.11, J96.12, J96.20, J96.21, J96.22, J96.90, J96.91, J96.92, J98.2, J98.3, K70.10, K70.11, K70.2, K70.30, K70.31, K70.40, K70.41, K70.9, K74.0, K74.00, K74.01, K74.02, K74.1, K74.2, K74.4, K74.5, K74.60, K74.69, N18.5, N18.6 SNOMED: SNOMED data set PXRM BGP ECQM ADV ILLNESS 	N/A	
Dementia Medications	Medication Taxonomy: BGP ECQM DEMENTIA MEDS (medications must not have a comment of RETURNED TO STOCK)	N/A	

Number of Records Reviewed (Column 2b)

Report the total number of **Hypertensive BPHC facility** patients by race and Hispanic, Latino/a, or Spanish identity, regardless of whether or not they were specifically treated for hypertension.

Patients with HTN Controlled (Column 2c)

Report the total number of **Hypertensive** patients with a systolic blood pressure measurement of less than (<) **140 mm Hg** and diastolic blood pressure of less than (<) **90 mm Hg** at the time of their last measurement during the report period.

Note: Under no circumstances may a health center report more hypertensive Hispanic/Latino/Spanish or individuals from any given race on **Table 7 Column 2a** than reported on **Table 3B**.

Under most circumstances **line h** will be relatively small. Use **line h** only if you specifically ask a patient their race and whether or not they are Hispanic, Latino/a, or Spanish origin and they specifically choose not to answer the questions. Those who do provide their race but do not check that they are Hispanic, Latino/a, or Spanish origin on an intake form should be considered non-Hispanic, Latino/a, or Spanish origin.

Blood Pressure Definitions

• Actual Blood Pressure Measurement: Most recent blood pressure measurement during the report period less than (<) 140/90. If both the systolic and diastolic measurements are not less than 140/90, the values are considered not controlled and are not to be included in the count.

Note: Detailed patient lists can be produced from the List menu option within the Manager Utilities for All HTN Patients by Race & Hisp Identity (MU/LST/LST3/HT/HTR), All HTN Pts w/Contr BP by Race & Hisp Identity (MU/LST/LST3/HT/HTCR) and All HTN Pts w/Uncont BP by Race & Hisp Identity (MU/LST/LST3/HT/HTUR) to assist sites with verifying the information reported by RPMS UDS.

5.2.7.4 Logic for Section C: Diabetes: Hemoglobin A1c Poor Control

This section of the table reports by race and Hispanic, Latino/a, or Spanish identity the number of patients 18–75 years old diagnosed with Type I or Type II diabetes and whose most recent hemoglobin (**HbA1c**) was greater than 9% and without a diagnosis of polycystic ovaries, gestational diabetes, or steroid-induced diabetes and who had at least one medical visit during the report period.

Total Patients with Diabetes (Column 3a)

Report the total number of patients by race and Hispanic, Latino/a, or Spanish identity who are ages 18–75 years, had at least one medical visit during the report period, been diagnosed with Diabetes prior to the end of the report year. Even if the treatment of the patient's diabetes has been referred to a non-health center provider, the health center is expected to have the current lab test results in its records.³⁷

Diabetes is described by eCQM (Table 5-83) as evidenced by an ICD-9 code of 250.xx, 357.2, 362.01, 362.02, 362.03, 362.04, 362.05, 362.06, 362.07, 366.41, 648.0, or ICD-10 codes E10- (exclude E10.321, E10.329, E10.331, E10.339, E10.341, E10.349, E10.351, E10.359), E11- (exclude E11.321, E11.329, E11.331, E11.339, E11.341, E11.349, E11.351, E11.359), E13- (exclude E13.321, E13.329, E13.331, E13.339, E13.341, E13.349, E13.351, E13.359), O24-, or SNOMED data set PXRM BGP IPC DIABETES or from pharmacy data (those who were dispensed insulin or oral hypoglycemics/antihyperglycemics). These medications will be defined with medication taxonomy BUD DIABETES MEDS TAX (see spreadsheet UDS 2024 Medication Taxonomies) and are prepopulated during the install of RPMS UDS.

Exclusions

- Patients who have been diagnosed with gestational diabetes (POV or Problem List ICD-10 code O99.81) or steroid-induced diabetes (POV or Problem List ICD-10 codes E16.4, E16.8) during the report period.
- Patients with hospice indicator or patients receiving palliative care during the Report Period.
- Patients 66 and older who are in long-term care during the Report Period.
- Patients 66 and older with advanced illness and frailty. Advanced illness and frailty is defined as patients who have both of the following: 1) Frailty device, diagnosis, encounter, or symptom during the report period, and 2) two or more outpatient encounters with advanced illness diagnosis, inpatient encounter with advanced illness diagnosis, or dementia medications in the past two years.

³⁷ BPHC Uniform Data System Manual, 2024 Revision, p. 132.

Table 5-83: Table 7, Section C, Denominator Exclusion eCQM-defined codes

Topic	eCQM and BPHC-Specified Applicable ICD-9-CM ICD-10 CM, and CPT-4 Code(S)
Hospice	SNOMED: Data set PXRM BGP IPC INPT ENC (Inpatient encounter) with DISCHARGE SNOMED CT data set PXRM BGP IPC DISCHG HOSPICE (discharge to home or health care facility for hospice care). POV or Problem List (active only): SNOMED data set PXRM BGP IPC HOSPICE (hospice care ambulatory). CPT: 99377, 99378, G0182, G9473, G9474, G9475, G9476, G9477, G9478, G9479, Q5003, Q5004, Q5005, Q5006, Q5007, Q5008, Q5010, S9126, T2042, T2043, T2044, T2045, T2046
Palliative Care	ICD-10: Z51.5 HCPCS: G9054, M1017 SNOMED: SNOMED data set PXRM BGP ECQM PALLIATIVE ENC
Long-term Care	Nursing Facility Visit • CPT: 99304, 99305, 99306, 99307, 99308, 99309, 99310, 99315, 99316, 99318, G9685 • SNOMED: 160734000
Frailty Device	SNOMED: data set PXRM BGP ECQM FRAILTY DEVICE

Topic	eCQM and BPHC-Specified Applicable ICD-9-CM ICD-10 CM, and CPT-4 Code(S)		
Frailty Diagnosis	Code(S) POV or Problem List (active only): ■ ICD-10: L89.001, L89.002, L89.003, L89.004, L89.006, L89.009, L89.010, L89.011, L89.0113, L89.0114, L89.016, L89.019, L89.022, L89.023, L89.024, L89.026, L89.029, L89.021, L89.023, L89.024, L89.026, L89.029, L89.101, L89.111, L89.112, L89.113, L89.114, L89.116, L89.119, L89.109, L89.110, L89.111, L89.112, L89.113, L89.114, L89.116, L89.119, L89.131, L89.132, L89.124, L89.123, L89.124, L89.126, L89.129, L89.131, L89.131, L89.133, L89.134, L89.136, L89.139, L89.141, L89.145, L89.144, L89.146, L89.149, L89.150, L89.201, L89.202, L89.203, L89.204, L89.206, L89.209, L89.201, L89.201, L89.201, L89.201, L89.201, L89.202, L89.203, L89.204, L89.206, L89.209, L89.201, L89.211, L89.121, L89.124, L89.126, L89.219, L89.221, L89.222, L89.223, L89.224, L89.226, L89.229, L89.300, L89.301, L89.306, L89.309, L89.301, L89.311, L89.313, L89.314, L89.316, L89.319, L89.326, L89.329, L89.221, L89.222, L89.223, L89.224, L89.226, L89.229, L89.323, L89.324, L89.326, L89.329, L89.304, L89.366, L89.506, L89.506, L89.509, L89.501, L89.502, L89.503, L89.504, L89.506, L89.509, L89.501, L89.511, L89.512, L89.513, L89.514, L89.526, L89.596, L89.509, L89.501, L89.511, L89.512, L89.524, L89.526, L89.523, L89.524, L89.526, L89.529, L89.603, L89.604, L89.606, L89.609, L89.601, L89.601, L89.601, L89.603, L89.604, L89.606, L89.609, L89.601, L89.601, L89.602, L89.603, L89.604, L89.609, L89.801, L89.811, L89.801, L89.811, L89.801, L89.802, L89.803, L89.804, L89.806, L89.809, L89.90, L89.90, L89.90, L89.90, L89.90, L89.801, L89.802, L89.803, L89.804, L89.806, L89.809, L89.90, L89.801, L89.8		
Frailty Encounter	CPT: 99504, 99509, G0162, G0299, G0300, G0493, G0494, S0271, S0311, S9123, S9124, T1000, T1001, T1002, T1003, T1004, T1005, T1019, T1020, T1021, T1022, T1030, T1031		
Frailty Symptom	 POV or Problem List (active only): ICD-10: R26.0, R26.1, R26.2, R26.89, R26.9, R41.81, R53.1, R53.81, R53.83, R54, R62.7, R63.4, R63.6, R64 SNOMED: PXRM BGP ECQM FRAILTY SYMPTOM 		

Topic	eCQM and BPHC-Specified Applicable ICD-9-CM ICD-10 CM, and CPT-4 Code(S)		
Outpatient Encounter	Outpatient: CPT: 99201, 99202, 99203, 99204, 99205, 99211, 99212, 99213, 99214, 99215, 99241, 99242, 99243, 99244, 99245, 99341, 99342, 99343, 99344, 99345, 99347, 99348, 99349, 99350, 99381, 99382, 99383, 99384, 99385, 99386, 99387, 99391, 99392, 99393, 99394, 99395, 99396, 99397, 99401, 99402, 99403, 99404, 99411, 99412, 99429, 99455, 99456, 99483, G0402, G0438, G0439, G0463, T1015 SNOMED: PXRM BGP ECQM ECQM OUTPATIENT Observation: CPT: 99217, 99218, 99219, 99220 Emergency Department: CPT: 99281, 99282, 99283, 99284, 99285 SNOMED: 4525004 Nonacute Inpatient: CPT: 99304, 99305, 99306, 99307, 99308, 99309, 99310, 99315, 99316, 99318, 99324, 99325, 99326, 99327, 99328, 99334, 99335, 99336, 99337		
Inpatient Encounter	• SNOMED: PXRM BGP ECQM NONACUTE IP Service Category: I or H CPT: 99221, 99222, 99223, 99231, 99232, 99233, 99238, 99239, 99251, 99252, 99253, 99254, 99255, 99291 SNOMED: PXRM BGP ECQM ACUTE IP		
Advanced	POV or Problem List (active only): ■ ICD-10: A81.00, A81.01, A81.09, C25.0, C25.1, C25.2, C25.3, C25.4, C25.7, C25.8, C25.9, C71.0, C71.1, C71.2, C71.3, C71.4, C71.5, C71.6, C71.7, C71.8, C71.9, C77.0, C77.1, C77.2, C77.3, C77.4, C77.5, C77.8, C77.9, C78.00, C78.01, C78.02, C78.1, C78.2, C78.30, C78.39, C78.4, C78.5, C78.6, C78.7, C78.80, C78.89, C79.00, C79.01, C79.02, C79.10, C79.11, C79.19, C79.2, C79.31, C79.32, C79.40, C79.49, C79.51, C79.52, C79.60, C79.61, C79.62, C79.63, C79.70, C79.71, C79.72, C79.81, C79.82, C79.89, C79.9, C91.00, C91.02, C92.00, C92.02, C93.00, C93.02, C93.90, C93.92, C93.20, C93.22, C94.30, C94.32, F01.50, F01.51, F02.80, F02.81, F03.90, F03.91, F04, F10.27, F10.96, F10.97, G10, G12.21, G20, G30.0, G30.1, G30.8, G30.9, G31.01, G31.09, G31.83, G35, I09.81, I11.0, I12.0, I13.0, I13.11, I13.2, I50.1, I50.42, I50.43, I50.22, I50.23, I50.30, I50.31, I50.32, I50.33, I50.40, I50.41, I50.42, I50.43, I50.810, I50.811, I50.812, I50.813, I50.814, I50.82, I50.83, I50.84, I50.89, I50.9, J43.0, J43.1, J43.2, J43.8, J43.9, J68.4, J84.10, J84.112, J84.17, J84.170, J84.178, J96.10, J96.11, J96.12, J96.20, J96.21, J96.22, J96.90, J96.91, J96.92, J98.2, J98.3, K70.10, K70.11, K70.2, K70.30, K70.31, K70.40, K70.41, K70.9, K74.0, K74.00, K74.01, K74.02, K74.1, K74.2, K74.4, K74.5, K74.60, K74.69, N18.5, N18.6		
Dementia Medications	SNOMED: SNOMED data set PXRM BGP ECQM ADV ILLNESS Medication Taxonomy: BGP ECQM DEMENTIA MEDS (medications must not have a comment of RETURNED TO STOCK)		

Number of Records Reviewed (Column 3b)

Report the total number of diabetic **BPHC facility patients** by race and Hispanic, Latino/a, or Spanish identity, regardless of whether they were specifically treated for diabetes.

Total Patients with HbA1c > 9% or No Test during the Report Year (Column 3f)

Report the total number of patients by race and Hispanic, Latino/a, or Spanish identity who are aged 18–75 years, had one medical visit during the report period, have been diagnosed with diabetes any time prior to the end of the report period, whose most recent **HbA1c** was greater than 9%, or who did not receive a **HbA1c test** during the report period or whose test results were missing.

Note: Under no circumstances may a health center report more diabetic Hispanic/Latino/Spanish or individuals from any given race in **Column 3a** than reported on **Table 3B**.

Under most circumstances line h will be relatively small. Use line h only if you specifically ask a patient their race and whether or not they are Hispanic, Latino/a, or Spanish origin and they specifically choose not to answer the questions. Those who do provide their race but do not check that they are Hispanic, Latino/a, or Spanish origin on an intake form should be considered non-Hispanic, Latino/a, or Spanish origin.

Hemoglobin A1c Definitions

- CPT: 83036, 83037, 3044F-3046F:
 - CPT 83036 and 83037 indicate tests with no result and will be included in the A1c greater than (>) 9% numerator (Column 3f)
 - CPT 3044F indicates an A1c level less than (<) 7% and will be included in Column 3d1 (less than [<] 8%)
 - CPT 3046F indicates an A1c level greater than (>) 9% and will be included in Column 3f
- LOINC taxonomy; or site-populated taxonomy DM AUDIT HGB A1C TAX:
 - A1cs documented by LOINC or with a lab test included in lab taxonomy DM AUDIT HGB A1C TAX will be reported in the appropriate category according to the A1c result.

Note: Detailed patient lists can be produced from the List menu option within the Manager Utilities for All DM Patients by Race & Hisp Identity (MU/LST/LST3/DM/DMR) and All DM Pts w/o A1c or greater than (>) 9 by Race & Hisp Identity (MU/LST/LST3/DM/DMR1) to assist sites with verifying the information reported by RPMS UDS.

Figure 5-29 through Figure 5-51 show a sample RPMS UDS Table 7 report.

	n 01, 2024 throug	Natives and No	on 01) SPARITIES	Page 1 2 15, 2024
Line Description				Patients (a)
0 HIV-Positive Pred	gnant Patients***	*****	* * * * * * * * * * * * * * * *	** 3
2 Deliveries Perfor	rmed by Health Ce	nter's Provide	ers********	** 0
Line Race and # Ethnicity	Delivered During the	<1500 grams	Live Births: 1500-2499 grams	
	Year (1a)	(1b)	(1c)	(1d)
Mexican, Mexica	 an American, Chic	 :ano/a	[[<u> </u>
lalm Asian Indian				
1a2m Chinese				
1a3m Filipino				
1a4m Japanese				
1a5m Korean		<u> </u>		
1a6m Vietnamese				
1a7m Other Asian				
1b1m Native Hawaiian	n			
1b2m Other Pacific Islander				1
1b3m Guamanian or Chamorro				
1b4m Samoan	1 1			
1cm Black/African American				_

_____|_____

Figure 5-29: Sample RPMS UDS Report for Table 7, page 1

UDS No Report	UDS 2024 D. 000001 Sing Period: Jan (Stion: All (both)		gh Dec 31, 2024		Page 2 2 15, 2024	
		E 7 - HEALTH OU ction A: Delive				
	Race and	Prenatal Care Patients Who Delivered During the Year (1a)	<1500 grams			
•	American Indian/ Alaska Native	 	 	 		
1em	White			<u> </u>		
	More than One Race	 	 	 		
	Unreported/Chose Not to Disclose Race		 - 	 		
	Subtotal Mexican, Mexican American, Chicano/a	 	 	 		
	Puerto Rican					
Talp	Asian Indian					
1a2p	Chinese			I		
1a3p	Filipino					
la4p	Japanese			l		
1a5p	Korean					
1a6p	Vietnamese					
1a7p	Other Asian	 		l 		

Figure 5-30: Sample RPMS UDS Report for Table 7, page 2

DU UDS 2024 DEMO INDIAN HOSPITAL Page 3
UDS No. 000001 Date Run: Dec 15, 2024
Reporting Period: Jan 01, 2024 through Dec 31, 2024
Population: All (both Indian/Alaskan Natives and Non 01)

		E 7 - HEALTH OU ction A: Delive			
Line #	 Race and	Prenatal Care Patients Who Delivered During the Year	<1500 grams 	1500-2499 grams 	=>2500 grams
		(1a)	(1b)	(1c)	(1d)
<u>lblp</u>	 Native Hawaiian		I		
1b2p	Other Pacific				
_	Islander	i	i	i	
1b3p	Guamanian or	 			
_	Chamorro	l l	I	I	
<u>1b4p</u>	Samoan	 	I		
1cp	Black/African	 			
101	American	İ	İ	İ	
1dp	American Indian/				
-	Alaska Native	i	i	i	
1ep	White	 			
1fp	More than One				
-	Race	i i	İ	i	
1gp	Unreported/Chose	 			
	Not to Disclose			!	
	Race	l	l	l	
	Subtotal				
	Puerto Rican	l	I	I	
	Cuban				
1a1c	Asian Indian				
	Chinese				

Figure 5-31: Sample RPMS UDS Report for Table 7, page 3

DU UDS No.	UDS 2024	DEMO INDIAN H	OSPITAL	Date Run: Dec	Page 4			
Reportin	Reporting Period: Jan 01, 2024 through Dec 31, 2024 Population: All (both Indian/Alaskan Natives and Non 01)							
		BLE 7 - HEALTH OUTCO Section A: Deliverie						
		Prenatal Care Li Patients Who <1						
Line R # E	ace and thnicity	Delivered During the Year		grams	, 2000 grams			

		(1a)	(1b)	(1c)	(1d)
1a3c	Filipino	l 			
1a4c	Japanese		I		
1a5c	Korean		1		
1a6c	Vietnamese	 	I		
1a7c	Other Asian		I		
1b1c	Native Hawaiian	l	I	l	
	Other Pacific Islander	 	 	 	
	Guamanian or Chamorro	 	 	 	
1b4c	Samoan	<u> </u>	I	l	
	Black/African American	 	 	 	
	American Indian/ Alaska Native	l I	 	 	
1ec	White	l	I	l	
	More than One Race	 	 	 	
	Unreported/Chose Not to Disclose Race	 	 	 	
	Subtotal Cuban	1	1		

Figure 5-32: Sample RPMS UDS Report for Table 7, page 4

DU IIDS No	UDS 2024	DEMO INDIA	AN HOSPITAL	Dato Bun: Doo	Page 5			
Report	UDS No. 000001 Date Run: Dec 15, 2024 Reporting Period: Jan 01, 2024 through Dec 31, 2024 Population: All (both Indian/Alaskan Natives and Non 01)							
		LE 7 - HEALTH OU ection A: Delive						
		Prenatal Care	Live Births:	Live Births:	Live Births:			
1		Patients Who	<1500 grams	1500-2499	=>2500 grams			
Line	Race and	Delivered		grams				
#	Ethnicity	During the						
		Year						
		(1a)	(1b)	(1c)	(1d)			
	Another Hispani	c, Latino/a, or	Spanish Origin	1				
1a1a	Asian Indian							

1a2a	Chinese	1			l	
1a3a	Filipino	I	I	I	1	
1a4a	Japanese			I	I	
1a5a	Korean			I		
1a6a	Vietnamese		l	l		
1a7a	Other Asian				1	
1b1a	Native Hawaiian	I		I		
	Other Pacific Islander					
1b3a	Guamanian or Chamorro					
1b4a	Samoan	1	I	l		
1ca	Black/African American	 				
1da	American Indian Alaska Native	/				
	 White					

Figure 5-33: Sample RPMS UDS Report for Table 7, page 5

DU DU	UDS 2024	DEMO INDIA	AN HOSPITAL	Date Run: Dec	Page 6	
Report	ting Period: Jan ation: All (both			4	, 10, 2024	
		E 7 - HEALTH OU ction A: Delive				
	 Race and Ethnicity	Prenatal Care Patients Who Delivered During the			Live Births: =>2500 grams	
π	Ecumenty 	Year (1a)	 (1b)	 (1c)	(1d)	
_	 More than One Race	 	 	 		
,	Unreported/Chose Not to Disclose Race		 	 		
	Subtotal	I	 	<u> </u>		
	Another Hispanic,					
	Latino/a, or			 		
	Spanish Origin	i		i		
	Hispanic, Latino	/a, or Spanish	Origin Combine	ed		
1a1o	Asian Indian	1	I	I		
<u>1a2o</u>	Chinese	I		I		
1a3o	Filipino	1			 	
1a4o	Japanese	T				
1a5o	Korean	1				
 1a6o	Vietnamese	1	l			
1a7o	Other Asian	1				
1b1o	Native Hawaiian	1	l			
	Other Pacific Islander		 	 		

Figure 5-34: Sample RPMS UDS Report for Table 7, page 6

```
DU UDS 2024 DEMO INDIAN HOSPITAL Page 7
UDS No. 000001 Date Run: Dec 15, 2024
Reporting Period: Jan 01, 2024 through Dec 31, 2024
Population: All (both Indian/Alaskan Natives and Non 01)

TABLE 7 - HEALTH OUTCOMES AND DISPARITIES
Section A: Deliveries and Birth Weight
```

Line #	 Race and Ethnicity	Delivered During the	Live Births: <1500 grams		Live Births: =>2500 grams
	 	Year (1a) 	(1b)	 (1c) 	 (1d)
1b3o	Guamanian or Chamorro	; 			
1b4o	Samoan				I
	Black/African American				
	American Indian/ Alaska Native			 	
1eo	White				
1fo	More than One Race			l	
1go	Unreported/Chose Not to Disclose Race			 	
	Subtotal Hispanic, Latino/a or				
	Spanish Origin Combined				
	Total Hispanic, Latino/a, or Spanish Origin			 	
	Not Hispanic, La	tino/a, or Span	nish Origin		
2a1	Asian Indian				

Figure 5-35: Sample RPMS UDS Report for Table 7, page 7

UDS No	-	DEMO INDIAN n 01, 2024 throug h Indian/Alaskan	h Dec 31, 2024		Page 8 : 15, 2024
	TA	BLE 7 - HEALTH OU Section A: Delive			
		Section A: Delive	ries and bitt	i weight	
		Prenatal Care	Live Births:	Live Births:	Live Births:
		Patients Who	<1500 grams	1500-2499	=>2500 grams
Line	Race and	Delivered		grams	
#	Ethnicity	During the			
		Year			
		(1a)	(1b)	(1c)	(1d)
2a2	Chinese			·	
		'	'	'	

2a3	Filipino		1	1	I
2a4	Japanese		Τ		I
2a5	Korean	I	1	I	I
2a6	Vietnamese	I	1	I	1
2a7	Other Asian	I	1	I	1
2b1	Native Hawaiian	I		I	I
2b2	Other Pacific Islander		1		
2b3	Guamanian or Chamorro		1		1
2b4	Samoan		T		I
2c	Black/African American		1		
2d	American Indian/ Alaska Native	/ 	1		
2e	White	I	Ι	I	1
2f	More than One Race	 	 	 	1

Figure 5-36: Sample RPMS UDS Report for Table 7, page 8

DU UDS No	UDS 2024	DEMO INDIAN	HOSPITAL	Date Run: Dec	Page 9
Report	ting Period: Jan ()1, 2024 throug	ph Dec 31, 2024		,
Popula	ation: All (both 1	Indian/Alaskan	Natives and No	on 01)	
	ширт г	E 7 - HEALTH OU	INCOMEC AND DIC	DADIMIEC	
		ction A: Delive			
	<u> </u>			Live Births:	
- .			<1500 grams		=>2500 grams
	Race and	Delivered	ļ	grams	
#	Ethnicity	During the	ļ		
		Year	(41)		(4.1)
	 	(1a)	(1b)	(1c)	(1d)
2g	Unreported/Chose				
_	Not to Disclose		I	1	
	Race	I	I	I	
	Total Not				
	Hispanic,		'		
	Latino/a, or		'i		
	Spanish Origin	İ	, İ	İ	
	Unreported/Chose	Not to Disclos	o Pago and Eth	unicity	
	onreported/chose	NOC CO DISCIOS	e nace and Eth	штетсу	
h	Unreported/		I		

	Chose Not to Disclose Race and Ethnicity	 		 	
i	Total			ı	

Figure 5-37: Sample RPMS UDS Report for Table 7, page 9

DU UDS No	UDS 2024	DEMO INDIAN HOSPI		Page 10: Dec 15, 2024
		01, 2024 through Dec Indian/Alaskan Nativ	31, 2024	·
		E 7 - HEALTH OUTCOME on B: Controlling F		
# 	Race and Ethnicity	Total Patients 18 through 84 Years of Age with Hypertension (2a)	Records	Patients with Hypertension Controlled (2c)
'	Mexican, Mexican	American, Chicano/a	a	
1a1m	Asian Indian	1 1	1	0
1a2m	Chinese	0 1	0	0
1a3m	Filipino	0 1	0	0
1a4m	Japanese	0 1	0	0
1a5m	Korean	1 1	1	0
1a6m	Vietnamese	0 1	0	0
1a7m	Other Asian	0 1	0	0
1b1m	Native Hawaiian	0 1	0	0
1b2m	Other Pacific Islander	0 1	0	0
1b3m	Guamanian or Chamorro	0	0	0
1b4m	Samoan	0 1	0	0
	Black/African American	1 1	1	0
	American Indian/ Alaska Native	0 1	0	0
1em	White	0 1	0	0
1fm	More than One Race	0	0	0
1gm	Unreported/Chose Not to Disclose		0	0

Race	1		1		I	
Subtotal						
Mexican, Mex	kican		1			
American,	1		1			
Chicano/a	1	3	1	3		0

Figure 5-38: Sample RPMS UDS Report for Table 7, page 10

Report		DEMO INDIAN HOSP 01, 2024 through Dec Indian/Alaskan Nativ	Date Run: c 31, 2024	Page 11 Dec 15, 2024	
		E 7 - HEALTH OUTCOME on B: Controlling F			
#	 Race and Ethnicity 	Total Patients 18 through 84 Years of Age with Hypertension (2a)	Records	Patients with Hypertension Controlled (2c)	
	Puerto Rican				
1alp	Asian Indian	0	0	0	
1a2p	Chinese	1	1	0	
1a3p	Filipino	0	0 1	0	
1a4p	Japanese	0	0	0	
1a5p	Korean	0	0	0	
1a6p	Vietnamese	0	0	0	
<u>1a7p</u>	Other Asian	0	0	0	
<u>1b1p</u>	Native Hawaiian	0	0	0	
	Other Pacific	I 0 I	0	0	
	Guamanian or Chamorro	0	0 1	0	
1b4p	Samoan	0	0	0	
-	Black/African American	0	0	0	
	American Indian/ Alaska Native	0	0	0	
1ep	White	0	0	0	
1fp	More than One Race	0	0	0	

1gp	Unreported/Cho	se	0	I	0		0	
	Not to Disclose	e		1		1		
	Race	- 1		1		1		
								_
	Subtotal			1		1		
	Puerto Rican	1	1	1	1	1	0	

Figure 5-39: Sample RPMS UDS Report for Table 7, page 11

Report		DEMO INDIAN HOSP: 01, 2024 through Dec Indian/Alaskan Nativ	Date Run: c 31, 2024	Page 12 Dec 15, 2024
		E 7 - HEALTH OUTCOME on B: Controlling E		
#	 Race and Ethnicity 	Total Patients 18 through 84 Years of Age with Hypertension (2a)	Records	Patients with Hypertension Controlled (2c)
	Cuban			
1a1c	Asian Indian	0	0 1	0
1a2c	Chinese	1 0	0 1	0
1a3c	Filipino	1	1 1	1
la4c	Japanese	0	0	0
1a5c	Korean	1 0	0	0
1a6c	Vietnamese	1 0	0	0
1a7c	Other Asian	1 0	0	0
1b1c	Native Hawaiian	0	0	0
	Other Pacific Islander	0	0	0
	Guamanian or Chamorro	0	0	0
1b4c	Samoan	0	0	0
	Black/African American	0	0	0
	American Indian/ Alaska Native	0	0	0
1ec	White	1 0	0 1	0
1fc	More than One Race	1	1 1	0

1gc	Unreported/Chose Not to Disclose Race	0	 	0	 	0	
	Subtotal Cuban	2	l	2	I	1	

Figure 5-40: Sample RPMS UDS Report for Table 7, page 12

DU UDS No	UDS 2024	DEMO INDIAN HOSP		Page 13
Report	ing Period: Jan	01, 2024 through Dec Indian/Alaskan Natio	c 31, 2024	. Dec 13, 2024
горита	cton. All (both	Ilidiali/Alaskali Nati	ves and Non VI)	
		LE 7 - HEALTH OUTCOM		
	Secti	on B: Controlling D	High Blood Pressure	
		Total Patients 18	Number of	Patients with
#	Race and		Records	Hypertension
	Ethnicity	of Age with Hypertension	Reviewed	Controlled
		(2a)	(2b)	(2c)
I			!I	
	Another Hispanic	c, Latino/a, or Span	isn Origin	
1a1a	Asian Indian	0	0 1	0
1,22	Chinese	1 0	I 0 I	0
laZa	CHIHese	0	0 1	0
1a3a	Filipino	0	0 1	0
1a4a	Japanese			0
		<u>-</u>		
1a5a	Korean	0	0	0
1a6a	Vietnamese	0	0 1	0
1a7a	Other Asian	0	0 1	0
1b1a	Native Hawaiian	1 0	0 1	0
1b2a	Other Pacific	0	0 1	0
1	Islander	1		
1b3a	Guamanian or		0 1	0
1	Chamorro		1	
1b4a	Samoan	I 0	I 0 I	0
		· · · · · · · · · · · · · · · · · · ·	0	· · · · · · · · · · · · · · · · · · ·
	Black/African	1	1 1	0
	American			
1da	American Indian/	/ l 1	1 1	0
1	Alaska Native		I	
1ea	White	0	0 1	0
1fa	More than One		0 1	0
I	Race			
1ga	Unreported/Chose	<u> </u>	I 0 I	0
,	•			

Not to Disclose	1				1	
Race	1		1		I	
Subtotal						
Another	1				1	
Hispanic,	1		1		1	
Latino/a, or	1				1	
Spanish Origin	1	3	1	3	1	0

Figure 5-41: Sample RPMS UDS Report for Table 7, page 13

DU UDS 2024 UDS No. 000001 Reporting Period:		NDIAN HOSPI	Date R	Page 14 un: Dec 15, 2024	
Population: All (ooth Indian/Ala	askan Nativ	es and Non 01)		
			S AND DISPARITIE igh Blood Pressu		
# Race and Ethnicity 		34 Years ith	Number of Records Reviewed (2b)	Patients with Hypertension Controlled (2c)	
Hispanic, L	atino/a, or Spa	anish Origi	n Combined	I	
lalo Asian India:	n	0	0	I 0	
1a2o Chinese	1	0	0	0	
1a3o Filipino	1	0	0	0	
1a4o Japanese	I	0	0	0	
1a5o Korean	I	1	1	1 0	
1a60 Vietnamese	I	1	1	0	
1a7o Other Asian	I	0	0	0	
1b1o Native Hawa	·	0	0	0	
1b2o Other Pacif	ic	0	0	0	
1b3o Guamanian o	r	0	0	0	
1b4o Samoan		1	1	0	
1co Black/Afric	an 	0	0	0	
1do American Ind Alaska Nati		0	0	0	
leo White	Ι	1	1	0	
1fo More than O	ne	0	0	0	

	Race		I		I		
1go	Unreported/Chose	1		1	1	0	
	Not to Disclose		1				
	Race		1		I		
	Subtotal						
	Hispanic,		1				
	Latino/a or		1				
	Spanish Origin		1				
	Combined	5	1	5	I	0	
	Total Hispanic,						
	Latino/a, or		1				
	Spanish Origin	14	I	14	I	1	

Figure 5-42: Sample RPMS UDS Report for Table 7, page 14

Repor	ation: All (both	DEMO INDIAN HOSP	Date Run c 31, 2024 ves and Non 01)	Page 15: Dec 15, 2024
		LE 7 - HEALTH OUTCOM ion B: Controlling D		
#	 Race and Ethnicity 	Total Patients 18 through 84 Years of Age with Hypertension (2a)		Patients with Hypertension Controlled (2c)
	Not Hispanic, La	atino/a, or Spanish (Origin	·
2a1	Asian Indian	0	0	0
2a2	Chinese	0	0	0
2a3	Filipino	0	0	0
2a4	Japanese	0	0	0
2a5	Korean	0	0	0
2a6	Vietnamese	1 0	1 0	1 0
2a7	Other Asian	1	1	I 0
2b1	Native Hawaiian	1 2	2	1 0
_	Other Pacific Islander	0	0	0
2b3	Guamanian or Chamorro	0	0	0
2b4	Samoan	0	0	0
2c	Black/African American	I 0	0 	0 I

2d American Ind Alaska Nativ		0	 	0	 	0
2e White	l	0	I	0	l l	0

Figure 5-43: Sample RPMS UDS Report for Table 7, page 15

_	ting Period: Jan	DEMO INDIAN HOSP 01, 2024 through Dec Indian/Alaskan Nativ	Date Run c 31, 2024	Page 16 : Dec 15, 2024						
	TABLE 7 - HEALTH OUTCOMES AND DISPARITIES Section B: Controlling High Blood Pressure									
#	 Race and Ethnicity 	Total Patients 18 through 84 Years of Age with Hypertension		Patients with Hypertension Controlled						
	l 	(2a) 	(2b) 	(2c)						
2f	More than One Race	0	0	0 						
2g	Unreported/Chose Not to Disclose Race	0 0	0 	0 						
	Total Not Hispanic, Latino/a, or Spanish Origin			 0						
	Unreported/Chose Not to Disclose Race and Ethnicity									
h	Unreported/ Chose Not to Disclose Race and Ethnicity		 - - 2	 0						
i	Total	19	19	1						

Figure 5-44: Sample RPMS UDS Report for Table 7, page 16

	J UD		DEMO INDIAN HOSE		Run: Dec	Page 17 : 15, 2024
)1, 2024 through De	ec 31, 2024		.,
Po	opulatio	n: All (both 1	Indian/Alaskan Nati	ves and Non 01)		
		TABLE	7 - HEALTH OUTCOM	MES AND DISPARITI	ES	
		Section	C: Diabetes: Hemog	globin Alc Poor C	ontrol	
-			Total Patients 18	Number of	Pat	tients with
#	‡ R	ace and	through 74 Years	Records	HbA	1c >9.0% or No
	E	thnicity	of Age with	Reviewed	Tes	st During Year
			Diabetes	1	T	
			(3a)	(3b)	((3f)

l ı		l .		I		1	
'	Mexican, Mexican	American,	Chicano/	i B		. '	
1a1m	Asian Indian	I	1	I	1	I	1
1a2m	Chinese	I	0	I	0	T	0
1a3m	Filipino	I	0	I	0	I	0
1a4m	Japanese	I	0	I	0	I	0
1a5m	Korean	I	1	I	1	T	1
la6m	Vietnamese	I	0	I	0	T	0
1a7m	Other Asian	l	0		0	I	0
1b1m	Native Hawaiian	l	0	l	0	T	0
	Other Pacific Islander	 	1	 	1		1
	Guamanian or Chamorro		0	 	0		0
1b4m	Samoan		0		0	1	0
	Black/African American	 	1	 	1		1
	American Indian/ Alaska Native	 	0	 	0		0
1em	White	I	0	I	0	T	0
•	More than One Race	 	0	 	0		0
1	Unreported/Chose Not to Disclose Race		0	 	0	 	0
	Subtotal Mexican, Mexican American, Chicano/a		4		4	 	4
					±	L	

Figure 5-45: Sample RPMS UDS Report for Table 7, page 17

```
UDS 2024
DU
                         DEMO INDIAN HOSPITAL
                                                                 Page 18
UDS No. 000001
                                                   Date Run: Dec 15, 2024
Reporting Period: Jan 01, 2024 through Dec 31, 2024
Population: All (both Indian/Alaskan Natives and Non 01)
                  TABLE 7 - HEALTH OUTCOMES AND DISPARITIES
               Section C: Diabetes: Hemoglobin Alc Poor Control
                      |Total Patients 18 | Number of
                                                           | Patients with
                      |through 74 Years | Records
                                                           | HbA1c >9.0% or No
       Race and
       Ethnicity
                      of Age with
                                       | Reviewed
                                                           | Test During Year
```

 		Diabetes (3a) 	 (3b) 	 (3f) 	
	Puerto Rican				
lalp	Asian Indian	0	0	1 0	_
1a2p	Chinese	1	1	1	_
1a3p	Filipino	0	0	1 0	_
1a4p	Japanese	0	0	1 0	_
1a5p	Korean	0	0	1 0	_
1a6p	Vietnamese	0	0	0	
1a7p	Other Asian	0	0	0	_
1b1p	Native Hawaiian	0	0	0	
_	Other Pacific Islander	0	0	0 	
	Guamanian or Chamorro	0	0	0	_
1b4p	Samoan	0	0	0	_
_	Black/African American	0	0	0	_
	American Indian/ Alaska Native	0	0	0	_
1ep	White	0	0	1 0	
_	More than One Race	0	0	0	_
- I	Unreported/Chose Not to Disclose Race		0 	0	_
	Subtotal Puerto Rican	1	1	1	_

Figure 5-46: Sample RPMS UDS Report for Table 7, page 18

```
DU
      UDS 2024
                         DEMO INDIAN HOSPITAL
                                                                  Page 19
UDS No. 000001
                                                    Date Run: Dec 15, 2024
Reporting Period: Jan 01, 2024 through Dec 31, 2024
Population: All (both Indian/Alaskan Natives and Non 01)
                  TABLE 7 - HEALTH OUTCOMES AND DISPARITIES
               Section C: Diabetes: Hemoglobin Alc Poor Control
                      |Total Patients 18 | Number of
                                                            | Patients with
       Race and
                      |through 74 Years | Records
                                                            | HbA1c >9.0% or No
       Ethnicity
                      of Age with
                                        | Reviewed
                                                            | Test During Year
```

	 - 	Diabetes (3a) 	 (3b) 	 (3f) 	
	Cuban				-
la1c	Asian Indian	0	0	1 0	-
1a2c	Chinese	0	0	0	-
1a3c	Filipino	1	1	1	-
1a4c	Japanese	0	Ι 0	I 0	_
1a5c	Korean	0	Ι 0	I 0	_
1a6c	Vietnamese	0	1 0	0	
1a7c	Other Asian	1 0	1 0	0	_
1b1c	Native Hawaiian	1 0	1 0	0	-
	Other Pacific Islander	0	0	0	-
	Guamanian or Chamorro	0	I 0 I	0 	_
1b4c	Samoan	1 0	1 0	Ι 0	_
	Black/African American	0	I 0 I	0 	_
	American Indian/ Alaska Native	0	l 0	0	_
1ec	White	0	0	0	-
	More than One Race	1	1	1 	-
1gc	Unreported/Chose Not to Disclose Race	0	0	0 	
	Subtotal Cuban	2	2	2	

Figure 5-47: Sample RPMS UDS Report for Table 7, page 19

```
DU UDS 2024 DEMO INDIAN HOSPITAL Page 20
UDS No. 000001 Date Run: Dec 15, 2024
Reporting Period: Jan 01, 2024 through Dec 31, 2024
Population: All (both Indian/Alaskan Natives and Non 01)

TABLE 7 - HEALTH OUTCOMES AND DISPARITIES
Section C: Diabetes: Hemoglobin Alc Poor Control

| Total Patients 18 | Number of | Patients with |
# | Race and | through 74 Years | Records | HbAlc >9.0% or No |
| Ethnicity | of Age with | Reviewed | Test During Year |
| Diabetes | Diabetes
```

		(3a)	(:	3b)	(;	3f)
'	Another Hispanic	, Latino/a, or	Spanish O	rigin		
lala	Asian Indian	0	1	0		0
1a2a	Chinese	0		0	I	0
1a3a	Filipino	0	Ι	0	I	0
la4a	Japanese	0		0	1	0
1a5a	Korean	0		0		0
1a6a	Vietnamese	0	I	0	I	0
1a7a	Other Asian	0	I	0	I	0
1b1a	Native Hawaiian	0	I	0	I	0
	Other Pacific Islander	0	1	0	I I	0
	Guamanian or Chamorro	1 	I I	1	I I	1
1b4a	Samoan	0	1	0		0
1ca	Black/African American	1	 	1	 	1
	American Indian/ Alaska Native	1 		1	 	1
lea	White	0	I	0	I	0
1fa	More than One Race	0	1	0	I I	0
	Unreported/Chose Not to Disclose Race			0		0
	Subtotal Another Hispanic, Latino/a, or	 				
	Spanish Origin	3	İ	3	İ	3

Figure 5-48: Sample RPMS UDS Report for Table 7, page 20

```
DU UDS 2024 DEMO INDIAN HOSPITAL Page 21
UDS No. 000001 Date Run: Dec 15, 2024
Reporting Period: Jan 01, 2024 through Dec 31, 2024
Population: All (both Indian/Alaskan Natives and Non 01)

TABLE 7 - HEALTH OUTCOMES AND DISPARITIES
Section C: Diabetes: Hemoglobin Alc Poor Control
```

#	Race and Ethnicity 	through 74 Years of Age with Diabetes (3a)	Records Reviewed (3b)	HbA1c >9.0% or No Test During Year (3f)
	 	/a, or Spanish Orig	I	İ
lalo	Asian Indian	0	0	0
1a2o	Chinese	0	0	0
1a3o	Filipino	0	0	0
1a4o	Japanese	0	0	0
1a5o	Korean	0	0	0
1a6o	Vietnamese	1	1	1
1a7o	Other Asian	1 0	1 0	Ι 0
1b1o	Native Hawaiian	0	0	0
1b2o	Other Pacific Islander	0	0	0
1b3o	Guamanian or Chamorro	0	0	0
1b4o	Samoan	1	1	1
1co	Black/African American	1	1 	1
1do	American Indian/ Alaska Native	5 	5 	5
1eo	White	1	1	1
1fo	More than One Race	0	I 0	0
1go	Unreported/Chose Not to Disclose Race		1 	1 1
	Subtotal Hispanic, Latino/a or Spanish Origin Combined	1 10	 	 10
	Total Hispanic, Latino/a, or Spanish Origin	20	20	20

Figure 5-49: Sample RPMS UDS Report for Table 7, page 21

DU	UDS 2024	DEMO INDIAN HOSPITAL	Page 22
UDS No	. 000001		Date Run: Dec 15, 2024

		E 7 - HEALTH OUTCOM C: Diabetes: Hemog		
#	Ethnicity	Total Patients 18 through 74 Years of Age with Diabetes (3a)	Records Reviewed (3b)	Patients with HbA1c >9.0% or No Test During Year (3f)
		tino/a, or Spanish		
2a1	Asian Indian	0	0	0
2a2	Chinese	0	0	0
2a3	Filipino	0	0	0
2a4	Japanese	0	0	J 0
2a5	Korean	0	1 0	I 0
2a6	Vietnamese	0	1 0	I 0
2a7	Other Asian	1 0	1 0	J 0
2b1	Native Hawaiian	2	2	2
2b2	Other Pacific Islander	0	0	0
2b3	Guamanian or Chamorro	0	I 0 I	I 0
2b4	Samoan	0	0	1 0
2c	Black/African American	I 0	I 0	I 0
2d	American Indian/ Alaska Native	201	201	195
2e	White	1 0	1 0	0

Figure 5-50: Sample RPMS UDS Report for Table 7, page 22

```
DU UDS 2024 DEMO INDIAN HOSPITAL Page 23
UDS No. 000001 Date Run: Dec 15, 2024
Reporting Period: Jan 01, 2024 through Dec 31, 2024
Population: All (both Indian/Alaskan Natives and Non 01)

TABLE 7 - HEALTH OUTCOMES AND DISPARITIES
Section C: Diabetes: Hemoglobin Alc Poor Control

| Total Patients 18 | Number of | Patients with |
# | Race and | through 74 Years | Records | HbAlc >9.0% or No |
| Ethnicity | of Age with | Reviewed | Test During Year |
| Diabetes | Diabetes
```

		(3a)		(3b)		(3f)	
<u>2f</u>	_ More than One	2	¦	2	¦	1	
	Race		i		i		
2g	Unreported/Chose	0		0		0	
	Not to Disclose				1		
	Race		1		I		
	Total Not						
	Hispanic,		1		1		
	Latino/a, or		1		1		
	Spanish Origin	205	I	205	I	198	
	Unreported/Chose	Not to Disclose	Race a	nd Ethnicit	У		
<u></u>	Unreported/						
	Chose Not to		1		1		
	Disclose Race						
	and Ethnicity	2	İ	2	i	2	
		227		227		220	

Figure 5-51: Sample RPMS UDS Report for Table 7, page 23

5.2.8 Table 9D, Patient-Related Revenue

Table 9D, Patient-Related Revenue, collects information on charges, collections, supplemental payments, contractual allowances, self-pay sliding discounts, and self-pay bad debt write-off. Table 9D is included only in the Universal Report.

Note: Because there is no way to distinguish between non-managed care, capitated managed care, and fee-for-service managed care in RPMS, only the totals lines (3, 6, 9, 12, and 14) and line 13 will be calculated. Table 9D: Patient-Related Revenue (Delimited Rept) can be used to help sites complete this table.

5.2.8.1 Rows-Payer Categories and Form of Payment

There are five payer categories defined by BPHC and are described in the following bullets. Except for **Self-Pay**, each category has three sub-groupings: non-managed care, capitated managed care, and fee-for-service managed care.

- **Medicaid (Lines 1–3).** All services billed to and paid for by Medicaid (Title XIX) regardless of whether they are paid directly or through a fiscal intermediary or an HMO. The following is included in the counts for these lines:
 - Medicaid (Title XIX).
 - CHIP paid through Medicaid.

- Cross-over services that are reclassified to Medicaid after initial submission to Medicare are reported here.
- **Medicare (Lines 4–6).** All services billed to and paid for by Medicare (Title XVIII) regardless of whether they are paid directly or through a fiscal intermediary or an HMO.
- Other Public (Lines 7–9). All services billed to and paid for by State or local governments through programs other than indigent care programs. The following is included in the counts for these lines:
 - CHIP when it is paid for through commercial carriers.
 - Family planning programs such as Breast and Cervical Cancer Control Programs with various state names, other dedicated state or local programs, and state insurance plans.

Reporting on state or local indigent care programs that subsidize services rendered to the uninsured is as follows:

- Report all charges for these services and collections from patients as Self-Pay (line 13 columns a and b of this table);
- Report all amounts not collected from the patients as sliding discounts or bad debt write-off, as appropriate, on line 13 columns e and f of this table; and
- Report collections from the associated state and local indigent care programs on Table 9E and specify the program paying for the services. State/local indigent care programs are reported on line 6a on that table.

Do not classify anything as an indigent care program without first reviewing this in a **UDS Training Program** or with the **UDS Help line**.

- Private (Lines 10–12). All services billed to and paid for by commercial or private insurance companies and do not include any services that fall into one of the other payer categories. The following is included in the counts for these lines:
 - Insurance purchased for public employees or retirees such as Tricare, Trigon, the Federal Employees Insurance Program, Workers Compensation, etc.
 - Contract payments from other organizations who engage the clinic on a feefor-service or other reimbursement basis such as a **Head Start** program that pays for annual physical exams at a contracted rate, or a school, jail, or large company that pays for provision of medical care at a per-session or negotiated rate.
- Self-pay (Line 13). All services and charges where the responsible party is the patient, including charges for indigent care programs.

Note: This includes the reclassified co-payments, deductibles, and charges for uncovered services for otherwise insured individuals that become the patient's personal responsibility.

5.2.8.2 Columns: Charges, Payments and Adjustments related to services delivered (Reported on a cash basis) Definitions

Because RPMS does not collect data for **c-c4**, and sites may use different codes for **Columns e** and **f**, only **Columns a**, **b**, and **d** will be calculated.

Column a: Full Charges this Period

This column records the total charges for each payer source. This should always reflect the full charge (per the fee schedule) for services rendered to patients in that payer category.

Column b: Amount Collected this Period

This column records the amount of net receipts for the year on a cash basis, regardless of the period in which the paid for services were rendered.

• Column c: Retroactive Settlements, Receipts or Paybacks

This column gives details on cash receipts or payments for FQHC reconciliation, managed care pool distributions, payments from managed care withholds, and paybacks to FQHC or HMOs are reported in Columns c1–c4.

• Column c1: Collection of Reconciliation/Wrap Around, Current Year

This column lists details on cash receipts or payments for FQHC reconciliation, managed care pool distributions, payments from managed care withholds, and paybacks to FQHC or HMOs are reported in Columns c1-c4.

• Column c2: Collection of Reconciliation/Wrap Around, Previous Years

This column displays **FQHC** cash receipts from Medicare and Medicaid that cover services provided during previous reporting periods.

Column c3: Collection of Other Retroactive Payments Including Risk Pool/Incentive/Withhold

This column displays other cash payments including managed care risk pool redistribution, incentives, and withholds, from any payer. These payments are only applicable to managed care plans.

• Column c4: Penalty/Payback

This column lists payments made to **FQHC** payers because of overpayments collected earlier and payments made to managed care plans (e.g., for over-utilization of the inpatient or specialty pool funds).

• Column d: Allowances

This column displays allowances that are granted as part of an agreement with a third-party payer.

• Column e: Sliding Discounts

This column lists reductions to patient charges based on the patient's ability to pay, as determined by the health center's sliding discount schedule.

• Column f: Bad Debt Write Off

This column lists only bad debts from patients recorded on this table.

Table 9D Logic

RPMS UDS reviews every visit (see Section 4.2.2) for patients who meet the **RPMS UDS** definition of a patient. This report includes **A/R** transactions for patients who are considered to be **UDS** patients (patients included in **Table 3A**) during the report period.

Figure 5-52 through Figure 5-57 show a sample RPMS UDS Table 9D report.

DU UDS 2024 UDS No. 000001 Reporting Period: Jan Population: All (both		n Dec 31, 2024	Page 1 Date Run: Dec 15, 2024 01)	
TABLE 9D - PATIENT SE Calendar Year: Januar		ugh December 31	, 2024	
PAYER CATEGORY		FULL CHARGES THIS PERIOD (a)	AMOUNT COLLECTED THIS PERIOD (b)	
Medicaid Non-Manag	red			
Medicaid Managed (2a. (capitated)	Care			
Medicaid Managed (2b. (fee-for-service)	Care			
TOTAL MEDIC 3. (SUM OF LINES		10,120,940.50	7,520,297.69	
Medicare Non-Manag 4. Care	red			
Medicare Managed (5a. (capitated)	are			
Medicare Managed (5b. (fee-for-service)	are			
TOTAL MEDIC		5,578,328.27	2,158,319.01	
Other Public inclu7. Non-Medicaid CHIP				

```
Managed Care)

Other Public including

8a. Non-Medicaid CHIP
(Managed Care Capitated)

Other Public including

8b. Non-Medicaid CHIP
(Managed Care fee-for-service)

9. (SUM OF LINES 7+8a+8b) 0.00 0.00
```

Figure 5-52: Sample RPMS UDS Table 9D, page 1

```
UDS 2024
                           DEMO INDIAN HOSPITAL
 DII
                                                                    Page 2
UDS No. 000001
                                                    Date Run: Dec 15, 2024
Reporting Period: Jan 01, 2024 through Dec 31, 2024
Population: All (both Indian/Alaskan Natives and Non 01)
 TABLE 9D - PATIENT SERVICE REVENUE
 Calendar Year: January 1, 2024, through December 31, 2024
                                       FULL
                                                         AMOUNT
                                       CHARGES
                                                         COLLECTED
                                       THIS PERIOD
                                                         THIS PERIOD
PAYER CATEGORY
                                         (a)
                                                           (b)
   Private Non-Managed
10. Care
    Private Managed Care
11a. (capitated)
    Private Managed Care
11b. (fee-for-service)
          TOTAL PRIVATE
12.
     (LINES 10+11a+11b)
                                       12,178,983.63
                                                           1,658,168.44
13.
                                                                   0.00
    Self-Pay
                                            3,084.51
14.
             TOTAL
     (SUM OF LINES 3+6+9+12+13)
                                       27,881,336.91
                                                          11,336,785.14
```

Figure 5-53: Sample RPMS UDS Table 9D, page 2

```
DU UDS 2024 DEMO INDIAN HOSPITAL Page 3
UDS No. 000001 Date Run: Dec 15, 2024
Reporting Period: Jan 01, 2024 through Dec 31, 2024
Population: All (both Indian/Alaskan Natives and Non 01)

TABLE 9D - PATIENT SERVICE REVENUE
Calendar Year: January 1, 2024, through December 31, 2024

RETROACTIVE SETTLEMENTS, RECEIPTS AND PAYPACKS (c)
COLLECTION OF
```



Figure 5-54: Sample RPMS UDS Table 9D, page 3

```
UDS 2024
 DIJ
                           DEMO INDIAN HOSPITAL
                                                                      Page 4
UDS No. 000001
                                                      Date Run: Dec 15, 2024
Reporting Period: Jan 01, 2024 through Dec 31, 2024
Population: All (both Indian/Alaskan Natives and Non 01)
 TABLE 9D - PATIENT SERVICE REVENUE
 Calendar Year: January 1, 2024, through December 31, 2024
               RETROACTIVE SETTLEMENTS, RECEIPTS AND PAYPACKS (c)
                                                       COLLECTION OF
                              COLLECTION OTHER COLLECTION OF RECONCIL PAYMENTS:
                              RECONCILIA IATION/WRAP P4P, PENALTY, TION/WRAP AROUND RISK POOLS, PAYBACK
                                                                    PENALTY/
                                                      ETC.
                                          PREVIOUS
                              AROUND
                              CURRENT
                                         YEARS
                              YEAR
PAYER CATEGORY
                                (c1)
                                              (c2) (c3)
                                                                      (c4)
   Other Public including
7. Non-Medicaid CHIP (Non-
    Managed Care)
    Other Public including
8a. Non-Medicaid CHIP
```

```
(Managed Care Capitated)
   Other Public including
8b. Non-Medicaid CHIP
    (Managed Care fee-for-service)
    TOTAL OTHER PUBLIC
        (SUM OF LINES 7+8a+8b)
    Private Non-Managed
10. Care
   Private Managed Care
11a. (capitated)
   Private Managed Care
11b. (fee-for-service)
TOTAL PRIVATE
12. (SUM OF LINES 10+11a+11b)
13. Self-Pay
14.
             TOTAL
     (SUM OF LINES 3+6+9+12+13)
```

Figure 5-55: Sample RPMS UDS Table 9D, page 4

```
UDS 2024
                           DEMO INDIAN HOSPITAL
                                                                      Page 5
UDS No. 000001
                                                      Date Run: Dec 15, 2024
Reporting Period: Jan 01, 2024 through Dec 31, 2024
Population: All (both Indian/Alaskan Natives and Non 01)
 TABLE 9D - PATIENT SERVICE REVENUE
 Calendar Year: January 1, 2024, through December 31, 2024
                                                  SLIDING FEE BAD DEBT DISCOUNTS WRITE-OFF
                                                  DISCOUNTS
                                   ADJUSTMENTS
PAYER CATEGORY
                                                                    (f)
                                      (d)
                                                     (e)
    Medicaid Non-Managed
1.
   Care
   Medicaid Managed Care
2a. (capitated)
    Medicaid Managed Care
2b. (fee-for-service)
           TOTAL MEDICAID
         (SUM OF LINES 1+2a+2b)
                                           9,502,679.80
    Medicare Non-Managed
4. Care
   Medicare Managed Care
5a. (capitated)
   Medicare Managed Care
5b. (fee-for-service)
            TOTAL MEDICARE
    (SUM OF LINES 4+5a+5b)
                                           4,382,506.95
    Other Public including
    Non-Medicaid CHIP (Non-
    Managed Care)
    Other Public including
8a. Non-Medicaid CHIP
     (Managed Care Capitated)
   Other Public including
8b. Non-Medicaid CHIP
    (Managed Care fee-for-service)
        TOTAL OTHER PUBLIC
9.
         (SUM OF LINES 7+8a+8b)
                                                   0.00
```

Figure 5-56: Sample RPMS UDS Table 9D, page 5

```
DU UDS 2024 DEMO INDIAN HOSPITAL Page 6
UDS No. 000001 Date Run: Dec 15, 2024
Reporting Period: Jan 01, 2024 through Dec 31, 2024
Population: All (both Indian/Alaskan Natives and Non 01)
```

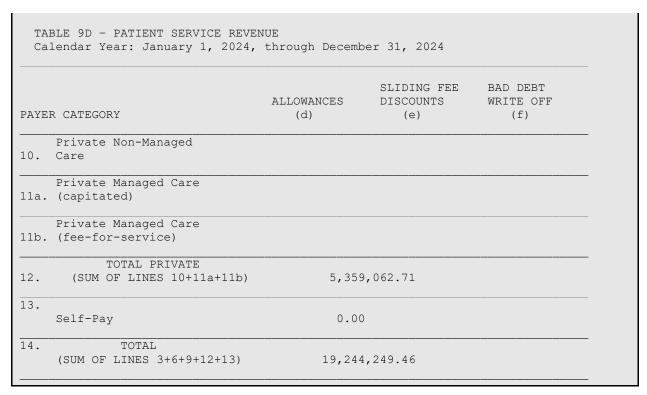


Figure 5-57: Sample RPMS UDS Table 9D, page 6

5.3 ES–All Electronic Submission Templates

All **Electronic Submission Templates** will create a delimited file (for use in Excel) for each table to correspond to the tabs in the **UDS Submission Template**. These delimited files are designed for the user to be able to copy and paste the data into the official **HRSA UDS Submission Template** for uploading to **HRSA**.

Note: The delimited files that are created cannot be uploaded to **HRSA**. The data in the files will need to be copied and pasted into **HRSA's** official **UDS Submission Template**.

5.4 How to Run Reports

Note: Before any reports are run, the system manager must identify all visit locations that should be counted toward your site's UDS reporting in the **Site Parameters Setup**. Your report will have no values if no locations are defined. (See Section 3.1.1 to identify all eligible visit locations.)

To begin:

1. From the UDS 2024 Main Menu, type REP at the Select UDS 2024 Option prompt (Figure 5-58).

Figure 5-58: UDS 2024 Main Menu

The UDS 2024 Reports menu (Figure 5-59) displays.

```
** RPMS UNIFORM DATA SYSTEM (UDS) **
                           2024 Reports
                               DEMO INDIAN HOSPITAL
                                   Version 19.0
        Patient by Zip Code
        Table 3A: Patients By Age & Sex Assigned at Birth
         Table 3B: Demographic Characteristics
         Table 4: Selected Patient Characteristics
        Table 5 (a): Staffing List only (column A)
        Table 5 (b&c): Staffing and Utilization (cols b&c)
       Table 6A: Selected Diagnoses and Services Rendered
   6A
   6B Table 6B: Quality of Care Measures
  9D Table 9D: Patient-Related Revenue (Totals Only)
DR Table 9D: Patient-Related Revenue (Delimited Rept)
M Multiple/ALL Tables Zip through 9D
ES All Electronic Submission
        All Electronic Submission Templates
Select Reports Option:
```

Figure 5-59: UDS 2024 Reports Menu

2. Type the **number** or **letter** corresponding to the report you want to run at the **Select Reports Option** prompt (Figure 5-60).

A description of the report you have requested displays.

```
DEMO INDIAN HOSPITAL

UDS 2024

UDS searches your database to find all visits and related patients during the time period selected. Based on the UDS definition, to be considered a patient the patient must have had at least one visit meeting the following criteria:

- must be to a location specified in your visit location setup

- must be to Service Category Ambulatory (A), Hospitalization (H), Day Surgery (S), Observation (O), Telemedicine (M), Nursing home visit (R), or In-Hospital (I) visit
```

```
    must NOT have an excluded clinic code (see User Manual for a list)
    must have a primary provider and a coded purpose of visit
    the patient must NOT have a gender (sex assigned at birth) of 'Unknown'
    TABLE 5 (b&c): STAFFING AND UTILIZATION
    This report will produce UDS Table 5 that itemizes visits and patients (columns b and c only) by primary provider discipline.
    Enter your site:
```

Figure 5-60: Running UDS Reports, selecting one report

If you select the **M Multiple/ALL Tables Zip through 9D** option, a second menu of report choices displays.

3. Type the **numbers** of the reports you want to run at the **Include Which Tables** prompt (Figure 5-61), separated by commas or hyphens. For example, to select Tables 1, 3, and 4, type **1,3-4** with no spaces between entries.

Note: Tables 6B and 7 must be run using the **Full Calendar Year** option. If these reports are run using the **Quarterly** options, the totals combined will not match the yearly totals.

```
UDS Table Selection

1  Patient Zip Code
2  Table 3A: Patients by Age and Sex Assigned at Birth
3  Table 3B: Demographic Characteristics
4  Table 4: Selected Patient Characteristics
5  Table 5 (a): Staffing List only (column A)
6  Table 5 (b&c): Staffing and Utilization (cols b&c)
7  Table 6A: Selected Diagnoses and Services Rendered
8  Table 6B: Quality of Care Measures
9  Table 7: Health Outcomes and Disparities
10  Table 9D: Patient-Related Revenue (Total Counts Only)
11  Table 9D: Patient-Related Revenue (Delimited Report)
12  Multiple/ALL Tables Zip through 9D
Include which Tables: (1-12): 1// 1,3-4 <Enter>
```

Figure 5-61: Running UDS Reports, selecting multiple reports

4. Type your **site name** at the **Enter your site** prompt.

The system will check if all taxonomies are present and will display a message.

- If all taxonomies are present, press **Enter** to continue.
- If all taxonomies are not present and you want to cancel the report, type a caret (^) and follow the steps in Section 3.2.1 to edit the taxonomies.
- 5. Type the calendar year at the Enter Calendar Year prompt.
- 6. Type the **number** corresponding to the time period (quarter or full year) for the report.

- 7. Select the **Patient Classification** to be used for the report. **Tables 3A, 3B, 4, 5,** and **6A** have the option to run the report for **Homeless patients** only.
 - If selecting Table 9D: Patient-Related Revenue (Delimited Report), enter a filename for the delimited report at the You have selected to create a delimited output file for Table 9D. Enter a filename for the delimited output (no more than 40 characters): prompt.
 - If Table 9D: Patient-Related Revenue (Delimited Report) is not selected, skip to Step 12.
- 8. Select an **output type** for the report (Figure 5-62):

Note: If running more than one table at a time, the system will default to **Print Report**.

- Print Report on Printer or Screen
- Create Delimited output file (for use in Excel)

Note: Output type defaults to **Print Report on Printer** or **Screen** option.

```
Enter your site: DEMO INDIAN HOSPITAL
Checking for Taxonomies to support the UDS Report...
All taxonomies are present.
End of taxonomy check. PRESS ENTER: <Enter>
Enter the Calendar Year. Use a 4 digit year, e.g. 2024
Enter Calendar Year: 2024 <Enter> (2024)
     Select one of the following:
                   1st Quarter (January 1-March 31)
                   2nd Quarter (April 1-June 30)
                   3rd Quarter (July 1-September 30)
                   4th Quarter (October 1-December 31)
                   Full Calendar Year (January 1-December 31)
Choose the time period to report on: F// F <Enter> Full Calendar Year
(January 1-December 31)
Your report will be run for the time period: Jan 01, 2024 to Dec 31, 2024
     Select one of the following:
                   Indian/Alaskan Native (Classification 01)
                   Not Indian Alaskan/Native (Not Classification 01)
                   All (both Indian/Alaskan Natives and Non 01)
Select Beneficiary Population to include in this report: 1//
Indian/Alaskan Native (Classification 01)
Please choose an output type. For an explanation of the delimited file
please see the user manual.
```

```
Select one of the following:

P Print Report on Printer or Screen
D Create Delimited output file (for use in Excel)

Select an Output Option: P//
```

Figure 5-62: Running UDS Reports, steps 6-12

a. For **Printed** report output, type the **name** of the printer or electronic file at the **Device** prompt (Figure 5-63).

```
Select an Output Option: P// P

DEVICE: HOME//
```

Figure 5-63: Running UDS Reports, step 12a

- b. For **Delimited** report output, select an output option:
 - SCREEN-Delimited output will display on screen for capture
 - FILE-Delimited output will be written to an output file

Note: The output option defaults to **SCREEN**; delimited output will display on screen for capture option.

For Screen output option (Figure 5-64), type the name of the output device as the Device prompt.

```
Select an Output Option: P// D Create Delimited output file (for use in Excel)

You have selected to create a delimited output file. You can have this output file created as a text file in the pub directory, OR you can have the delimited output display on your screen so that you can do a file capture. Keep in mind that if you choose to do a screen capture you CANNOT Queue your report to run in the background!!

Select one of the following:

S SCREEN - delimited output will display on screen for capture F FILE - delimited output will be written to an output file

Select output type: S// SCREEN - delimited output will display on screen for capture

DEVICE: HOME//
```

Figure 5-64: Running UDS Reports, step 12b, Screen output option

- For **File output** option (Figure 5-65), type a **filename** (no more than 40 characters), press **Enter**, and type **Y** or **N** at the queue prompt.

Note: The queuing prompt defaults to the **Yes** (**Y**) option.

```
Select output type: S// FILE - delimited output will be written to an output file
Enter a filename for the delimited output (no more than 40 characters): [File_Name]

When the report is finished your delimited output will be found in the X:\EXPORT directory.
Won't you queue this ? Y//
```

Figure 5-65: Running UDS Reports, step 12b, File output option

6.0 Patient Lists

For each report, RPMS UDS can also produce a corresponding list of patients and visits that are counted in the report. These lists can be used by a site to either verify data for accuracy or assist you with calculating reports where the data is not automatically calculated (e.g., Table 5, Column A (FTEs); Table 6B, Sections A and B; Table 7, Section A) and to use as report backup for an auditor. The lists include the following:

LST1-Lists for Tables Zip Code, 3A&3B, 4, 5, and 6A

- Patient List by zip code and insurance source, used with the **ZIP table**.
- Patient List with age and sex assigned at birth information about the patient and a list of all visits for the patient during the report period, used with **Table 3A**.
- Patient List with Hispanic Identity and race information about the patient and a list of all visits for the patient during the report period, used with **Table 3B**.
- Patient List with Sexual Orientation information about the patient and a list of all visits for the patient during the report period, used with **Table 3B**.
- Patient List with Gender Identity information about the patient and a list of all visits for the patient during the report period, used with **Table 3B**.
- Patient List used with **Table 4**, Income As A Percent Of Poverty Level section (Number of patients with an Income as A Percent of Poverty Level [i.e., less than or equal to (≤) 100%, 101-150%, 151-200%, greater than (>) 200%, Unknown]).
- Patient List used with **Table 4**, Principle Third Party Medical Insurance Source section (Number of patients with or without a Principle Third Party Medical Insurance Source).
- Patient List used with **Table 4**, Characteristics—Special Populations section (Number of patients with Characteristics of Special Populations [i.e. migrant workers, seasonal workers, homeless, school-based health center patient, or a veteran]).
- Staffing (Provider) List categorized by BPHC-defined categories to assist in manual calculations of **Table 5 Column A (FTEs)**.
- Patient List categorized by UDS-defined service categories (primary provider code) used with **Table 5**, Columns B (Visits) and C (Patients).
- Patient List of visits for patients to whom the provider was uncategorized (i.e., did not map to the BPHC-defined categories), used with **Table 5**, **Columns B (Visits)** and **C (Patients)**.
- Patient List categorized by UDS-defined service categories (primary provider code) with mental health and substance use disorder diagnoses used with **Table 5**, **Selected Service Detail Addendum**.

• Patient List categorized by selected diagnoses regardless of primacy and other services, used with **Table 6A**.

Note: The Visits with Uncategorized Primary Providers list report produces a list of visits that are not counted toward Table 5 Column B (Visits), allowing sites to re-categorize the provider code, if necessary.

LST2-Lists for Table 6B

- Patient List by age that had pregnancy-related visits during the past 20 months with at least one pregnancy-related visit during the report period, used with Table 6B, Sections A and B.
- Patient List of two-year-old patients who had a medical visit during the report period, and have all required childhood immunizations, used with **Table 6B**, **Section C**.
- Patient List of two-year-old patients who had a medical visit during the report period, and list the immunizations still needed to complete all required childhood immunizations, used with **Table 6B**, **Section C**.
- Patient List of all female patients ages 24–64 years who have not had a hysterectomy, had a medical visit during the report period, and had a Pap test in the past three years or an HPV test done during the measurement year or the four years prior for women over 30 years of age, used with **Table 6B Section D**.
- Patient List of all female patients ages 24–64 years who have not had a hysterectomy, had a medical visit during the report period, and *did not* have a Pap test in the past three years or an HPV test done during the measurement year or the four years prior for women over 30 years of age, used with **Table 6B Section D**.
- Patient List of all female patients ages 52–74 who have not had a bilateral
 mastectomy or two separate unilateral mastectomies, had a medical visit during
 the report period, and had a mammogram any time on or between October 1 two
 years prior to the measurement period and the end of the measurement period,
 used with Table 6B Section D.
- Patient List of all female patients ages 52–74 who have not had a bilateral mastectomy or two separate unilateral mastectomies, had a medical visit during the report period, and did not have a mammogram any time on or between October 1 two years prior to the measurement period and the end of the measurement period, used with **Table 6B Section D**.
- Patient List of all children and adolescents ages 3–17 who had a medical visit during the report period and who have documented BMI percentile, counseling for nutrition, counseling for physical activity during the report period, used with **Table 6B Section E**.

- Patient List of all children and adolescents ages 3–17 who had a medical visit during the report period and who *do not* have documented BMI percentile, or counseling for nutrition, or counseling for physical activity during the report period, used with **Table 6B Section E**.
- Patient List of all adults ages 18 years and older who were ever seen after their 18th birthday and had a medical visit during the report period, who have documented BMI percentile during the report period, and if the patient is overweight or underweight also had a follow-up plan documented during the report period, used with **Table 6B Section F**.
- Patient List of all adults ages 18 years and older who were ever seen after their 18th birthday and had a medical visit during the report period, who *do not* have a documented BMI percentile during the report period, or if the patient is overweight or underweight *do not* have a follow-up plan documented during the report period, used with **Table 6B Section F**.
- Patient List of all adults ages 18 years and older who had at least two medical visits or one preventative medical visit during the report period and were ever seen after their 18th birthday, who were queried/screened about any and all forms of tobacco use *and* received documented cessation counseling intervention (counseling) or medication (smoking cessation agents) if identified as a tobacco user one or more times during the report period, used with **Table 6B Section G**.
- Patient List of all adults ages 18 years and older who had at least two medical visits or one preventative medical visit during the report period and were ever seen after their 18th birthday, who were not queried/screened about any and all forms tobacco use or did not receive a documented cessation counseling intervention (counseling) or medication (smoking cessation agents) if identified as a tobacco user one or more times during the report period, used with **Table 6B Section G**.
- Patient List of all patients with clinical atherosclerotic cardiovascular disease (ASCVD) or patients 20 years of age and older who have ever had a fasting or direct low-density lipoprotein cholesterol (LDL-C) level greater than or equal to (≥) 190 mg/dL or were previously diagnosed with or currently have an active diagnosis of familial or pure hypercholesterolemia, or patients age 40–75 at the beginning of the report period with a diagnosis of diabetes, who had a medical visit during the report period and who were prescribed a statin medication or have documented evidence of use by patient of statin medication during the report period, used with Table 6B Section H. ASCVD diagnosis defined as an active diagnosis of any of the following prior to the end of the report period (POV/Procedure or Problem List entry where the status is not Inactive or Deleted), or an ASCVD procedure (CABG, PCI, or Carotid Intervention) ever.

- Patient List of all patients with clinical atherosclerotic cardiovascular disease (ASCVD) or patients 20 years of age and older who have ever had a fasting or direct low-density lipoprotein cholesterol (LDL-C) level greater than or equal to (≥) 190 mg/dL or were previously diagnosed with or currently have an active diagnosis of familial or pure hypercholesterolemia, or patients age 40–75 at the beginning of the report period with a diagnosis of diabetes who had a medical visit during the report period and who were not prescribed a statin medication or has no documented evidence of use by patient of statin medication during the report period, used with Table 6B Section H. ASCVD diagnosis defined as an active diagnosis of any of the following prior to the end of the report period (POV/Procedure or Problem List entry where the status is not Inactive or Deleted), or an ASCVD procedure (CABG, PCI, or Carotid Intervention) ever.
- Patient List of patients 18 years of age and older who had a medical visit during the report period and who had an active diagnosis of Ischemic Vascular Disease (IVD) during the report period or were diagnosed with acute myocardial infarction (AMI) or cardiovascular surgery (coronary artery bypass graft [CABG] or percutaneous coronary interventions [PCI]) during the 12 months prior to the report period and were prescribed or dispensed aspirin or another antiplatelet medication or have documented evidence of use by patient of aspirin or another antiplatelet medication during the report period, used with Table 6B Section I.
- Patient List of patients 18 years of age and older who had a medical visit during the report period and who had an active diagnosis of Ischemic Vascular Disease (IVD) during the report period or were diagnosed with acute myocardial infarction (AMI) or cardiovascular surgery (coronary artery bypass graft [CABG] or percutaneous coronary interventions [PCI]) during the 12 months prior to the report period and were not prescribed or dispensed aspirin or another antiplatelet medication or has no documented evidence of use by patient of aspirin or another antiplatelet medication during the report period, used with **Table 6B Section I**.
- Patient List of all patients ages 46–75 years who had at least one medical visit during the reporting year and never diagnosed with colorectal cancer, who had a documented colorectal cancer screen, used with **Table 6B Section J**.
- Patient List of all patients ages 46–75 years who had at least one medical visit during the reporting year and never diagnosed with colorectal cancer, who *did not* have a documented colorectal cancer screen, used with **Table 6B Section J**.
- Patient List of all patients who had at least one medical visit during the report year whose first ever HIV diagnosis occurred between December 1 of the prior year through November 30 of the current report year, who had a medical visit for HIV care within 30 days of the first-ever HIV diagnosis, used with Table 6B Section K.

- Patient List of all patients who had at least one medical visit during the report year whose first ever HIV diagnosis occurred between December 1 of the prior year through November 30 of the current report year, who *did not* have a medical visit for HIV care within 30 days of the first-ever HIV diagnosis, used with **Table 6B Section K**.
- Patient List of all patients ages 15–65 who do not have an HIV diagnosis prior to the reporting period, had a medical visit during the report period, were first seen in the clinic by their 65th birthday, and had an HIV test on or after age 15, used with **Table 6B Section K**.
- Patient List of all patients ages 15–65 who do not have an HIV diagnosis prior to the reporting period, had a medical visit during the report period, were first seen in the clinic by their 65th birthday, and have not had an HIV test on or after age 15, used with **Table 6B Section K**.
- Patient List of all patients ages 12 years and older who had at least one medical visit during the report year, who were screened for depression with a using an age-appropriate standardized tool during the report year and had a follow-up plan documented 2 days or less after the date of the positive screen if screened positive, used with **Table 6B Section L**.
- Patient List of all patients ages 12 years and older who had at least one medical visit during the report year, who were not screened for depression or who were screened for depression with a standardized tool during the report year and do not have a follow-up plan documented 2 days or less after the date of the positive screen if screened positive, used with **Table 6B Section L**.
- Patient List of all patients 12 years and older with major depression or dysthymia who had at least one medical visit during the report year, who reached remission 12 months (+/- 60 days) after an index event, used with Table 6B Section L.
- Patient List of all patients 12 years and older with major depression or dysthymia who had at least one medical visit during the report year, who did not reach remission 12 months (+/- 60 days) after an index event, used with Table 6B Section L.
- Patient List of all patients 6–9 years of age who had a dental visit in the reporting period and had an oral assessment or comprehensive or periodic oral evaluation, were determined to be at moderate or high risk for caries, and had a sealant placed on a first permanent molar during the report year, used with **Table 6B Section M**.
- Patient List of all patients 6–9 years of age who had a dental visit in the reporting period and had an oral assessment or comprehensive or periodic oral evaluation, were determined to be at moderate or high risk for caries, and *did not* have a sealant placed on a first permanent molar during the report year, used with **Table 6B Section M**.

LST3-Lists for Table 7

- Patient List of patients that had pregnancy-related visits during the past 20 months, with at least one pregnancy-related visit during the report period, and who have been diagnosed with Human Immunodeficiency Virus (HIV), used with **Table 7, Section A**.
- Patient List by race and Hispanic/Latino/Spanish identity of patients that had pregnancy-related visits during the past 20 months, with at least one pregnancy-related visit during the report period, used with **Table 7**, **Section A**.
- Patient List by race and Hispanic/Latino/Spanish identity of patients ages 18–85 years who have had at least one medical visit during the report period and have a diagnosis of hypertension starting before and continuing into, or starting during the first six months of the report period, used with **Table 7 Section B**.
- Patient List by race and Hispanic/Latino/Spanish identity of patients ages 18–85 years who have had at least one medical visit during the report period, have a diagnosis of hypertension starting before and continuing into, or starting during the first six months of the report period, and who have controlled blood pressure (less than [<] 140/90 mm Hg) during the report period, used with Table 7 Section B.
- Patient List by race and Hispanic/Latino/Spanish identity of patients ages 18–85 years who have had at least one medical visit during the report period, have a diagnosis of hypertension starting before and continuing into, or starting during the first six months of the report period, and who do not have controlled blood pressure (less than [<] 140/90 mm Hg) during the report period, used with Table 7 Section B.
- Patient List by race and Hispanic/Latino/Spanish identity of patients ages 18–75 years who have had at least one medical visit during the report period, with a diagnosis of Type I or Type II diabetes anytime through the end of the report period, and without a diagnosis of secondary diabetes due to another condition (such as polycystic ovaries, gestational diabetes, or steroid-induced diabetes), used with **Table 7, Section C**.
- Patient List by race and Hispanic/Latino/Spanish identity of patients ages 18–75 years who have had at least one medical visit during the report period, with a diagnosis of Type I or Type II diabetes anytime through the end of the report period, and without a diagnosis of secondary diabetes due to another condition (such as polycystic ovaries, gestational diabetes, or steroid-induced diabetes) and with a most recent hemoglobin A1c greater than 9%, or with an A1c with no result, or with no A1c test during the report period, used with **Table 7, Section C**.

Patient Lists are run from the **Manager Utilities** menu option. Because patient lists may be hundreds or even thousands of pages long, depending on the size of a site's patient population, the menu options are hidden where casual users will not run them by accident.

Note: It is strongly recommended that patient lists be printed to an electronic file since they may be hundreds or thousands of pages long.

6.1 Patient List Definitions

6.1.1 ZIP-All Patients w/Visits by Zip and Ins Source

This report lists all patients counted toward the **Zip Code Table** who have at least one visit for the specified time period that meets the visit definition criteria. Sorted by patients descending, community, gender, name, and their insurance source this report lists all patients that fit the definition.

6.1.2 USVA–All Patients w/Visits, By Age and Sex Assigned at Birth (Table 3A)

This report lists all patients who have at least one visit for the specified time period that meets the visit definition criteria. Sorted by community, age, and sex assigned at birth and lists all visits that fit the definition. Age on the patient list is calculated as of December 31 of the report year.

6.1.3 USVR–All Pts w/Visits, by Hispanic or Latino Identity & Race (Table 3B)

This report lists all patients by Hispanic or Latino Identity/Race/Language who have at least one visit for the specified time period that meets the visit definition criteria. Sorted by race/Hispanic identity, age, gender, and community and lists all visits that fit the definition. Age on the patient list is calculated as of December 31 of the report year.

6.1.4 USSO-All Pts w/Visits, by Sexual Orientation (Table 3B)

This report lists all patients by Sexual Orientation who have at least one visit for the specified time period that meets the visit definition criteria. Sorted by sexual orientation, age, gender, and community and lists all visits that fit the definition. Age on the patient list is calculated as of December 31 of the report year.

6.1.5 USGI-All Pts w/Visits, by Gender Identity (Table 3B)

This report lists all patients by Gender Identity who have at least one visit for the specified time period that meets the visit definition criteria. Sorted by gender identity, age, gender, and community and lists all visits that fit the definition. Age on the patient list is calculated as of December 31 of the report year.

6.1.6 IPPL–Income Percent of Poverty Level (Table 4)

This report lists all patients with an income percent of poverty level (less than or equal to [≤] 100%, 101-150%, 151-200%, greater than [>] 200%, Unknown) who have at least one visit for the specified time period that meets the visit definition criteria. Sorted by Income as Percent of Poverty Level, community, age, and gender and lists all visits that fit the definition. Age on the patient list is calculated as of December 31 of the report year.

6.1.7 PMIS-Principle Third Party Medical Insurance (Table 4)

This report lists all patients and the type of medical insurance the patient had as of the patient's last visit, if any, during the report period and who have at least one visit for the specified time period that meets the visit definition criteria. Sorted by Principle Third Party Medical Insurance, community, age, and gender and lists all visits that fit the definition. Age on the patient list is calculated as of December 31 of the report year.

6.1.8 CHAR-Characteristics of Special Populations (Table 4)

This report lists all patients who are migrant workers, seasonal workers, homeless, school-based health center patient, or a veteran during the report period and who have at least one visit for the specified time period that meets the visit definition criteria. Sorted by Special Characteristics, community, age, and gender and lists all visits that fit the definition. Age on the patient list is calculated as of December 31 of the report year.

6.1.9 PROV-Provider/Staff List (Table 5, Column A)

This report provides a list of all providers and other facility staff who are documented in RPMS and with whom patients had visits during the report period where the provider was the primary provider, categorized by BPHC-UDS-defined service categories. You should use this list to manually calculate FTEs for each staff category to document in **Table 5 Column A (FTEs)**.

6.1.10 SER-All Patients By Service Category (Table 5, Columns B & C)

This report lists all patients and related eligible visits, categorized by BPHC UDS-defined service categories (primary provider code) and sorted by community, age, and gender. See Appendix C for how UDS disciplines are mapped to RPMS provider codes. Age on the patient list is calculated as of December 31 of the report year.

6.1.11 UCP–Visits w/Uncategorized Primary Provider (Table 5, Columns B & C)

This report provides a list of patients who had visits during the specified calendar year to providers who were not mapped to any BPHC major service category and sorted by community, age, and gender. (See Appendix C for details of how RPMS provider codes are mapped to UDS service categories.) Age on the patient list is calculated as of December 31 of the report year.

6.1.12 SSD–All Patients by Selected Service Detail (Table 5, Selected Service Detail)

This report lists all patients and related eligible visits that have mental health or substance use disorder diagnoses, categorized by BPHC UDS-defined service categories (primary provider code) and sorted by community, age, and gender. See Appendix C for how UDS disciplines are mapped to RPMS provider codes. Age on the patient list is calculated as of December 31 of the report year.

6.1.13 DIAG–All Patients by Selected Diagnosis (Table 6A)

This report provides a list of patients who had visits during the report period, had a specified diagnosis, had a specified diagnostic test or screening performed, or who had a specified dental service performed and sorted by community, age, and gender.

6.1.14 M-Multiple/ALL Lists Zip through 6A

This report enables the user to run all lists or to select multiple lists to run for the **Zip** Code, 3A, 3B, 5, and 6A tables.

6.1.15 PRGA-All Pregnant Patients by Age (Table 6B, Sections A & B)

This report provides a list of patients by age that had pregnancy-related visits during the past 20 months, with at least one pregnancy-related visit during the report period, sorted in age brackets by age. You should use this list to manually calculate **Sections A & B (Lines 1–9)**.

6.1.16 CIM1–All Patients Age 2 w/All Child Immunizations (Table 6B, Section C)

This report provides a list of two-year-old patients who had a medical visit during the report period and have all required childhood immunizations (4 DTP/DTaP, 3 IPV, 1 MMR, 3 Hib, 3 Hepatitis B, 1 Varicella, 4 Pneumococcal, 1 Hepatitis A, 2 or 3 rotavirus, 2 influenza), sorted by last name. Age on the patient list is calculated as of December 31.

6.1.17 CIM2–All Patients Age 2 w/o All Child Immunizations (Table 6B, Section C)

This report provides a list of two-year-old patients who had a medical visit during the report period, and list the immunizations still needed to complete all required childhood immunizations (4 DTP/DTaP, 3 IPV, 1 MMR, 3 Hib, 3 Hepatitis B, 1 Varicella, 4 Pneumococcal, 1 Hepatitis A, 2 or 3 rotavirus, and 2 influenza), sorted by last name. Age on the patient list is calculated as of December 31.

6.1.18 PAP1–All Female Patients 24-64 w/Pap Test (Table 6B, Section D)

This report provides a list of all female patients ages 24–64 years who have not had a hysterectomy, had a medical visit during the report period, and had a Pap test in the past 3 years or an HPV test done during the measurement year or the 4 years prior for women over 30 years of age, sorted by age and last name. Age on the patient list is calculated as of December 31.

6.1.19 PAP2–All Female Patients 24-64 w/o Pap Test (Table 6B, Section D)

This report provides a list of all female patients ages 24–64 years who have not had a hysterectomy, had a medical visit during the report period, and did not have a Pap test in the past 3 years or an HPV test done during the measurement year or the 4 years prior for women over 30 years of age, sorted by age and last name. Age on the patient list is calculated as of December 31.

6.1.20 MAM1–All Female Patients 52-74 w/Mammogram (Table 6B, Section D)

This report provides a list of all female patients ages 52–74 who have not had a bilateral mastectomy or two separate unilateral mastectomies, had a medical visit during the report period, and had a mammogram any time on or between October 1 two years prior to the measurement period and the end of the measurement period, sorted by age and last name. Age on the patient list is calculated as of December 31.

6.1.21 MAM2–All Female Patients 52-74 w/o Mammogram (Table 6B, Section D)

This report provides a list of all female patients ages 52–74 who have not had a bilateral mastectomy or two separate unilateral mastectomies, had a medical visit during the report period, and did not have a mammogram any time on or between October 1 two years prior to the measurement period and the end of the measurement period, sorted by age and last name. Age on the patient list is calculated as of December 31.

6.1.22 WAC1–All Patients 3-17 w/WT Assessment & Counseling (Table 6B, Section E)

This report provides a list of all patients ages 3–17 years who had a medical visit during the report period and who have documented BMI percentile, counseling for nutrition, counseling for physical activity, sorted by age and last name. Age on the patient list is calculated as of December 31.

6.1.23 WAC2–All Patients 3–17 w/o WT Assessment & Counseling (Table 6B, Section E)

This report provides a list of all patients ages 3–17 years who had a medical visit during the report period and who do not have documented BMI percentile, or counseling for nutrition, or counseling for physical activity, sorted by age and last name. Age on the patient list is calculated as of December 31.

6.1.24 AWS1–All Patients 18+ w/BMI & Over/Underweight w/Plan (Table 6B, Section F)

This report provides a list of all patients ages 18 years and older who were ever seen after their 18th birthday and had a medical visit during the report period, who have documented BMI percentile during the report period, and if the patient is overweight or underweight also had a follow-up plan documented during the report period, sorted by age and last name. Age on the patient list is calculated as of December 31.

6.1.25 AWS2–All Patients 18+ w/o BMI or w/o Follow-up Plan (Table 6B, Section F)

This report provides a list of all patients 18 years and older who were ever seen after their 18th birthday and had a medical visit during the report period, who do not have a documented BMI percentile during the report period, or if the patient is overweight or underweight do not have a follow-up plan documented during the report period, sorted by age and last name. Age on the patient list is calculated as of December 31.

6.1.26 TUA1–All Patients 18+ w/Tobacco Use Scrn & Cessation (Table 6B, Section G)

This report provides a list of all patients ages 18 years and older who had at least two medical visits or one preventative medical visit during the report period and were ever seen after their 18th birthday, who were queried/screened about any and all forms of tobacco use *and* received documented cessation counseling intervention (counseling) or medication (smoking cessation agents) if identified as a tobacco user one or more times during the report period. Age on the patient list is calculated as of December 31.

6.1.27 TUA2–All Patients 18+ w/o Tobacco Use Scrn or Cessation (Table 6B, Section G)

This report provides a list of all patients 18 years and older who had at least two medical visits or one preventative medical visit during the report period and were ever seen after their 18th birthday, who were not queried/screened about any and all forms tobacco use or did not receive a documented cessation counseling intervention (counseling) or medication (smoking cessation agents) if identified as a tobacco user one or more times during the report period. Age on the patient list is calculated as of December 31.

6.1.28 STN1–All ASCVD High-Risk Patients w/Statin Therapy (Table 6B, Section H)

This report provides a list of all patients with clinical atherosclerotic cardiovascular disease (ASCVD) or patients 20 years of age and older who have ever had a fasting or direct low-density lipoprotein cholesterol (LDL-C) level greater than or equal to (≥) 190 mg/dL or were previously diagnosed with or currently have an active diagnosis of familial or pure hypercholesterolemia, or patients age 40-75 at the beginning of the report period with a diagnosis of diabetes, who had a medical visit during the report period and who were prescribed a statin medication or have documented evidence of use by patient of statin medication during the report period. ASCVD diagnosis defined as an active diagnosis of any of the following prior to the end of the report period (POV/Procedure or Problem List entry where the status is not Inactive or Deleted), or an ASCVD procedure (CABG, PCI, or Carotid Intervention) ever. Age on the patient list is calculated as of December 31.

6.1.29 STN2–All ASCVD High-Risk Patients w/o Statin Therapy (Table 6B, Section H)

This report provides a list of all patients with clinical atherosclerotic cardiovascular disease (ASCVD) or patients 20 years of age and older who have ever had a fasting or direct low-density lipoprotein cholesterol (LDL-C) level greater than or equal to (≥) 190 mg/dL or were previously diagnosed with or currently have an active diagnosis of familial or pure hypercholesterolemia, or patients age 40–75 at the beginning of the report period with a diagnosis of diabetes, who had a medical visit during the report period and who were not prescribed a statin medication or has no documented evidence of use by patient of statin medication during the report period. ASCVD diagnosis defined as an active diagnosis of any of the following prior to the end of the report period (POV/Procedure or Problem List entry where the status is not Inactive or Deleted), or an ASCVD procedure (CABG, PCI, or Carotid Intervention) ever. Age on the patient list is calculated as of December 31.

6.1.30 IVD1–All IVD Pts 18+ w/ASA or Antiplatelet (Table 6B, Section I)

This report provides a list of patients 18 years of age and older who had a medical visit during the report period and who had an active diagnosis of **Ischemic Vascular Disease (IVD)** during the report period or were diagnosed with **acute myocardial infarction (AMI)** or cardiovascular surgery (coronary artery bypass graft [CABG] or percutaneous coronary interventions [PCI]) during the 12 months prior to the report period and were prescribed or dispensed aspirin or another antiplatelet medication or have documented evidence of use by patient of aspirin or another antiplatelet medication during the report period. Age on the patient list is calculated as of December 31.

6.1.31 IVD2-All IVD Pts 18+ w/o ASA or Antiplatelet (Table 6B, Section I)

This report provides a list of patients 18 years of age and older who had a medical visit during the report period and who had an active diagnosis of **Ischemic Vascular Disease (IVD)** during the report period or were diagnosed with acute **myocardial infarction (AMI)** or cardiovascular surgery (coronary artery bypass graft [CABG] or percutaneous coronary interventions [PCI]) during the 12 months prior to the report period and were not prescribed or dispensed aspirin or another antiplatelet medication or has no documented evidence of use by patient of aspirin or another antiplatelet medication during the report period. Age on the patient list is calculated as of December 31.

6.1.32 CRC1–All Patients 46–75 Years of Age w/CRC Scrn (Table 6B, Section J)

This report provides a list of all patients age 46–75 who had at least one medical visit during the reporting year and never diagnosed with colorectal cancer, who had a documented colorectal cancer screen. Age on the patient list is calculated as of December 31.

6.1.33 CRC2–All Patients 46–75 Years of Age w/o CRC Scrn (Table 6B, Section J)

This report provides a list of all patients age 46–75 who had at least one medical visit during the reporting year and never diagnosed with colorectal cancer, who did not have a documented colorectal cancer screen. Age on the patient list is calculated as of December 31.

6.1.34 HIV1–All Patients w/First HIV Dx & Timely Follow-up (Table 6B, Section K)

This report provides a list of all patients who had at least one medical visit during the report year whose first ever HIV diagnosis occurred between December 1 of the prior year through November 30 of the current report year, who had a medical visit for HIV care within 30 days of the first-ever HIV diagnosis. Age on the patient list is calculated as of December 31.

6.1.35 HIV2—All Patients w/First HIV Dx w/o Timely Follow-up (Table 6B, Section K)

This report provides a list of all patients who had at least one medical visit during the report year whose first ever HIV diagnosis occurred between December 1 of the prior year through November 30 of the current report year, who did not have a medical visit for HIV care within 30 days of the first-ever HIV diagnosis. Age on the patient list is calculated as of December 31.

6.1.36 HVS1–All Patients 15-65 w/HIV Test (Table 6B, Section K)

This report provides a list of all patients ages 15–65 who do not have an HIV diagnosis prior to the reporting period, had a medical visit during the report period, were first seen in the clinic by their 65th birthday, and had an HIV test on or after age 15. Age on the patient list is calculated as of December 31.

6.1.37 HVS2–All Patients 15-65 w/o HIV Test (Table 6B, Section K)

This report provides a list of all patients ages 15–65 who do not have an HIV diagnosis prior to the reporting period, had a medical visit during the report period, were first seen in the clinic by their 65th birthday, and have not had an HIV test on or after age 15. Age on the patient list is calculated as of December 31.

6.1.38 DEP1–All Patients 12+ w/DEP and Follow-up (Table 6B, Section L)

This report provides a list of all patients 12 years and older who had at least one medical visit during the report year, who were screened for depression with a using an age-appropriate standardized tool during the report year and had a follow-up plan documented 2 days or less after the date of the positive screen if screened positive. Age on the patient list is calculated as of December 31.

6.1.39 DEP2-All Pts 12+ w/o Dep Scrn or w/o Follow-up (Table 6B, Section L)

This report provides a list of all patients 12 years of age and older who had at least one medical visit during the report year, who were not screened for depression or who were screened for depression with a standardized tool during the report year and do not have a follow-up plan documented 2 days or less after the date of the positive screen if screened positive. Age on the patient list is calculated as of December 31.

6.1.40 DPR1–All Patients 12+ w/Depression Remission (Table 6B, Section L)

This report provides a list of all patients 12 years and older with major depression or dysthymia who had at least one medical visit during the report year, who reached remission 12 months (+/- 60 days) after an index event. Age on the patient list is calculated as of December 31.

6.1.41 DPR2–All Pts 12+ w/o Depression Remission (Table 6B, Section L)

This report provides a list of all patients 12 years and older with major depression or dysthymia who had at least one medical visit during the report year, who did not reach remission 12 months (+/- 60 days) after an index event. Age on the patient list is calculated as of December 31.

6.1.42 DEN1–All Patients 6–9 at Risk with First Molar Sealant (Table 6B, Section M)

This report provides a list of all patients 6–9 years of age who had a dental visit in the reporting period and had an oral assessment, were determined to be at moderate or high risk for caries and had a sealant placed on a first molar during the reporting period. Age on the patient list is calculated as of December 31.

6.1.43 DEN2–All Patients 6–9 at Risk w/o First Molar Sealant (Table 6B, Section M)

This report provides a list of all patients 6–9 years of age who had a dental visit in the reporting period and had an oral assessment, were determined to be at moderate or high risk for caries and did not have a sealant placed on a first molar during the reporting period. Age on the patient list is calculated as of December 31.

6.1.44 M6B-Multiple/ALL Lists for Table 6B

This report enables the user to run all lists or to select multiple lists to run for Table 6B.

6.1.45 PRGH–All Pregnant Patients w/HIV (Table 7 HIV Positive Pregnant Women)

This report provides a list of patients that had pregnancy-related visits during the past 20 months, with at least one pregnancy-related visit during the report period, and who have been diagnosed with HIV, sorted by age and last name. Age on the patient list is calculated as of December 31.

6.1.46 PRGR–All Pregnant Patients by Race & Hisp Identity (Table 7, Section A)

This report provides a list of all pregnant patients by race and Hispanic/Latino/Spanish identity, with most recent pregnancy related visits during the past 20 months, with at least one pregnancy-related visit during the report period, sorted by race/Hispanic identity, community, age and last name. Age on the patient list is calculated as of December 31. You should use this list to manually calculate **Sections A (Lines 1–5)**.

6.1.47 MPRG–Multiple/ALL Lists for Pregnant Patients (Table 7, HIV Positive Pregnant Women & Section A)

This report enables the user to run all lists or to select multiple lists to run for **Table 7 HIV Positive Pregnant Women Line** and **Section A (Deliveries and Birth Weight By Race and Hispanic/Latino Identity, Lines 1–5)**.

6.1.48 HTR–All HTN Patients by Race & Hisp Identity (Table 7, Section B)

This report provides a list by race and Hispanic/Latino/Spanish identity of all patients ages 18–85 years who have had at least one medical visit during the report period and have a diagnosis of essential hypertension starting before and continuing into, or starting during the first six months of report period. The list displays the patient's most recent hypertension diagnosis, sorted by race/Hispanic identity, community, age and last name. Age on the patient list is calculated as of December 31.

6.1.49 HTCR-All HTN Pts w/Contr BP by Race & Hisp Identity (Table 7, Section B)

This report provides a list by race and Hispanic/Latino/Spanish identity of all patients ages 18–85 years who have had at least one medical visit during the report period and have a diagnosis of essential hypertension starting before and continuing into, or starting during the first six months of report period and who have controlled blood pressure (less than [<] 140/90 mm Hg) during the report period. The list displays the patient's last blood pressure (less than [<] 140/90 mm Hg), sorted by race/Hispanic identity, community, age and last name. Age on the patient list is calculated as of December 31.

6.1.50 HTUR–All HTN Pts w/Uncont BP by Race & Hisp Identity (Table 7, Section B)

This report provides a list by race and Hispanic/Latino/Spanish identity of all patients ages 18–85 years who have had at least one medical visit during the report period and have a diagnosis of essential hypertension starting before and continuing into, or starting during the first six months of report period and who do not have controlled blood pressure (less than [<] 140/90 mm Hg) during the report period. The list displays the patient's last blood pressure results, or no blood pressure taken, sorted by race/Hispanic identity, community, age and last name. Age on the patient list is calculated as of December 31.

6.1.51 MHT–Multiple/ALL Lists for HTN Patients (Table 7, Section B)

This report enables the user to run all lists or to select multiple lists to run for **Table** 7, **Section B** (**Hypertension By Race and Hispanic/Latino/Spanish Identity, Lines 6–8**).

6.1.52 DMR-All DM Patients by Race & Hisp Identity (Table 7, Section C)

This report provides a list by race and Hispanic/Latino/Spanish identity of all patients ages 18–75 years who have had at least one medical visit during the report period and were diagnosed with Type I or Type II diabetes anytime through the end of the report period, and without a diagnosis of secondary diabetes due to another condition (such as polycystic ovaries, gestational diabetes, or steroid-induced diabetes), sorted by race/Hispanic identity, community, age and last name. Age on the patient list is calculated as of December 31.

6.1.53 DMR1–All DM Patients w/o A1c or >9 by Race & Hisp Identity (Table 7, Section C)

This report provides a list by race and Hispanic/Latino/Spanish identity of all patients ages 18–75 years who have had at least one medical visit during the report period, and were diagnosed with Type I or Type II diabetes anytime through the end of the report period, and without a diagnosis of secondary diabetes due to another condition (such as polycystic ovaries, gestational diabetes, or steroid-induced diabetes) and whose most recent hemoglobin A1c is greater than (>) 9%, or did not have a result, or the patient did not have an A1c test during the report period, sorted by race/Hispanic identity, community, age and last name. Age on the patient list is calculated as of December 31.

6.1.54 MDM–Multiple/ALL Lists for DM Patients (Table 7, Section C)

This report enables the user to run all lists or to select multiple lists to run for **Table** 7, **Section** C (**Diabetes by Race and Hispanic/Latino Identity**, **Lines 9–13**).

6.2 How to Run Patient and Provider Lists

RPMS UDS will produce both the summary table report and the corresponding patient list. This will enable you to directly compare summary results with the RPMS data that is current at the time the report is run.

- 1. From the RPMS UDS 2024 main menu, type MU (Manager Utilities).
- 2. From the **Manager Utilities** menu (Figure 6-1), type **LST** at the **Select Manager Utilities Option** prompt.

Figure 6-1: Manager Utilities menu

3. The **2024 Patient and Provider Lists** menu (Figure 6-2) displays. Type **LST1** to view the available lists for **Tables Zip Code**, **3A**, **3B**, **4**, **5**, and **6A**.

```
*************************************

** RPMS UNIFORM DATA SYSTEM (UDS) **

** 2024 Patient and Provider Lists **

**********************

DEMO INDIAN HOSPITAL

Version 19.0

LST1 Lists for Tables Zip Code, 3A&3B, 4, 5, and 6A ...

LST2 Lists for Table 6B ...

LST3 Lists for Table 7 ...

Select Patient and Provider Lists Main Menu Option: LST1 <Enter>
```

Figure 6-2: Patient and Provider Lists menu

4. The list options display. Type the **letter** corresponding to the individual patient list you want to produce, or type **M** to select more than one list (Figure 6-3).

```
*************
                 RPMS UNIFORM DATA SYSTEM (UDS)
2024 Patient and Provider List
             **
             ** Lists for Tables Zip Code, 3A&3B, 4, 5, and 6A**
                            DEMO INDIAN HOSPITAL
                                Version 19.0
  ZIP All Patients w/Visits by Zip and Ins Source
  USVA All Pts w/Visits, by Age&Sex Assigned/Birth (3A)
  USVR All Pts w/Visits, by Hispanic Identity & Race (3B)
  IPPL Income Percent of Poverty Level (Table 4)
  PMIS Principal Third Party Medical Insurance (Table 4)
  CHAR Characteristics of Special Populations (Table 4)
  PROV Provider/Staff List (Table 5 col A)
  SER All Patients by Service Category (Table 5 col B&C)
  UCP Visits w/Uncategorized Primary Prov (Table 5 B&C)
        All Patients by Selected Service Detail (T5-SSD)
  SSD
  DIAG All Patients by Diagnosis (Table 6A)
        Multiple/ALL Lists Zip through 6A
Select Lists for Tables Zip Code, 3A&3B, 5, and 6A Option:
```

Figure 6-3: Lists for Tables Zip Code, 3A&3B, 4, 5 and 6A menu

5. A message displays advising you that the list may be very long and that it is best to print the list to a file. Press **Enter** to continue.

A patient list description and definition displays (Figure 6-4).

```
Select Lists for Tables Zip Code, 3A&3B, 4, 5, and 6A Option: USVA <Enter>
All Pts w/Visit, by Age & Gender (3A)

DEMO INDIAN HOSPITAL

UDS 2024

NOTE: Patient lists may be hundreds of pages long, depending on the size of your patient population. It is recommended that you run these reports at night and print to an electronic file, not directly to a printer.
```

```
Press Enter to Continue: < Enter>
The Patient List option documents the individual patients and visits that
are counted and summarized on each Table report (main menu option REP).
The summary Table report is included at the beginning of each List report.
UDS searches your database to find all visits and related patients during
the time period selected. Based on the UDS definition, to be counted as a
patient, the patient must have had at least one visit meeting the following
criteria:
   -must be to a location specified in your visit location setup
   -must be to Service Category Ambulatory (A), Hospitalization (H), Day
   Surgery (S), Observation (O), Telemedicine (M), Nursing home visit
   (R), or In-Hospital (I) visit
   -must NOT have an excluded clinic code (see User Manual for a list)
   -must have a primary provider and a coded purpose of visit
   -the patient must NOT have a gender of 'Unknown'
ALL PATIENTS BY AGE & SEX ASSIGNED AT BIRTH (Tables 3A)
This report lists all patients who have at least one visit for the
specified time period that meets the visit definition criteria. Sorted by
community, age, and sex assigned at birth and lists all visits that fit the
definition.
Age is calculated as of December 31st of the report year.
```

Figure 6-4: Running a Patient List, steps 3–6

6. If you selected **M Multiple/All Lists Zip through 6A**, another list will display (Figure 6-5). Type the numbers corresponding to the patient lists you want to produce, using commas or hyphens to separate the entries. For example, to select **Lists 1, 2, 3,** and **5**, type **1-3,5**.

Note: Do *not* use spaces between entries.

```
UDS Patient and Provider List Selection
       All Patients w/Visits by ZIP Code and Insurance Source
    2 All Patients w/Visits, by Age & Sex Assigned at Birth (Tables 3A)
        All Patients w/Visits, by Hispanic or Latino Identity & Race
(Table 3B)
        All Patients w/Visits, by Sexual Orientation (Table 3B)
       All Patients w/Visits, by Gender Identity (Table 3B)
        Income Percent of Poverty Level (Table 4)
       Principal Third Party Medical Insurance Source (Table 4)
    8 Characteristics of Special Populations (Table 4)
    9 Provider/Staff List (Table 5 col A)
    10 All patients by Service Category (Table 5 col B&C)
    11 All Visits w/Uncategorized Primary Prov (Table 5 col B&C)
    12 All Patients by Selected Service Detail (Table 5- Selected Service
Detail)
        All Patients by Diagnosis (Table 6A)
    1.3
    14 ALL Patient Lists for LST1 -Sub Menu
Include which Lists: (1-14): 1// 1-3,5 <Enter>
```

Figure 6-5: Selecting multiple lists

7. Enter your site name at the **Enter your site** prompt.

- 8. The system will check if all taxonomies are present and will display a message. If all taxonomies are present, press **Enter** to continue. If all taxonomies are not present and you want to cancel the report, type a **caret** (^) and then follow the steps in Section 3.2.1 to edit the taxonomies.
- 9. Type the calendar year at the Enter Calendar Year prompt.
- 10. Type the **number** or **letter** corresponding to the time period for the report (quarters or full calendar year) at the **Choose the time period to report on** prompt.
- 11. Select the **Patient Classification** to be used for the report. Patient lists (Figure 6-6) for **Tables 3A**, **3B**, **4**, **5**, and **6A** have the option to run the report for Homeless patients only.
- 12. RPMS UDS will provide a final reminder that the reports may take time to run and include several hundred pages. To exit from the menu now, type Y (Yes) at the **Do You Want to Exit This Program Now?** prompt. To proceed with the report, type N (No).
- 13. Select an **output type** for the report:
 - Print Report on Printer or Screen
 - Create Delimited output file (for use in Excel)

Note: Output type defaults to **Print Report on Printer** or **Screen** option.

```
Enter your site:
                  DEMO INDIAN HOSPITAL
Checking for Taxonomies to support the UDS Report...
All taxonomies are present.
End of taxonomy check. PRESS ENTER: < Enter>
Enter the Calendar Year. Use a 4 digit year, e.g. 2024
Enter Calendar Year: 2024 <Enter> (2024)
     Select one of the following:
                   1st Quarter (January 1-March 31)
                    2nd Quarter (April 1-June 30)
                   3rd Quarter (July 1-September 30)
                   4th Quarter (October 1-December 31)
                   Full Calendar Year (January 1-December 31)
Choose the time period to report on: F// F <Enter> Full Calendar Year
(January 1-December 31)
Your report will be run for the time period: Jan 01, 2024 to Dec 31, 2024
     Select one of the following:
                    Indian/Alaskan Native (Classification 01)
```

```
Not Indian Alaskan/Native (Not Classification 01)
                   All (both Indian/Alaskan Natives and Non 01)
Select Beneficiary Population to include in this report: 1// 3 All (both
Indian
/Alaskan Natives and Non 01)
Depending on the size of your database, this report may take 2-4 hours to
run and produce patient reports that are hundreds of pages long. It is
recommended that these reports be run at night and printed to an electronic
file, rather than directly to a printer.
Do you want to exit this program now? N// NO <Enter>
Please choose an output type. For an explanation of the delimited file
please see the user manual.
     Select one of the following:
          Ρ
                   Print Report on Printer or Screen
                  Create Delimited output file (for use in Excel)
Select an Output Option: P//
```

Figure 6-6: Running a Patient List, steps 8-14

a. For **Printed** report output, type the **name** of the **printer** or **electronic file** at the **Device** prompt (Figure 6-7).

Note: It is recommended that patient lists be printed to electronic files, as they may be several hundred or thousands of pages long, depending on the size of the facility's patient population. The patient list report will display below the appropriate RPMS UDS table for the selected patient list.

```
Select an Output Option: P// P

DEVICE: HOME//
```

Figure 6-7: Running a Patient List, step 14a

- b. For **Delimited** report output, select an output option (Figure 6-8):
 - SCREEN–Delimited output will display on screen for capture
 - FILE–Delimited output will be written to an output file

Note: The output option defaults to **SCREEN**; delimited output will display on screen for capture option.

 For Screen output option, type the name of the output device as the Device prompt.

```
Select an Output Option: P// D Create Delimited output file (for use in Excel)
```

```
You have selected to create a delimited output file. You can have this output file created as a text file in the pub directory, OR you can have the delimited output display on your screen so that you can do a file capture. Keep in mind that if you choose to do a screen capture you CANNOT Queue your report to run in the background!!

Select one of the following:

S SCREEN - delimited output will display on screen for capture F FILE - delimited output will be written to an output file

Select output type: S// SCREEN - delimited output will display on screen for capture

DEVICE: HOME//
```

Figure 6-8: Running a Patient List, Step 14b, Screen output option

For File output option, type a filename (no more than 40 characters), press
 Enter, and type Y or N at the queue prompt (Figure 6-9).

Note: The queuing prompt defaults to the Yes (Y) option.

```
Select output type: S// FILE - delimited output will be written to an output file
Enter a filename for the delimited output (no more than 40 characters): [File_Name]

When the report is finished your delimited output will be found in the X:\EXPORT directory.
Won't you queue this ? Y//
```

Figure 6-9: Running a Patient List, Step 14b, File output option

Note: It is recommended to select the file output option for the delimited patient lists report, as they may be several hundred or thousands of pages long, depending on the size of the facility's patient population. The delimited patient list report will not contain the RPMS UDS table for the selected patient list.

6.3 Create Search Template of Patients on Table 3A

This option will be used to create a search template of patients the RPMS UDS has identified as meeting the BPHC definition of a patient and who are included in **Table 3A**. This search template may be used in other RPMS applications such as **QMan** and **PGen** in order to assist the user with completing other tables required by BPHC for annual reporting and that are not currently included in the RPMS UDS application.

1. From the RPMS UDS 2024 main menu, type MU (Manager Utilities).

2. From the **Manager Utilities** menu, type **STP** at the **Select Manager Utilities Option** prompt (Figure 6-10).

Figure 6-10: Manager Utilities menu

The information screen (Figure 6-11) displays.

```
DEMO INDIAN HOSPITAL
                                    UDS 2024
UDS searches your database to find all visits and related patients during
the time period selected. Based on the UDS definition, to be considered a
patient the patient must have had at least one visit meeting the following
   -must be to a location specified in your visit location setup
   -must be to Service Category Ambulatory (A), Hospitalization (H), Day
   Surgery (S), Observation (O), Telemedicine (M), Nursing home visit (R),
   or In-Hospital (I) visit
   -must NOT have an excluded clinic code (see User Manual for a list)
   -must have a primary provider and a coded purpose of visit
   -the patient must NOT have a gender of 'Unknown'
PRESS ENTER: <Enter>
TABLE 3A: PATIENTS BY AGE & SEX ASSIGNED AT BIRTH W/ SEARCH TEMPLATE
CREATION
This option will create a search template of all patients who meet
the definition of a patient above and who are included in UDS Table 3A.
You may use this search template in other applications (QMAN, PGEN)
to assist you in completing UDS tables not produced by the IHS/RPMS UDS
application.
Patients must have at least one visit during the selected time period,
as defined above. Age is calculated as of December 31st of the year you
select.
This option will also produce UDS Table 3A, an itemization of users
(patients) by age and sex assigned at birth.
Enter your site:
```

Figure 6-11: Creating a Search Template

- 3. Type your **site name** at the **Enter your site** prompt (Figure 6-12). The system will check if all taxonomies are present and will display a message.
 - If all taxonomies are present, press **Enter** to continue.
 - If all taxonomies are not present and you want to cancel the report, type a caret (^) and then follow the steps in Section 3.2.1 to edit the taxonomies.
- 4. Type the calendar year at the Enter Calendar Year prompt.
- 5. Type the **number** corresponding to the time period (quarter or full year) for the report.
- 6. Select the **Patient Classification** to be used for the report.
- 7. Enter the **name** of an existing search **template** (Figure 6-12) that will be overwritten or the name of a new search template that will be created.
- 8. Type the **name** of the output device for the report.

```
Enter your site: DEMO INDIAN HOSPITAL
Checking for Taxonomies to support the 2024 UDS Report...
All taxonomies are present.
End of taxonomy check. PRESS ENTER: <Enter>
Enter the Calendar Year. Use a 4 digit year, e.g. 2024
Enter Calendar Year: 2024 <Enter> (2024)
     Select one of the following:
                    1st Quarter (January 1-March 31)
                    2nd Quarter (April 1-June 30)
                    3rd Quarter (July 1-September 30)
          3
                   4th Quarter (October 1-December 31)
                   Full Calendar Year (January 1-December 31)
Choose the time period to report on: F// ull Calendar Year (January 1 -
December 31)
Your report will be run for the time period: Jan 01, 2024 to Dec 31, 2024
     Select one of the following:
                    Indian/Alaskan Native (Classification 01)
                   Not Indian Alaskan/Native (Not Classification 01)
                   All (both Indian/Alaskan Natives and Non 01)
Select Beneficiary Population to include in this report: 1// 3 All (both
Indian/Alaskan Natives and Non 01)
* You may enter an existing Template Name or Save results in a New Template
Patient Search Template: MYSEARCHTEMPLATE
 Are you adding 'MYSEARCHTEMPLATE' as a new SORT TEMPLATE? No// Y (Yes)
```

An unduplicated PATIENT list resulting from this report will be stored in the ${\tt MYSEARCHTEMPLATE}$ Search Template.

DEVICE: HOME//

Figure 6-12: Creating a Search Template, Steps 4-9

Appendix A Quick Reference Guide

Follow these steps to implement the **RPMS UDS Reporting System**. The section numbers listed in parentheses refer to appropriate sections in the *RPMS UDS User Manual*:

- 1. Load **software** on your RPMS server.
- 2. To open the software on the computer, type **UDS** at the **RPMS** main menu prompt.
- 3. Review the **BPHC definitions** of **visit** and determine which RPMS location codes should be included in your UDS reporting. Most locations probably should be included; examples of locations not to include are Ambulance and Other (see Sections 4.1.2 and 3.1.1).
- 4. Consult with laboratory staff to identify lab tests that need to be included in the HIV Test, the Pap Smear, the DM Audit HGB A1C Tax, the Hepatitis B test, the Hepatitis C test taxonomies, and the FOB test (Section 3.2).
- 5. Set your site parameters: Enter site name, UDS identification number, if known, and associated location codes (MU/SET menu options) (Section 3.1).

Note: Use the **S Add All SU locations** option to add all locations associated with the site, and then delete those few that you do not need.

- 6. Set up lab taxonomies for HIV Test, Pap Smear, DM Audit HGB A1C Tax, Hepatitis B test, Hepatitis C test, and FOB test (MU/TAX menu options) (Section 3.2.1).
- 7. Run the **Staff List** (Table 5) first (**REP/ST** menu option). Review the list of providers and ensure that all staff is coded correctly (Section 6.2).
- 8. Update the **Provider** file in RPMS if necessary. Rerun the **Staff List** (Table 5) report again to ensure correct coding.
- 9. Run the nine **Reports** (**REP** menu option) (Section 5.0).
- 10. Review the **results** to identify any RPMS data issues. If you think the summary reports are substantially inaccurate (e.g., total patients or visits are too low or too high), run and review associated patient lists (MU/LST/ menu options) to verify that the correct site is selected, and that all appropriate locations have been identified in the **Site Parameters** file (MU/SET menu options).

Note: Depending on the size of your RPMS database, patient lists may take two to four hours to run and may print out hundreds or thousands of pages. It is recommended to print the reports to an electronic file or use the file option for delimited patient lists to run the report overnight (Section 6.0).

- 11. Update **RPMS** as needed.
- 12. Ensure that **data entry** has completed entering all **visit data** through December 31, prior to running final reports.
- 13. For final reports, run the **reports** only (not the patient lists) (**REP** menu option) (Section 5.0).
- 14. To complete Column A on Table 5, run the Staff List report from the MU/LST/LST1/ menu and manually calculate your FTEs by BPHC-defined provider categories (Section 6.2).
- 15. Manually enter your summary data from the **RPMS UDS** reports into your **BPHC UDS** software.
- 16. To complete **Section A** and **B** of **Table 6B**, run the **PRGA** report from the **MU/LST/LST2/A-D/** menu and manually calculate your prenatal care patients (Section 6.2).
- 17. To complete Section A of Table 7, run the **PRGR** report from the **MU/LST/LST3/PRG/** menu and manually calculate your deliveries and birth weight patients by race and Hispanic/Latino identity (Section 6.2).

Appendix B BPHC Service Category Definitions for Table 5

B.1 Personnel by Major Service Category

Staff is distributed into categories that reflect the types of services they provide. Major service categories include medical care services, dental services, mental health services, substance use disorder services, other professional health services, vision services, pharmacy services, enabling services, other program related services staff, and administration and facility. Whenever possible, the contents of major service categories have been defined to be consistent with definitions used by Medicare.³⁸

The following summarizes the personnel categories; a detailed list is in Appendix B.

• Medical Care Services (Lines 1–15):

- Physicians: M.D.s and D.O.s, except psychiatrists, pathologists, and radiologists. Naturopaths, acupuncturists, community health aides/practitioners, and chiropractors are *not* reported here.
- Nurse Practitioners.
- Physician Assistants.
- Certified Nurse Midwives.
- Nurses: Registered nurses, licensed practical and vocational nurses, home health and visiting nurses, clinical nurse specialists, and public health nurses.
- Laboratory Personnel: Pathologists, medical technologists, laboratory technicians and assistants, phlebotomists.
- X-ray Personnel: Radiologists, X-ray technologists, and X-ray technicians.
- Other Medical Personnel: Medical assistants, nurse's aides, and all other
 personnel providing services in conjunction with services provided by a
 physician, nurse practitioner, physician assistant, certified nurse midwife, or
 nurse. Staff who support the quality assurance/Electronic Health Records
 (EHR) program, medical records, and patient support staff are *not* reported
 here.

Note: Quality Assurance Personnel–Individuals in any or all of the above positions may be involved in Quality Assurance and EHR activities. They will be classified on the line that describes their main responsibility.

³⁸BPHC Uniform Data System Manual, 2024 Revision, p. 53.

• Dental Services (Lines 16–19):

- Dentists: General practitioners, oral surgeons, periodontists, and endodontists.
 Dental health technicians are *not* reported here.
- Dental Hygienists.
- Dental Therapists.
- Denturist.
- Other Dental Personnel: Dental assistants, aides, and technicians.

• Mental Health Services (Lines 20a, a1, a2, b, c and 20):

Note: Behavioral health services include both mental health and substance use disorder services. Centers using the **Behavioral Health** designation need to divide their staff between Lines 20 and 21 as appropriate.

- Psychiatrists (Line 20a).
- Licensed Clinical Psychologists (Line 20a1).
- Licensed Clinical Social Workers (line 20a2).
- Other Licensed Mental Health Providers (Line 20b): Psychiatric social workers, psychiatric nurse practitioners, family therapists, and other licensed Master's Degree prepared clinicians.
- Other Mental Health Staff (Line 20c): Unlicensed individuals, including certified individuals, who provide counseling, treatment, or support to mental health providers.

• Substance Use Disorder Services (Line 21):

 Substance use disorder specialists, psychiatric nurses, psychiatric social workers, mental health nurses, clinical psychologists, clinical social workers, family therapists, and other individuals providing counseling and/or treatment services related to substance use disorders.

Note: Behavioral health services include both mental health and substance use disorder services. Centers using the **Behavioral Health** designation need to divide their staff between **Lines 20** and **21** as appropriate.

• All Other Professional Health Services (Line 22):

 Occupational and physical therapists, dieticians, nutritionists, podiatrists, naturopaths, chiropractors, acupuncturists, and other staff professionals providing health services.

Note: WIC nutritionists and others working in WIC programs are reported on Line 29a, Other Programs and Services Staff.

• Vision Services (Line 22a–22d):

- Ophthalmologist (Line 22a).
- Optometrist (Line 22b): Optometrists (O.D.), non-physicians who largely perform vision correction exams and prescribe glasses for patients.
- Other Vision Care Staff (Line 22c): Contract Optometrist,
 Ophthalmologist/Optometric assistants, aides, technicians, and optometry students providing vision services.

• Pharmacy Personnel (Line 23a-23d):

- Pharmacists (Line 23a)
- Clinical Pharmacists (Line 23b)
- Pharmacist Technicians (Line 23c)
- Other Pharmacy Personnel (Line 23d)

Note: Time (and cost) of individuals spending all or part of their time in assisting patients to apply for free drugs from pharmaceutical companies are to be classified as **Eligibility Assistance Workers** on Line 27a.

• Enabling Services (Lines 24–29):

- Case Managers (Line 24): Staff who assist patients in the management of their health and social needs, including assessment of patient medical and/or social service needs, and maintenance of referral, tracking, and follow-up systems. Case managers may, at times, provide health education and/or eligibility assistance during the course of their case management functions. Staff includes individuals who are trained as, and specifically called, Case Managers, as well as individuals called Care Coordinators, Referral Coordinators, and other local titles. Nurses, social workers, and other professional staff who are specifically allocated to this task during assigned hours, may be included here, but not when these services are an integral part of their other function.
- Patient and Community Education Specialists (Line 25): Health educators, with or without specific degrees in this area; family planning specialists, HIV specialists, and others who provide information about health conditions and guidance about appropriate use of health services that are not otherwise classified under outreach.
- Outreach Workers (Line 26): Individuals conducting case finding, education, or other services to identify potential patients or clients, and/or facilitate access or referral of potential health center patients to available health center services.

- Transportation Workers (Line 27): Individuals who provide transportation for patients (van drivers) or arrange for transportation, including persons who provide for long distance transportation to major cities in some extremely remote clinic locations; no visits are recorded for these workers.
- Eligibility Assistance Workers (Line 27a): All staff providing assistance in securing access to available health, social service, pharmacy and other assistance programs, including Medicaid, Women, Infants, and Children (WIC), Supplemental Security Income (SSI), food stamps, Temporary Assistance for Needy Families (TANF), and related assistance programs.
- Interpretation Staff (Line 27b): Staff whose full time or dedicated time is devoted to translation and/or interpretation services. Do not include that portion of the time of a nurse, medical assistant or other support staff who provides interpretation or translation during the course of their other activities.
- Community Health Workers (Line 27c): Lay members of communities who work in association with the local health care system in both urban and rural environments and usually share ethnicity, language, socioeconomic status, and life experiences with the community members they serve; no visits are recorded for these workers. Staff may be called community health workers, community health advisors, lay health advocates, promotors, community health representatives, peer health promoters, or peer health educators.
- Personnel Performing Other Enabling Service Activities (Line 28): All other staff performing services as enabling services, not described here. There is a Specify field that must be used to describe what these staff are doing.

• Other Programs and Related Services Staff (Line 29a):

Some health centers, especially umbrella agencies, operate programs that, while within their scope of service, are not directly a part of the listed medical, dental, behavioral or other health services. These include WIC programs, job training programs, head start or early head start programs, shelters, housing programs, child care, frail elderly support programs, Adult Day Health Care programs, fitness or exercise programs, public/retail pharmacies, etc. The staff for these programs are reported under Other Programs and Related Services. There is a Specify field that must be used to describe what these staff are doing.

• Quality Improvement Staff (Line 29b):

Although quality improvement (QI) is a part of virtually all clinical and administrative roles, some individuals have specific responsibility for the design and oversight of quality improvement systems. All or a substantial portion of their time is dedicated to these activities. They may have clinical, IT, or research backgrounds, and may include QI nurses, data specialists, statisticians, and health information technologies (HIT), including electronic health records (EHR) and electronic medical records (EMR), designers; no visits are recorded for these workers.

• Non-Clinical Support Services (Lines 30a-32):

- Management and Support Staff (Line 30a): Management team including Chief Executive Officer, Chief Financial Officer, Chief Information Officer, and Chief Medical Officer; other non-clinical staff and office support (secretaries, administrative assistants, file clerks, etc.) for health center operations within the scope of the program. Report only that portion of the management team's full-time equivalent corresponding to the management function.
- Fiscal and Billing Staff (Line 30b): Staff performing accounting and billing functions in support of health center operations for services performed within the scope of the grant, excluding the Chief Financial Officer.
- IT Staff (Line 30c): Technical information technology and information systems staff supporting the maintenance and operation of the computing systems that support clinical and administrative functions performed within the scope of the grant. Staff managing an EHR/EMR system are reported on Line 30c, but design of medical forms, data entry and analysis of EHR data, as well as helpdesk, training and technical assistance functions are included as part of the other medical personnel functions reported on Line 12.
- Facility (Line 31): Staff with facility support and maintenance responsibilities, including custodians, housekeeping staff, security staff, and other maintenance staff.
- Patient Services Support Staff (Line 32): Intake staff, front desk staff, and medical/patient records; eligibility assistance workers are reported on Line 27a, not here.

Note: The Non-Clinical category for this report is more comprehensive than that used in some other program definitions and includes all personnel working in a BPHC supported program, whether or not that individual's salary was supported by the BPHC grant or other funds included in the scope of the project.

Appendix C RPMS Provider Codes Mapping to UDS Service Category for Table 5

Table C-1: RPMS Provider Codes Mapping to UDS Service Category for Table 5

Line	Personnel by Major Service Category	IHS Provider Code	Column B
1	Family Physicians	80 Family Practice	Υ
2	General Practitioners	00 MD 18 Contract Physician 44 Tribal Physician 45 Osteopathic Medicine 15 Other AND must have Location Name beginning with "CHS" (e.g. CHS Office)	Y
3	Internists	71 Internal Medicine	Υ
4	Obstetrician/ Gynecologists	72 OB/GYN 41 Contract OB/GYN	Y
5	Pediatricians	75 Pediatrician	Υ
7	Other Specialty Physicians	82 Anesthesiologist 70 Cardiologist 86 Dermatologist 68 Emergency Room Physician B2 Endocrinologist B1 Gastroenterologist A9 Hepatologist 64 Nephrologist 85 Neurologist B6 Neurosurgeon B4 Oncologist—Hematologist E5 Allergist/Immunologist E6 Reconstructive Surgeon 73 Orthopedist 74 Otolaryngologist B5 Pulmonologist B6 Pulmonologist B7 Pulmonologist B7 Rheumatologist B8 Rheumatologist B9 Rheumatologist B1 Rheumatologist B1 Rheumatologist B2 Rheumatologist B3 Rheumatologist B4 Urologist	Y
9a	Nurse Practitioners	21 Nurse Practitioner 16 Pediatric Nurse Practitioner	Y
9b	Physician Assistants	11 Physician Assistant	Υ
10	Certified Nurse Midwives	17 Nurse Midwife	Υ

Line	Personnel by Major Service Category	IHS Provider Code	Column B
11	Nurses	01 Clinic RN 32 Contract Public Health Nurse 05 Licensed Practical Nurse 13 Public Health Nurse 14 School Nurse	Y
12	Other Medical Personnel (providing services in conjunction with services provided by physician, nurse practitioner, PC, nurse, nurse midwife)	47 CRNA 38 EMT/Paramedic 03 Health Aide C3 Medical Assistant 20 Medical Student 22 Nurse Assistant 27 Student Nurse B8 Surgical Technician D9 Cardiovascular Technologist E1 Cardiovascular Technician E2 Echocardiographer E3 Emergency Room Technician	
13	Laboratory Personnel	A2 Medical Technologist 23 Laboratory Technician 83 Pathologist	
14	X-ray Personnel	76 Radiologist 59 X-ray Technician 87 Ultrasound Technician	
16	Dentists	52 Dentist	Υ
17	Dental Hygienists	46 Dental Hygienist	Υ
17a 18	Dental Therapists Other Dental Personnel	B7 Dental Health Aide Therapist 60 Dental Assistant 61 Dental Lab 54 Dental Assistant (prenatal) F2 Denturist	Y
20a	Psychiatrists	49 Contract Psychiatrist 81 Psychiatrist	Υ
20a1	Licensed Clinical Psychologists	50 Contract Psychologist 12 Psychologist	Y

Line	Personnel by Major Service Category	IHS Provider Code	Column B
20a2	Licensed Clinical Social Worker Note: For Table 5, Columns B and C, count only visits and associated patients for listed Provider Codes that have V POV F01*-F09*, F20*-F29*, F30*-F39*, F40*-F42*, F43*-F48*, F50*-F99* (exclude F55*, F84.2, F98*), O99.34*, R45.1, R45.2, R45.5, R45.6, R45.7, R45.81, R45.82, R48.0 (i.e. must have mental health diagnosis to be counted here; otherwise, count in Line 21 (if applicable) or else Line 24)	63 Contract Social Worker 62 Licensed Clinical Social Worker D5 Licensed Clinical Social Worker	Y
20b	Other Licensed Mental Health Providers Note: For 96 (Family Therapist) and A6 (In School Therapist) in Table 5, Columns B and C, count only visits and associated patients for the following Provider Codes that either have V POV F01*-F09*, F20*-F29*, F30*-F39*, F40*-F42*, F43*-F48*, F50*-F99* (exclude F55*, F84.2, F98*), O99.34*, R45.1, R45.2, R45.5, R45.6, R45.7, R45.81, R45.82, R48.0 or do not have V POV F10.*, F11.*-F19.*, G62.0, G62.1, O99.31*, O99.32*, O99.33* (i.e., include any visits/patients who are not included in Line 21 definition below; for any given visit, patient must either have a mental health diagnosis or no mental health or substance use disorder dx)	D1 Behavioral Health Nurse Practitioner D2 Behavior Analyst D4 Licensed Professional Counselor D6 APRN Psychiatric Nursing Specialty 96 Family Therapist A6 In School Therapist 95 Mental Health (Master only) 92 Psychotherapist	Y

Line	Personnel by Major Service Category	IHS Provider Code	Column B
20c	Other Mental Health Staff Note: For 06 (Medical Social Worker) in Table 5, Columns B and C, count only visits and associated patients for listed Provider Codes that have V POV F01*-F09*, F20*-F29*, F30*-F39*, F40*-F42*, F43*-F48*, F50*-F99* (exclude F55*, F84.2, F98*), O99.34*, R45.1, R45.2, R45.5, R45.6, R45.7, R45.81, R45.82, R48.0 (i.e. must have mental health diagnosis to be counted here; otherwise, count in Line 21 (if applicable) or else Line 24)	C5 Behavioral Health Student C9 Behavioral Health Aide/Practitioner A7 Domestic Violence Counselor 06 Medical Social Worker 94 Mental Health (BA/BS only) 19 Mental Health Technician	Y

Line	Personnel by Major Service Category	IHS Provider Code	Column B
21	Substance Use Disorder Services Note: Except for Provider Code 48 Alcoholism/Sub Abuse Counselor and D7 Tobacco Treatment Specialist, for Table 5, Columns B and C, count only visits and associated patients for listed Provider Codes that have F10.*, F11.*-F19.*, G62.0, G62.1, O99.31*, O99.32*, O99.33* AND do NOT have V POV F01*-F09*, F20*-F29*, F30*-F39*, F40*-F42*, F43*-F48*, F50*-F99* (exclude F55*, F84.2, F98*), O99.34*, R45.1, R45.2, R45.5, R45.6, R45.7, R45.81, R45.82, R48.0 (i.e., any visits/patients who are not included in Line 20a-20c definition above; if a patient has both mental health and substance use disorder diagnosis on the same visit, the patient should be counted in mental health lines above) Provider Codes 48 and D7 do not require a specific POV.	D7 Tobacco Treatment Specialist 48 Alcoholism/Sub Abuse Counselor 63 Contract Social Worker A7 Domestic Violence Counselor 96 Family Therapist A6 In School Therapist 62 Licensed Medical Social Worker 06 Medical Social Worker D5 Licensed Clinical Social Worker	Y

Line	Personnel by Major Service Category	IHS Provider Code	Column B
Line 22		A3 Naturopath Doctor A4 Naturopath Physician A5 Acupuncturist 28 Audiologist 89 Audiology Health Technician 43 Audiometric Technician 69 Chiropractor C8 Community Health Aide/Practitioner 24 Contract Optometrist 25 Contract Podiatrist 84 Pedorthist 99 Dietetic Technician 29 Dietitian 55 Disease Control Program 02 Environmental Health 36 Eye Care Specialist C7 Fitness Specialist E8 Health Promotion Disease Prevention Worker C6 Massage Therapist 97 Nutrition Technician 07 Nutritionist 90 Occupational Therapist 51 Papago Nutrition Program 10 Physical Therapist C2 Physical Therapy Technician	
		33 Podiatrist 26 Respiratory Therapist C4 Respiratory Therapy Technician 39 Speech Therapist 58 Speech Ther-Discontinue 42 Speech/Language Path	
		93 Traditional Medicine Practitioner 34 Tribal/Contract Nutritionist B9 Chaplain D3 Early Childhood Intervention Specialist E4 Physical Therapy Student	
22a 22b	Ophthalmologists Optometrists	79 Ophthalmologist 08 Optometrist	Y
	- Cp. Ciliotic Co	24 Contract Optometrist	

Line	Personnel by Major Service Category	IHS Provider Code	Column B
22c	Other Vision Care Staff	31 Optometric Assistant 36 Eye Care Specialist 65 Optometry Student D8 Ocularist	N/A
23a	Pharmacists	09 Pharmacist	N/A
23b	Clinical Pharmacists	67 Clinical Pharmacy Specialist 30 Pharmacy Practitioners	N/A
23c	Pharmacy Technicians	A8 Pharmacy Tech	N/A
23d	Other Pharmacy Personnel	C1 Pharmacy Student	N/A
24	Case Managers Note: For Table 5, Columns B and C, count only visits and associated patients for the following Provider Codes that do not have V POV V POV F01*- F29*, F30*-F39*, F40*-F42*, F43*-F48*, F50*-F99* (exclude F55*, F84.2, F98*), G62.0, G62.1, O99.31*-O99.34*, R45.1, R45.2, R45.5, R45.6, R45.7, R45.81, R45.82, R48.0 (i.e., any visits/patients who are not included in Lines 20-21 definition above): 63 Contract Social Worker 62 Licensed Medical Social Worker D5 Licensed Clinical Social Worker 06 Medical Social Worker	66 Case Managers 63 Contract Social Worker 62 Licensed Clinical Social Worker 06 Medical Social Worker D5 Licensed Clinical Social Worker	Y
25	Patient/Community Education Specialists	04 Health Educator 37 Family Planning Counselor	Y
26	Outreach workers	35 Outreach Workers	N/A
27	Transportation staff	40 Ambulance Driver	N/A
27a	Eligibility Assistance Workers	None	N/A
27b	Interpretation Staff	None	N/A
27c	Community Health Workers	53 Community Health Representative	N/A

Line	Personnel by Major Service Category	IHS Provider Code	Column B
28	Other Enabling Services	91 PHN Driver/Interpreter	N/A
29a	Other Programs and Services	None	N/A
29b	Quality Improvement Staff	None	N/A
30a	Management and Support Staff	57 Administrative	N/A
30b	Fiscal and Billing Staff	None	N/A
30c	IT Staff	None	N/A
31	Facility Staff	98 Food Service Supervisor	N/A
32	Patient Support Staff (e.g., medical records, intake)	88 Coding/Data Entry 56 Health Records E9 Medical Scribe	N/A
35	Unassigned	15 Other (if Location Name does not begin with "CHS") Any qualifying visit where the primary provider code is not included in the previous lines.	N/A

Appendix D RPMS Rules of Behavior

The Resource and Patient Management (RPMS) system is a United States Department of Health and Human Services (HHS), Indian Health Service (IHS) information system that is *FOR OFFICIAL USE ONLY*. The RPMS system is subject to monitoring; therefore, no expectation of privacy shall be assumed. Individuals found performing unauthorized activities are subject to disciplinary action including criminal prosecution.

All users (Contractors and IHS Employees) of RPMS will be provided a copy of the Rules of Behavior (ROB) and must acknowledge that they have received and read them prior to being granted access to a RPMS system, in accordance IHS policy.

- For a listing of general ROB for all users, see the most recent edition of *IHS General User Security Handbook* (SOP 06-11a).
- For a listing of system administrators/manager's rules, see the most recent edition of the *IHS Technical and Managerial Handbook* (SOP 06-11b).

Both documents are available at this IHS website: https://home.ihs.gov/security/index.cfm.

Note: Users must be logged on to the IHS D1 Intranet to access these documents.

The ROB listed in the following sections are specific to RPMS.

D.1 All RPMS Users

In addition to these rules, each application may include additional ROB that may be defined within the documentation of that application (e.g., Dental, Pharmacy).

D.1.1 Access

RPMS users shall:

- Only use data for which you have been granted authorization.
- Only give information to personnel who have access authority and have a need to know.
- Always verify a caller's identification and job purpose with your supervisor or the entity provided as employer before providing any type of information system access, sensitive information, or nonpublic agency information.
- Be aware that personal use of information resources is authorized on a limited basis within the provisions *Indian Health Manual* Part 8, *Information Resources Management*, Chapter 6, *Limited Personal Use of Information Technology Resources*.

RPMS users shall not:

- Retrieve information for someone who does not have authority to access the information.
- Access, research, or change any user account, file, directory, table, or record not required to perform their *official* duties.
- Store sensitive files on a PC hard drive, or portable devices or media, if access to the PC or files cannot be physically or technically limited.
- Exceed their authorized access limits in RPMS by changing information or searching databases beyond the responsibilities of their jobs or by divulging information to anyone not authorized to know that information.

D.1.2 Information Accessibility

RPMS shall restrict access to information based on the type and identity of the user. However, regardless of the type of user, access shall be restricted to the minimum level necessary to perform the job.

RPMS users shall:

- Access only those documents they created and those other documents to which
 they have a valid need-to-know and to which they have specifically granted
 access through an RPMS application based on their menus (job roles), keys, and
 FileMan access codes. Some users may be afforded additional privileges based on
 the functions they perform, such as system administrator or application
 administrator.
- Acquire a written preauthorization in accordance with IHS policies and procedures prior to interconnection to or transferring data from RPMS.

D.1.3 Accountability

RPMS users shall:

- Behave in an ethical, technically proficient, informed, and trustworthy manner.
- Log out of the system whenever they leave the vicinity of their personal computers (PCs).
- Be alert to threats and vulnerabilities in the security of the system.
- Report all security incidents to their local Information System Security Officer (ISSO).
- Differentiate tasks and functions to ensure that no one person has sole access to or control over important resources.
- Protect all sensitive data entrusted to them as part of their government employment.

 Abide by all Department and Agency policies and procedures and guidelines related to ethics, conduct, behavior, and information technology (IT) information processes.

D.1.4 Confidentiality

RPMS users shall:

- Be aware of the sensitivity of electronic and hard copy information and protect it accordingly.
- Store hard copy reports/storage media containing confidential information in a locked room or cabinet.
- Erase sensitive data on storage media prior to reusing or disposing of the media.
- Protect all RPMS terminals from public viewing at all times.
- Abide by all Health Insurance Portability and Accountability Act (HIPAA) regulations to ensure patient confidentiality.

RPMS users shall not:

- Allow confidential information to remain on the PC screen when someone who is not authorized to that data is in the vicinity.
- Store sensitive files on a portable device or media without encrypting.

D.1.5 Integrity

RPMS users shall:

- Protect their systems against viruses and similar malicious programs.
- Observe all software license agreements.
- Follow industry standard procedures for maintaining and managing RPMS hardware, operating system software, application software, and/or database software and database tables.
- Comply with all copyright regulations and license agreements associated with RPMS software.

RPMS users shall not:

- Violate federal copyright laws.
- Install or use unauthorized software within the system libraries or folders.
- Use freeware, shareware, or public domain software on/with the system without their manager's written permission and without scanning it for viruses first.

D.1.6 System Logon

RPMS users shall:

- Have a unique User Identification/Account name and password.
- Be granted access based on authenticating the account name and password entered.
- Be locked out of an account after five successive failed login attempts within a specified time period (e.g., one hour).

D.1.7 Passwords

RPMS users shall:

- Change passwords a minimum of every 90 days.
- Create passwords with a minimum of eight characters.
- If the system allows, use a combination of alpha-numeric characters for passwords, with at least one uppercase letter, one lower case letter, and one number. It is recommended, if possible, that a special character also be used in the password.
- Change vendor-supplied passwords immediately.
- Protect passwords by committing them to memory or store them in a safe place (do not store passwords in login scripts or batch files).
- Change passwords immediately if password has been seen, guessed, or otherwise compromised, and report the compromise or suspected compromise to their ISSO.
- Keep user identifications (IDs) and passwords confidential.

RPMS users shall not:

- Use common words found in any dictionary as a password.
- Use obvious readable passwords or passwords that incorporate personal data elements (e.g., user's name, date of birth, address, telephone number, or social security number; names of children or spouses; favorite band, sports team, or automobile; or other personal attributes).
- Share passwords/IDs with anyone or accept the use of another's password/ID, even if offered.
- Reuse passwords. A new password must contain no more than five characters per eight characters from the previous password.
- Post passwords.
- Keep a password list in an obvious place, such as under keyboards, in desk drawers, or in any other location where it might be disclosed.

• Give a password out over the phone.

D.1.8 Backups

RPMS users shall:

- Plan for contingencies such as physical disasters, loss of processing, and disclosure of information by preparing alternate work strategies and system recovery mechanisms.
- Make backups of systems and files on a regular, defined basis.
- If possible, store backups away from the system in a secure environment.

D.1.9 Reporting

RPMS users shall:

- Contact and inform their ISSO that they have identified an IT security incident and begin the reporting process by providing an IT Incident Reporting Form regarding this incident.
- Report security incidents as detailed in the *IHS Incident Handling Guide* (SOP 05-03).

RPMS users shall not:

Assume that someone else has already reported an incident. The risk of an
incident going unreported far outweighs the possibility that an incident gets
reported more than once.

D.1.10 Session Timeouts

RPMS system implements system-based timeouts that back users out of a prompt after no more than five minutes of inactivity.

RPMS users shall:

• Utilize a screen saver with password protection set to suspend operations at no greater than 10 minutes of inactivity. This will prevent inappropriate access and viewing of any material displayed on the screen after some period of inactivity.

D.1.11 Hardware

RPMS users shall:

- Avoid placing system equipment near obvious environmental hazards (e.g., water pipes).
- Keep an inventory of all system equipment.

• Keep records of maintenance/repairs performed on system equipment.

RPMS users shall not:

• Eat or drink near system equipment.

D.1.12 Awareness

RPMS users shall:

- Participate in organization-wide security training as required.
- Read and adhere to security information pertaining to system hardware and software.
- Take the annual information security awareness.
- Read all applicable RPMS manuals for the applications used in their jobs.

D.1.13 Remote Access

Each subscriber organization establishes its own policies for determining which employees may work at home or in other remote workplace locations. Any remote work arrangement should include policies that:

- Are in writing.
- Provide authentication of the remote user through the use of ID and password or other acceptable technical means.
- Outline the work requirements and the security safeguards and procedures the employee is expected to follow.
- Ensure adequate storage of files, removal, and nonrecovery of temporary files created in processing sensitive data, virus protection, and intrusion detection, and provide physical security for government equipment and sensitive data.
- Establish mechanisms to back up data created and/or stored at alternate work locations.

Remote RPMS users shall:

• Remotely access RPMS through a virtual private network (VPN) whenever possible. Use of direct dial in access must be justified and approved in writing and its use secured in accordance with industry best practices or government procedures.

Remote RPMS users shall not:

• Disable any encryption established for network, internet, and Web browser communications.

D.2 RPMS Developers

RPMS developers shall:

- Always be mindful of protecting the confidentiality, availability, and integrity of RPMS when writing or revising code.
- Always follow the IHS RPMS Programming Standards and Conventions (SAC) when developing for RPMS.
- Only access information or code within the namespaces for which they have been assigned as part of their duties.
- Remember that all RPMS code is the property of the U.S. Government, not the developer.
- Not access live production systems without obtaining appropriate written access, and shall only retain that access for the shortest period possible to accomplish the task that requires the access.
- Observe separation of duties policies and procedures to the fullest extent possible.
- Document or comment all changes to any RPMS software at the time the change or update is made. Documentation shall include the programmer's initials, date of change, and reason for the change.
- Use checksums or other integrity mechanism when releasing their certified applications to assure the integrity of the routines within their RPMS applications.
- Follow industry best standards for systems they are assigned to develop or maintain, and abide by all Department and Agency policies and procedures.
- Document and implement security processes whenever available.

RPMS developers shall not:

- Write any code that adversely impacts RPMS, such as backdoor access, "Easter eggs," time bombs, or any other malicious code or make inappropriate comments within the code, manuals, or help frames.
- Grant any user or system administrator access to RPMS unless proper documentation is provided.
- Release any sensitive agency or patient information.

D.3 Privileged Users

Personnel who have significant access to processes and data in RPMS, such as, system security administrators, systems administrators, and database administrators, have added responsibilities to ensure the secure operation of RPMS.

Privileged RPMS users shall:

- Verify that any user requesting access to any RPMS system has completed the appropriate access request forms.
- Ensure that government personnel and contractor personnel understand and comply with license requirements. End users, supervisors, and functional managers are ultimately responsible for this compliance.
- Advise the system owner on matters concerning information technology security.
- Assist the system owner in developing security plans, risk assessments, and supporting documentation for the certification and accreditation process.
- Ensure that any changes to RPMS that affect contingency and disaster recovery
 plans are conveyed to the person responsible for maintaining continuity of
 operations plans.
- Ensure that adequate physical and administrative safeguards are operational within their areas of responsibility and that access to information and data is restricted to authorized personnel on a need-to-know basis.
- Verify that users have received appropriate security training before allowing access to RPMS.
- Implement applicable security access procedures and mechanisms, incorporate appropriate levels of system auditing, and review audit logs.
- Document and investigate known or suspected security incidents or violations and report them to the ISSO, Chief Information Security Officer (CISO), and systems owner.
- Protect the supervisor, superuser, or system administrator passwords.
- Avoid instances where the same individual has responsibility for several functions (i.e., transaction entry and transaction approval).
- Watch for unscheduled, unusual, and unauthorized programs.
- Help train system users on the appropriate use and security of the system.
- Establish protective controls to ensure the accountability, integrity, confidentiality, and availability of the system.
- Replace passwords when a compromise is suspected. Delete user accounts as quickly as possible from the time that the user is no longer authorized system. Passwords forgotten by their owner should be replaced, not reissued.
- Terminate user accounts when a user transfers or has been terminated. If the user has authority to grant authorizations to others, review these other authorizations. Retrieve any devices used to gain access to the system or equipment. Cancel logon IDs and passwords and delete or reassign related active and backup files.

- Use a suspend program to prevent an unauthorized user from logging on with the current user's ID if the system is left on and unattended.
- Verify the identity of the user when resetting passwords. This can be done either in person or having the user answer a question that can be compared to one in the administrator's database.
- Shall follow industry best standards for systems they are assigned to, and abide by all Department and Agency policies and procedures.

Privileged RPMS users shall not:

- Access any files, records, systems, etc., that are not explicitly needed to perform their duties.
- Grant any user or system administrator access to RPMS unless proper documentation is provided.
- Release any sensitive agency or patient information.

Glossary

ASUFAC Number

Area Service Unit Facility; unique identifier for each facility within IHS. is comprised of a six-digit number where the first two digits identify the Area, the next two digits identify the Service Unit, and the last two digits identify the Facility.

CPT Codes

One of several code sets used by the healthcare industry to standardize data, allowing for comparison and analysis. Current Procedural Terminology was developed and is updated annually by the American Medical Association and is widely used in producing bills for services rendered to patients. CPTs include codes for diagnostic and therapeutic procedures and specify information that differentiates the codes based on cost. CPT codes are the most widely accepted nomenclature in the United States for reporting physician procedures and services for federal and private insurance third-party reimbursement. UDS searches for CPT and other codes as specified in the logic definition to determine if a patient meets a denominator or numerator definition.

CRS

CRS is a component of the RPMS software suite. CRS provides sites with the ability to report on GPRA and developmental clinical performance measures from local RPMS databases.

CY

The abbreviation for calendar year, January through December.

Device

A device that either displays or prints information.

Enter Key

This term is used interchangeably with the Return key. Press Enter to show the end of an entry such as a number or a word. Press Enter each time you respond to a computer prompt. If you want to return to the previous screen, simply press Enter without entering a response. This will take you back to the previous menu screen. Enter on some keyboards is shown as the Return Key. Whenever you see [ENT] or Enter, press the Enter or Return Key.

File

A set of related records or entries treated as a single unit.

FileMan

The database management system for RPMS.

FY

Abbreviation for fiscal year. The fiscal year for the federal government is October 1 through September 30.

Health Record Number

Each facility assigns a unique number within that facility to each patient. Each Health Record Number with its facility ASUFAC identification make a unique identifier within all of IHS.

ICD Codes

One of several code sets used by the healthcare industry to standardize data. The International Classification of Disease is an international diagnostic coding scheme. In addition to diseases, ICD also includes several families of terms for medical-specialty diagnoses, health status, disablements, procedure and reasons for contact with healthcare providers. IHS currently uses ICD-9 for coding. UDS searches for ICD and other codes as specified in the logic definition to determine if a patient meets a denominator or numerator definition.

IHS Direct, Tribal, and Urban

In general, all components of the Indian health care system.

Logic

The detailed definition, including specific RPMS fields and codes, of how the software defines for the UDS a patient and a patient's visits and denominators and numerators.

LOINC

Logical Observations, Identifiers, Names, and Codes. A standard coding system originally initiated for Laboratory values, the system is being extended to include non-laboratory observations (vital signs, electrocardiograms, etc.). Standard code sets are used to mitigate variations in local terminologies for lab and other healthcare procedures, e.g., Glucose or Glucose Test. IHS began integrating LOINC values into RPMS in several pilot sites in 2002.

Mandatory

Required. A mandatory field is a field that must be completed before the system will allow you to continue.

Menu

A list of choices for computing activity. A menu is a type of option designed to identify a series of items (other options) for presentation to the user for selection. When displayed, menu-type options are preceded by the word "Select" and followed by the word "option" as in Select Menu Management option: (the menu's select prompt).

Mnemonic

A short cut that designated to access a particular party, name, or facility.

Namespace

A unique set of alpha characters assigned by the Database Administrator, which uniquely identifies package components; for example, BUD is the namespace for the RPMS Unified Data System (UDS).

Option

As an item on a menu, an option provides an opportunity for users to select it, thereby invoking the associated computing activity. Options may also be scheduled to run in the background, non-interactively, by TaskMan.

Performance Measure

Performance measures are definitions of specific measurable objectives that can demonstrate progress toward the goals stated in the strategic and/or performance plans of an organization. An example of a performance measure is: Maintain at the previous year's level the proportion of eligible women who have had a pap smear documented within the past three years.

Queuing

Requesting that a job be processed at a later time rather than within the current session.

Receipt Dates

The date that the party received the information.

Receiving Party

The person or organization that is receiving the information.

Sequential

Arranged in a particular order.

Site Specific

Particular to a specific site.

STAT

Immediately.

Tagged

Marked with a specific identifier.

Taxonomy

Taxonomies are groupings of functionally related data elements, such as specific codes, code ranges, or terms, that are used by various RPMS applications to find data items in the PCC to determine if a patient meets a certain criteria. To ensure comparable data within the agency as well as to external organizations, as much UDS logic as possible is based on standard national codes, such as CPTs or ICD-10. For terminology that is not standardized across each facility, such as lab tests or medications, UDS uses taxonomies that can be populated by each individual facility with its own codes.

Acronym List

Acronym	Term Meaning
ADA	American Dental Association
AMI	Acute Myocardial Infarction
ASCVD	Atherosclerotic Cardiovascular Disease
ASUFAC	Area Service Unit Facility
ВМІ	Body Mass Index
BPHC	Bureau of Primary Health Care
CABG	Coronary Artery Bypass Graft
CAD	Coronary Artery Disease
CHIP	Children's Health Insurance Program
CMS	Center for Medicare and Medicaid Services
CPT	Current Procedural Terminology
CRS	Clinical Reporting System
CY	Calendar Year
DMS	Diabetes Management System
eCQM	Electronic Clinical Quality Measure
FTE	Full Time Equivalent
HHS	Health and Human Services
HIV	Human Immunodeficiency Virus
HRSA	Health Resources and Services Administration
I/T/U	IHS direct, Tribal, and Urban
ICD	International Classification of Diseases
IHS	Indian Health Service
IVD	Ischemic Vascular Disease
LDL	Low-Density Lipoprotein
LOINC	Logical Observations, Identifiers, Names, and Codes
MI	Myocardial Infarction
OMB	Office of Management and Budget
PCC	Patient Care Component
POV	Purpose of Visit
PCI	Percutaneous Coronary Interventions
ROB	Rules of Behavior
RPMS	Resource and Patient Management System
SNOMED	Systemized Nomenclature of Medicine
UDS	Uniform Data System

Contact Information

If you have any questions or comments regarding this distribution, please contact the IHS IT Service Desk.

Phone: (888) 830-7280 (toll free)

Web: https://www.ihs.gov/itsupport/

Email: itsupport@ihs.gov