Indian Health Service

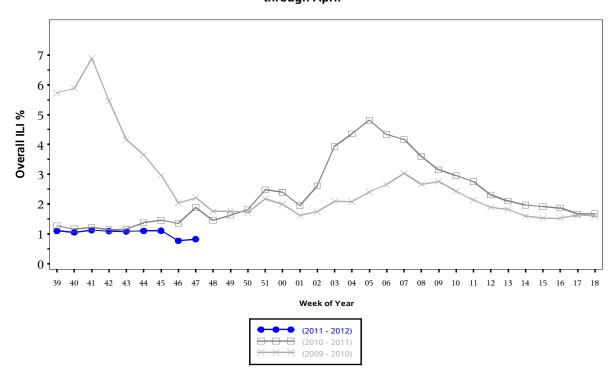


Division of Epidemiology and Disease Prevention

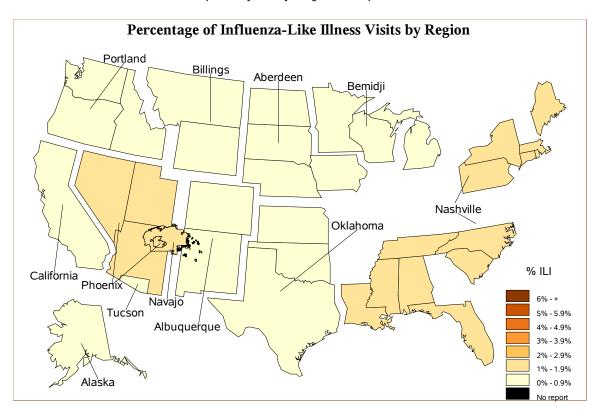
Influenza Surveillance Report

IHS Influenza Awareness System (IIAS) #8 (Week 47: 11/20/2011 – 11/26/2011)

Percentage of Visits for Influenza-like Illness (ILI) per week Overall ILI % (ILI visits per week / Total visits per week) (ILI) in IHS, October through April



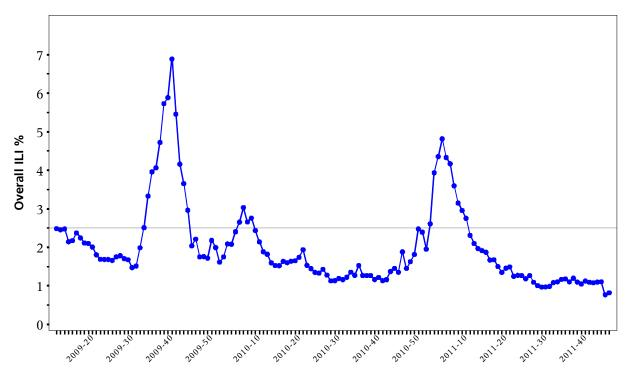
All data are preliminary and may change as more reports are received.



% Visits for ILI Compared to Previous Week

IHS Area	% in week 46	% in week 47
NATIONAL	0.8	0.8
Aberdeen	0.5	0.9
Alaska	0.5	0.0
Albuquerque	1.1	0.8
Bemidji	1.2	0.7
Billings	0.9	0.7
California	0.7	0.8
Nashville	0.6	1.0
Navajo	1.1	1.3
Oklahoma	0.5	0.4
Phoenix	1.0	1.0
Portland	0.6	0.6
Tucson	0.2	0.1

Percentage of Visits for Influenza-like Illness (ILI) per week Overall ILI % (ILI visits per week / Total visits per week) (ILI) in IHS, 03/23/2009 through 11/26/2011

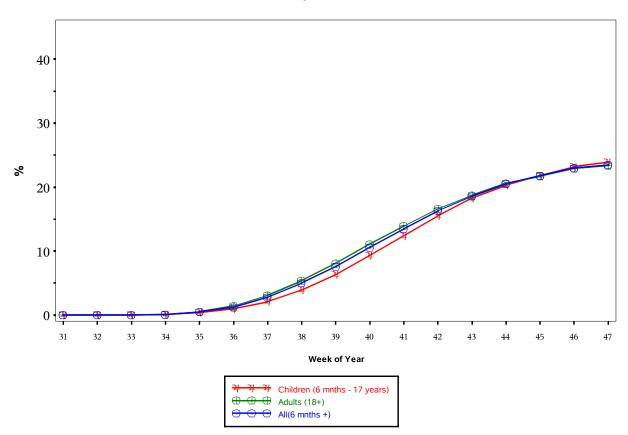


Year - Week

IHS Influenza Vaccination Surveillance

• As of 11/26/2011, sites reporting to the IIAS have administered 281,386 doses (1st and 2nd) of seasonal influenza vaccine to Active Clinical* patients.

Influenza Vaccine Coverage, IHS Influenza Awareness System Weeks 31 (07/31/2011) through 47 (11/26/2011), 2011 - 2012



(Active Clinical Population covered by the IIAS)

Influenza Vaccination Coverage by Age Group

Age Group	Active Clinical Population	1 dose Seasonal Flu Vaccine	% Seasonal flu (1 dose)	2 dose Seasonal Flu Vaccine	% Seasonal flu (2 dose)
6-23 months	27,010	10,533	37.9	1,835	6.7
2-4 years	72,688	16,769	22.2	1,340	1.8
5-17 years	239,585	56,791	22.8		
18-49 years	514,170	98,852	18.5		
50-64 years	184,725	57,888	30.3		
65+ years	100,884	37,378	35.6		
Children (6 mnths - 17 years)	339,283	84,093	23.9		
Adults (18+)	799,779	194,118	23.4		
All(6 mnths +)	1,139,062	278,211	23.5		

Influenza Vaccination Coverage by Risk Group

Risk Group	Active Clinical Population	1 dose Seasonal Flu Vaccine	% Seasonal flu (1 dose)
Asthma	133,276	17,666	12.9
Diabetes	152,419	36,505	23.2
Pregnant	7,993	2,424	29.1

^{*} Active Clinical population is defined as patients who have had at least 2 visits in the last 3 years

Summary

• This report includes data from the following # of RPMS databases:

IHS Area	# of RPMS Databases Reporting
Aberdeen	16
Alaska	5
Albuquerque	7
Bemidji	3
Billings	8
California	23
Nashville	13
Navajo	6
Oklahoma	19
Phoenix	17
Portland	22
Tucson	1
All Areas	140

- Nationwide, ILI visits appear to be stable and below the threshold, a trend seen in most IHS Areas and nationally.
- Influenza vaccination is underway and coverage levels are increasing